



LOCATION

- Nestled on 125 acres and only 1 mile from the hip town of Asheville, this resort makes a convenient home base for business travel, exploring the area or holding a meeting or convention. The property's rolling hills and breathtaking views provide a relaxing stay and productive meetings for groups of 10–1,800 people.

ACCOMMODATIONS

- 274 spacious guest rooms including
 - 188 Standard Doubles
 - 65 Standard Kings
 - 17 King Executives
 - 4 Hospitality Parlors
- Private balcony or patio
- Complimentary high-speed wireless internet
- Crowne Plaza Sleep Advantage™ featuring comfortable new beds, guaranteed wake-up calls and sleep amenities
- Mini refrigerators

GUEST AMENITIES

- 2 outdoor swimming pools
- 20 new indoor-outdoor tennis courts
- 9 hole Golf Course
- State of the art Fitness Center
- Walking and jogging trails
- Complimentary Business Center
- Complimentary Parking
- Asheville Racquet Club Downtown – onsite opening in Fall, 2010
 - Indoor saltwater lap pool and spa
 - 8,500 square foot fitness room
 - Aerobics and Spinning room
 - Pro Shop
 - Childcare



CROWNE PLAZA®

TENNIS & GOLF RESORT
ASHEVILLE • NORTH CAROLINA
THE PLACE TO MEET.

www.ashevillecp.com

One Resort Drive, Asheville, NC 28806

Phone: 828-254-3211 Fax: 828-254-1603

Reservations only: 1-800-733-3211

DINING/ENTERTAINMENT

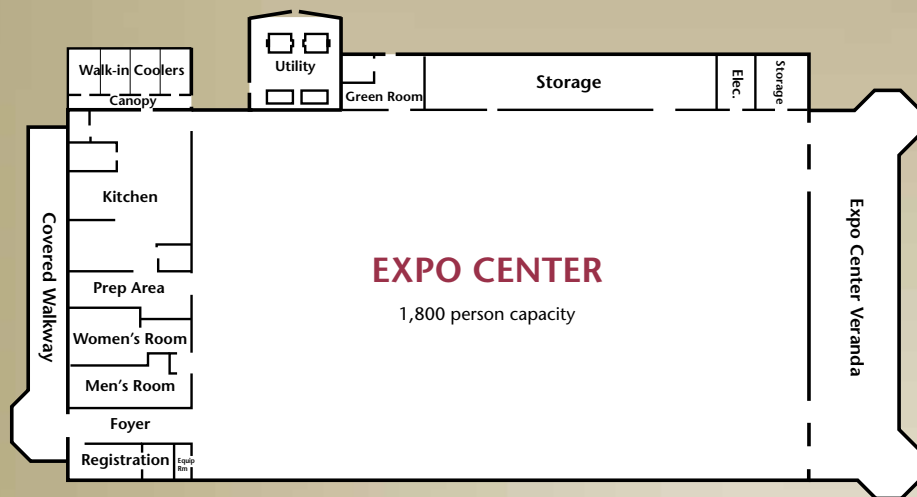
- Pro's Table Restaurant offers cozy fireside dining for breakfast, lunch and dinner
- Mulligan's Lounge offers light dining, pool table and televised sports

CONFERENCE FACILITIES

- 34,000 square feet of event space includes:
 - Expo Center: 16,600 sq. ft.
 - Crowne Ballroom: 7,000 sq. ft.
 - Overlook Ballroom: 3,100 sq. ft.
 - 5 Additional Breakout Rooms
 - Covered Outdoor Space: 4,600 sq. ft.
- 2 Hour Response Guarantee when you call with the initial inquiry during normal business hours
- Crowne Meeting Director and Daily Meetings Debrief
- Bonfire area for gatherings

AREA ATTRACTIONS

- Biltmore Estate
- North Carolina Arboretum
- Grove Arcade
- Blue Ridge Parkway
- Folk Art Center
- Whitewater Rafting
- Chimney Rock Park / Lake Lure
- Hiking, Biking Trails and Waterfalls

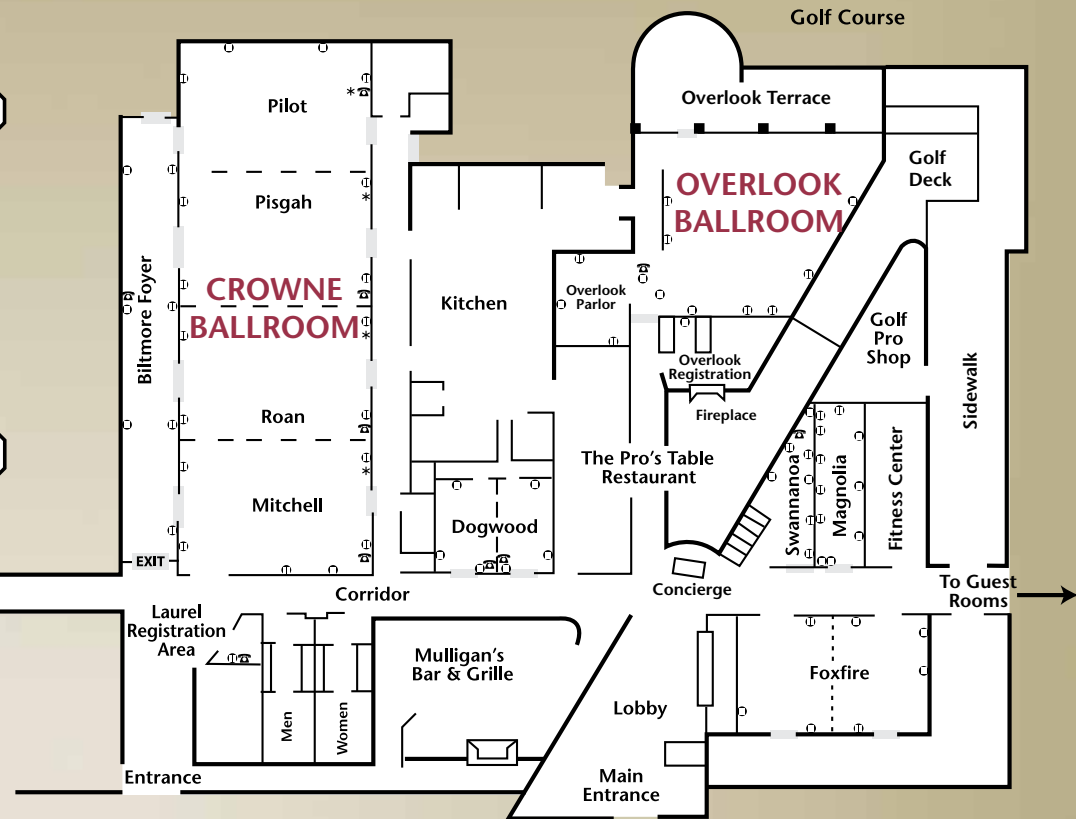
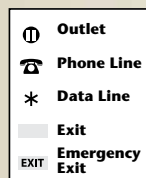


CROWNE PLAZA®

TENNIS & GOLF RESORT
ASHEVILLE • NORTH CAROLINA

One Resort Drive • Asheville, NC 28806 • 828-254-3211

To Guest Rooms



Meeting Room Capacities / Dimensions

Meeting Room	Reception	Theater	Classroom	Banquet	Conference	U-Shape	Hollow Square	Exhibits 6' tables	Exhibits 8' x 10'	Dimensions (ft.)	Square Footage	Ceiling (Ft.)
Crowne Ballroom	600	750	400	480	n/a	n/a	n/a	65	55	140 x 50	7000	11-14
Biltmore Foyer	n/a	n/a	n/a	n/a	n/a	n/a	n/a	n/a	n/a	13 x 113	1469	11
Mt. Mitchell	110	175	95	125	50	40	40	15	13	35 x 50	1750	11
Mt. Roan	110	175	95	125	50	40	40	15	13	35 x 50	1750	14
Mt. Pisgah	110	175	95	125	50	40	40	15	13	35 x 50	1750	14
Mt. Pilot	110	175	95	125	50	40	40	15	13	35 x 50	1750	11
Overlook Ballroom	200	300	125	200	30	36	40	24	25	54 x 64	3100	11
Overlook Terrace	100	50	n/a	50	n/a	n/a	n/a	n/a	n/a	22 x 64	1452	n/a
Dogwood	50	40	30	40	20	20	24	14	5	32 x 25	800	10
Foxfire	60	90	60	60	30	30	40	50	8	30 x 36	1080	10
Swannanoa Board Room	n/a	n/a	n/a	n/a	12	n/a	n/a	n/a	4	13 x 28	364	7' 6"
Magnolia	20	35	25	30	20	15	15	7	3	16 x 33	528	7' 6"
Overlook Board Room	20	25	20	20	12	12	n/a	5	2	20 x 20	400	9
Parlor 208	n/a	n/a	n/a	n/a	10	n/a	n/a	n/a	n/a	13 x 19	247	8
Parlor 210	n/a	n/a	n/a	n/a	10	n/a	n/a	n/a	n/a	13 x 19	247	8
Laurel Foyer	n/a	n/a	n/a	n/a	n/a	n/a	n/a	n/a	n/a	26 x 32	832	11
Expo Center/Entertainment Complex	1700	1600	900	1200	n/a	n/a	n/a	95	110	98 x 162	16,660	16
Green Room	15	n/a	n/a	n/a	n/a	n/a	n/a	n/a	n/a	15.5 x 22	250	8
Veranda	200	n/a	n/a	200	n/a	n/a	n/a	n/a	n/a	25 x 100	2500	12
Pool Cabana/Pool Area	250	120	n/a	100	n/a	n/a	n/a	n/a	n/a	30 x 50	1500	12