

League Settings

Triton

RB, RB, WR, WR, WR, TE, FLEX, FLEX, FLEX, K, DEF, BN, BN, BN, BN, BN, BN, BN, BN, BN, BN, BN, BN, BN, B

Rank	Team	Avg Wins	Avg Points
1	Toppi	12.19	3117.28
2	Marvins Room	10.59	2845.83
3	papichulojared	7.63	2558.58
4	WillxSutt0n	6.97	2461.87
5	PeterDrew	6.51	2412.77
6	HOCK TUA	6.43	2338.89
7	Tua Day	6.29	2378.46
8	Thats what shaheed said	5.43	2292.96
9	Show me them Tds	4.32	2166.31
10	Josh Downsyndrome	3.64	2157.64

Toppi Analysis

Statistic	Value
Average Wins	12.19
Average Points	3117.28

Top Performers

Player	Position	Avg Score
Josh Allen	QB	25.32
Anthony Richardson	QB	24.72
Trey Mcbride	TE	20.83
Gardner Minshew	QB	20.24
Jared Goff	QB	19.83

HOCK TUA Analysis

Statistic	Value
Average Wins	6.43
Average Points	2338.89

Top Performers

Player	Position	Avg Score
Jalen Hurts	QB	25.59
Christian Mccaffrey	RB	21.19
Deshaun Watson	QB	19.47
Tyreek Hill	WR	17.18
Kyren Williams	RB	15.96

PeterDrew Analysis

Statistic	Value
Average Wins	6.51

Average Points	2412.77
----------------	---------

Top Performers

Player	Position	Avg Score
Caleb Williams	QB	23.02
Dak Prescott	QB	22.36
Justin Herbert	QB	21.44
Puka Nacua	WR	16.15
Evan Engram	TE	16.10

papichulojared Analysis

Statistic	Value
Average Wins	7.63
Average Points	2558.58

Top Performers

Player	Position	Avg Score
Brock Purdy	QB	27.05
Joe Burrow	QB	21.89
Geno Smith	QB	18.71
Aaron Rodgers	QB	17.95
Tank Dell	WR	17.53

Thats what shaheed said Analysis

Statistic	Value
-----------	-------

Average Wins	5.43
Average Points	2292.96

Top Performers

Player	Position	Avg Score
Cj Stroud	QB	24.36
Bo Nix	QB	22.48
Daniel Jones	QB	21.04
Derek Carr	QB	19.66
Dalton Kincaid	TE	17.60

Tua Day Analysis

Statistic	Value
Average Wins	6.29
Average Points	2378.46

Top Performers

Player	Position	Avg Score
Tua Tagovailoa	QB	22.97
Kirk Cousins	QB	19.40
Kyle Pitts	TE	16.39
Chris Olave	WR	16.14
James Cook	RB	14.83

Marvins Room Analysis

Statistic	Value
Average Wins	10.59
Average Points	2845.83

Top Performers

Player	Position	Avg Score
Patrick Mahomes	QB	24.72
Sam Laporta	TE	20.94
Drake Maye	QB	20.66
Breece Hall	RB	19.53
Matthew Stafford	QB	18.31

Show me them Tds Analysis

Statistic	Value
Average Wins	4.32
Average Points	2166.31

Top Performers

Player	Position	Avg Score
Jayden Daniels	QB	21.47
Bryce Young	QB	19.42
Rashee Rice	WR	17.87
Derrick Henry	RB	14.61
San Francisco 49Ers	DEF	13.95

WillxSutt0n Analysis

Statistic	Value
Average Wins	6.97
Average Points	2461.87

Top Performers

Player	Position	Avg Score
Lamar Jackson	QB	25.78
Trevor Lawrence	QB	23.70
Travis Kelce	TE	16.81
Saquon Barkley	RB	13.71
Brian Thomas	WR	13.68

Josh Downsyndrome Analysis

Statistic	Value
Average Wins	3.64
Average Points	2157.64

Top Performers

Player	Position	Avg Score
Jordan Love	QB	23.01
Kyler Murray	QB	20.04
Baker Mayfield	QB	19.63
Will Levis	QB	19.23
Mark Andrews	TE	15.36

Player Rankings

Top QBs

Rank	Player	Team	Avg Score
1	Brock Purdy	SF	27.05
2	Lamar Jackson	BAL	25.78
3	Jalen Hurts	PHI	25.59
4	Josh Allen	BUF	25.32
5	Anthony Richardson	IND	24.72
6	Patrick Mahomes	KC	24.72
7	Cj Stroud	HOU	24.36
8	Trevor Lawrence	JAX	23.70
9	Caleb Williams	CHI	23.02
10	Jordan Love	GB	23.01

Top RBs

Rank	Player	Team	Avg Score
1	Christian Mccaffrey	SF	21.19
2	Breece Hall	NYJ	19.53
3	Bijan Robinson	ATL	19.09
4	Jahmyr Gibbs	DET	16.97
5	Kyren Williams	LAR	15.96
6	Jonathan Taylor	IND	15.31
7	James Cook	BUF	14.83
8	Derrick Henry	BAL	14.61

9	Kenneth Walker	SEA	14.43
10	Saquon Barkley	PHI	13.71

Top WRs

Rank	Player	Team	Avg Score
1	Jamarr Chase	CIN	19.13
2	Ceedee Lamb	DAL	19.07
3	Garrett Wilson	NYJ	18.33
4	Justin Jefferson	MIN	18.26
5	Amon-Ra St Brown	DET	18.07
6	Rashee Rice	KC	17.87
7	Tank Dell	HOU	17.53
8	Marvin Harrison	ARI	17.49
9	Tyreek Hill	MIA	17.18
10	Drake London	ATL	16.67

Top TEs

Rank	Player	Team	Avg Score
1	Sam Laporta	DET	20.94
2	Trey Mcbride	ARI	20.83
3	Dalton Kincaid	BUF	17.60
4	Travis Kelce	KC	16.81
5	Kyle Pitts	ATL	16.39
6	Jake Ferguson	DAL	16.13
7	Evan Engram	JAX	16.10
8	Brock Bowers	LV	16.07

9	Mark Andrews	BAL	15.36
10	Tj Hockenson	MIN	14.87

Playoff Results

Championship Results

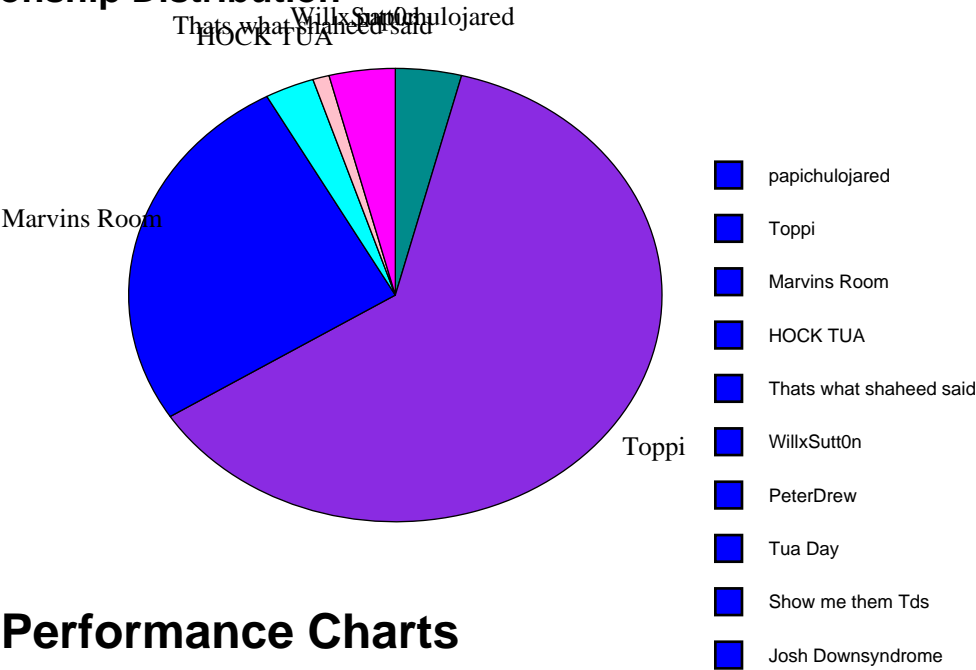
Team	Championships	Win Rate
papichulojared	4	4.0%
Toppi	62	62.0%
Marvins Room	26	26.0%
HOCK TUA	3	3.0%
Thats what shaheed said	1	1.0%
WillxSutt0n	4	4.0%
PeterDrew	0	0.0%
Tua Day	0	0.0%
Show me them Tds	0	0.0%
Josh Downsyndrome	0	0.0%

Playoff Appearance Rates

Team	Appearances	Rate
Marvins Room	98	98.0%
PeterDrew	63	63.0%
papichulojared	86	86.0%
WillxSutt0n	68	68.0%
Toppi	100	100.0%
HOCK TUA	52	52.0%
Thats what shaheed said	41	41.0%

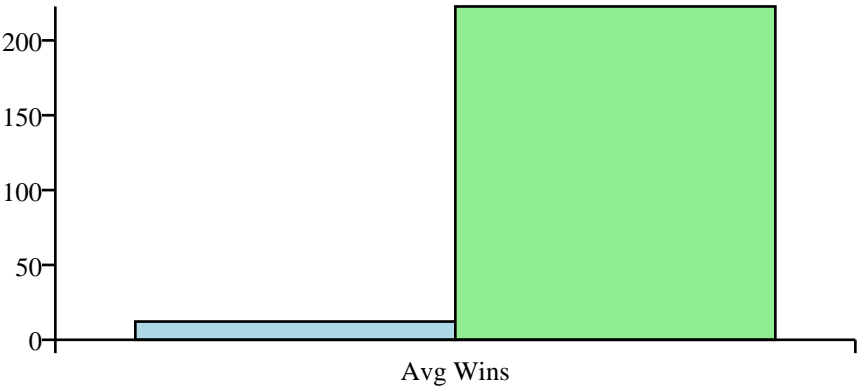
Tua Day	57	57.0%
Show me them Tds	19	19.0%
Josh Downsyndrome	16	16.0%

Championship Distribution

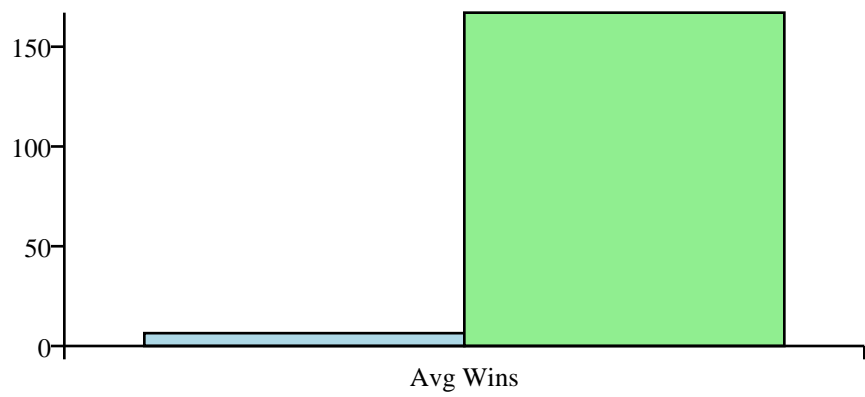


Team Performance Charts

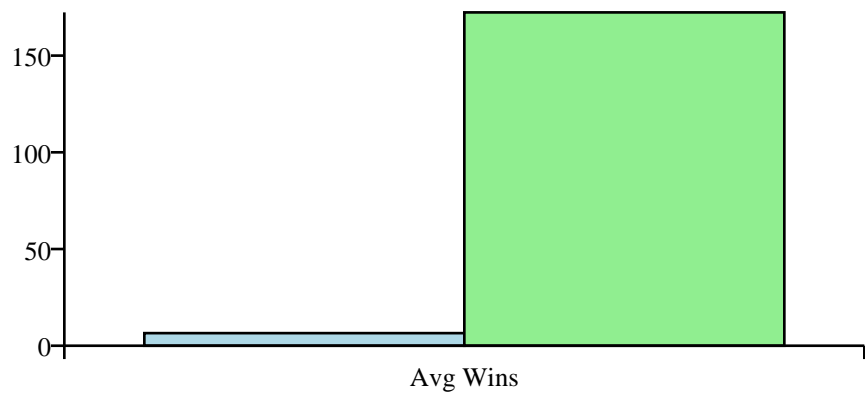
Toppi Performance



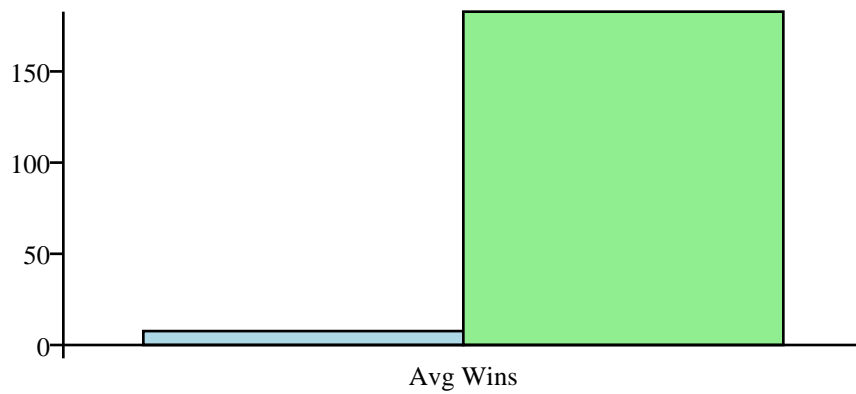
HOCK TUA Performance



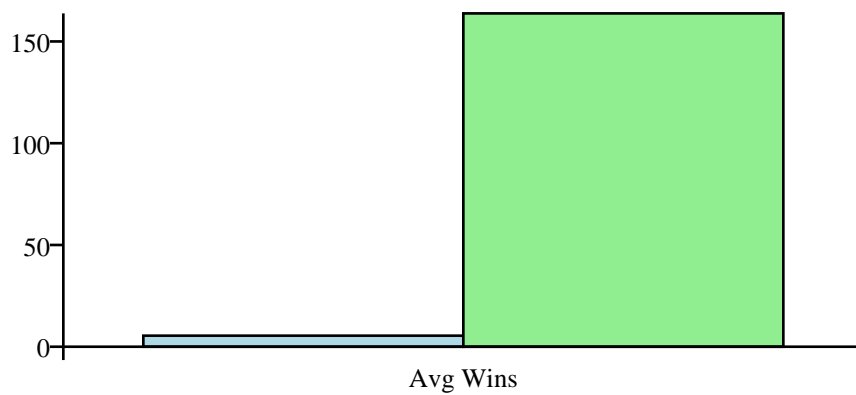
PeterDrew Performance



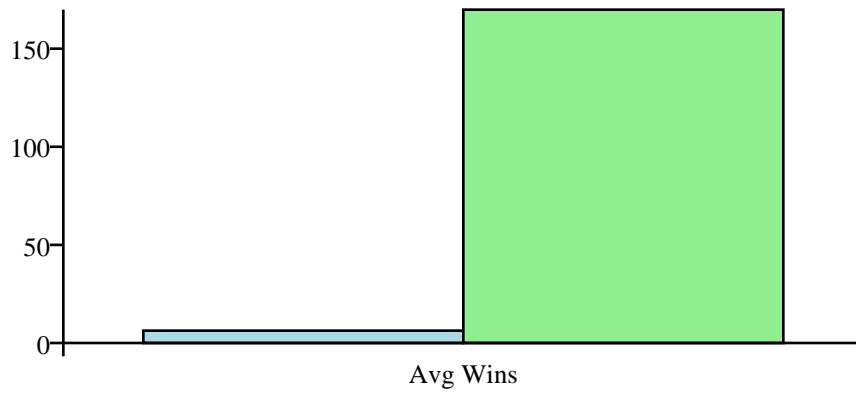
papichulojared Performance



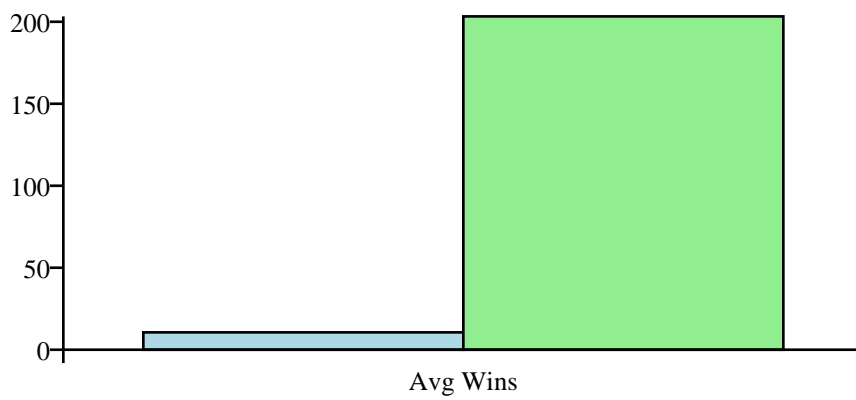
Thats what shaheed said Performance



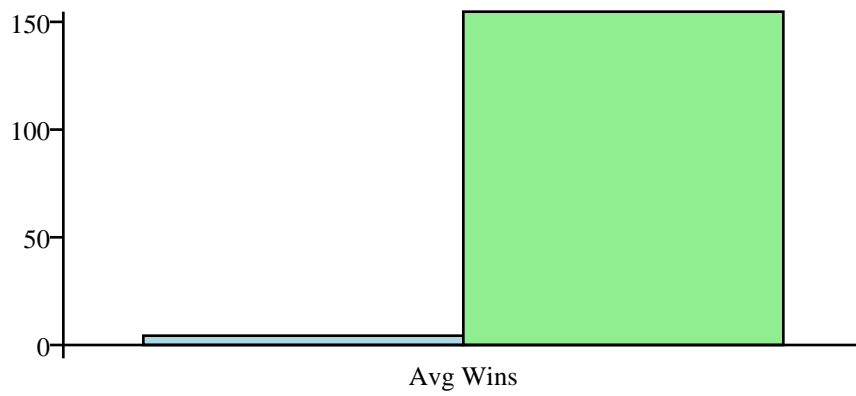
Tua Day Performance



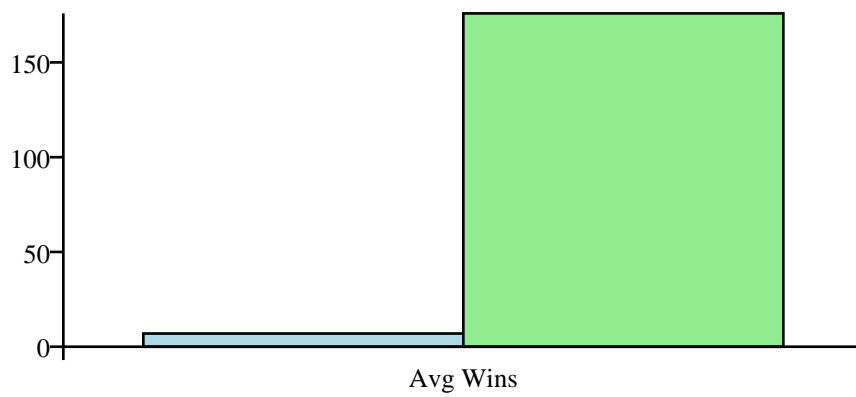
Marvins Room Performance



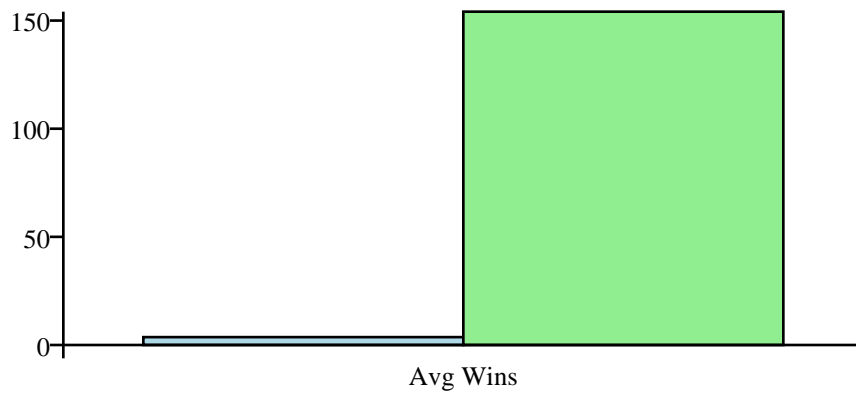
Show me them Tds Performance



WillxSutt0n Performance



Josh Downsyndrome Performance



Injury Impact Summary

Team	Avg Points Lost/Week	Total Points Lost/Season
Toppi	0.00	0.00
HOCK TUA	0.00	0.00
PeterDrew	0.00	0.00
papichulojared	0.00	0.00
Thats what shaheed said	0.00	0.00
Tua Day	0.00	0.00
Marvins Room	0.00	0.00
Show me them Tds	0.00	0.00
WillxSutt0n	0.00	0.00
Josh Downsyndrome	0.00	0.00