

FTO2023-162 Created by [volodinjur](#) 2 months ago Visible to [volodinjur](#) ▾

## ★ Add Customer: "Address" text field doesn't support dot and comma symbols

STR:

1. Go to: <https://demo.guru99.com/telecom/addcustomer.php>
2. Enter valid input data to the "Email" text field

Input data: Summerstown, 22, St. Davids Square, E14 3WD

ACT: Validation error message "Special characters are not allowed" is displayed

EXP: Input data is entered correctly, no validation error messages must be displayed.

**SUBTASK OF** 1 ISSUE (1 UNRESOLVED)

★ **M** FTO2023-114 [Testing Documentation - Matvey Volodin](#)

---

FTO2023-128 Created by [volodinjur](#) 2 months ago Updated by [volodinjur](#) 2 months ago  Visible to [volodinjur](#) ▾

## ★ Add Customer: Error messages under text fields aren't cleared after clicking the "Reset" button

STR:

1. Go to: <https://demo.guru99.com/telecom/addcustomer.php>
2. Enter valid data to the next fields: First Name, Last Name, Email, Address, Mobile Number.

Input data:

First Name: Sam

Last Name: Smith

Email: [sam22@test.com](mailto:sam22@test.com)

Address: London

Mobile Number: 442083442233

3. Click the "Reset" button

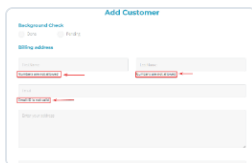
ACT: All input data are cleared after clicking the "Reset" button. Error messages under the text fields aren't cleared.

EXP: All input data in the text fields and error messages under the text fields are cleared.

**SUBTASK OF** 1 ISSUE (1 UNRESOLVED)

★ M FTO2023-114 [Testing Documentation - Matvey Volodin](#)

### Attachments 1



FTO2023-130 Created by volodinjur 2 months ago Updated by volodinjur 2 months ago Visible to volodinjur

## ★ Add Customer: Mandatory text fields aren't marked with "\*"

STR:

1. Go to: <https://demo.guru99.com/telecom/addcustomer.php>
2. Verify that all fields in the "Billing Address" block are marked with "\*"

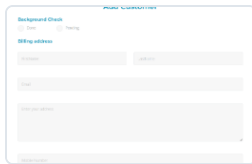
ACT: All text fields in the "Billing Address" block aren't marked with "\*"

EXP: All text fields in the "Billing Address" block are marked with "\*"

**SUBTASK OF 1 ISSUE (1 UNRESOLVED)**

★ M FTO2023-114 [Testing Documentation - Matvey Volodin](#)

### Attachments 1



FTO2023-132 Created by volodinjur 2 months ago

Visible to volodinjur ▾

## ★ Add Customer: Text fields in the "Billing Address" block doesn't have any titles

STR:

1. Go to: <https://demo.guru99.com/telecom/addcustomer.php>
2. Verify that all the text fields in the "Billing Address" block has their titles

ACT: All the text fields in the "Billing Address" block doesn't have any titles

EXP: All the text fields in the "Billing Address" block has their titles

**SUBTASK OF** 1 ISSUE (1 UNRESOLVED)

★ M FTO2023-114 [Testing Documentation - Matvey Volodin](#)

### Attachments 1



FTO2023-158 Created by [volodinjur](#) 2 months ago Updated by [volodinjur](#) 2 months ago  Visible to [volodinjur](#) 

## ★ Add Customer: Wrong error message is displayed after Cyrillic input in "First Name" text field

STR:

1. Go to: <https://demo.guru99.com/telecom/addcustomer.php>

2. Enter Cyrillic caseless letters to the "First Name" text field

Input data: Евгений

ACT: Validation error message "Numbers are not allowed" is displayed

EXP: Validation error message "Cyrillic are not allowed" is displayed

**SUBTASK OF** 1 ISSUE (1 UNRESOLVED)

★ M FTO2023-114 [Testing Documentation - Matvey Volodin](#)

---

FTO2023-161 Created by [volodinjur](#) 2 months ago Updated by [volodinjur](#) 2 months ago  Visible to [volodinjur](#) 

## ★ Add Customer: Wrong error message is displayed after entering input data without "@" in the "First Name" text field

STR:

1. Go to: <https://demo.guru99.com/telecom/addcustomer.php>
2. Enter invalid input data (without "@") to the "Email" text field  
Input data: Матюша22бобры.рф

ACT: Validation error message "Email-ID is not valid" is displayed

EXP: Validation error message "Email is not valid" is displayed

**SUBTASK OF** 1 ISSUE (1 UNRESOLVED)

★ **M** FTO2023-114 [Testing Documentation - Matvey Volodin](#)

---

FTO2023-163 Created by [volodinjur](#) 2 months ago Updated by [volodinjur](#) 2 months ago  Visible to [volodinjur](#) 

## ★ Add Customer: Wrong error message is displayed after submitting with blank "Address" text field

STR:

1. Go to: <https://demo.guru99.com/telecom/addcustomer.php>
2. Leave the text field "Address" blank
3. Click the "Submit" button

ACT: Validation error message "Address Field must not be blank" is displayed

EXP: Validation error message "Address must not be blank" is displayed

**SUBTASK OF** 1 ISSUE (1 UNRESOLVED)

★ M FTO2023-114 [Testing Documentation - Matvey Volodin](#)

---

Attachments 1



FTO2023-164 Created by volodinjur 2 months ago Updated by volodinjur 2 months ago Visible to volodinjur ▾

## ★ Add Customer: Wrong error message is displayed after submitting with blank "Address" text field

STR:

1. Go to: <https://demo.guru99.com/telecom/addcustomer.php>
2. Leave the text field "Mobile number" blank
3. Click the "Submit" button

ACT: Validation error message "Mobile no must not be blank" is displayed

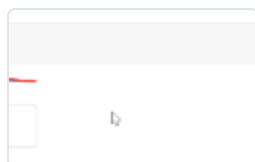
EXP: Validation error message "Mobile must not be blank" is displayed

**SUBTASK OF** 1 ISSUE (1 UNRESOLVED)


★ M FTO2023-114 [Testing Documentation - Matvey Volodin](#)

---

### Attachments 1





FTO2023-160 Created by [volodinjur](#) 2 months ago Updated by [volodinjur](#) 2 months ago  Visible to [volodinjur](#) 

## ★ Add Customer: Wrong error message is displayed after submitting with blank "Email" text field

STR:

1. Go to: <https://demo.guru99.com/telecom/addcustomer.php>
2. Leave the text field "Email" blank
3. Click the "Submit" button

ACT: Validation error message "Email-ID must not be blank" is displayed

EXP: Validation error message "Email must not be blank" is displayed

**SUBTASK OF** 1 ISSUE (1 UNRESOLVED)

★ M FTO2023-114 [Testing Documentation - Matvey Volodin](#)

---

Attachments 1



FTO2023-157 Created by volodinjur 2 months ago Updated by volodinjur 2 months ago Visible to volodinjur

## ★ Add Customer: Wrong error message is displayed after submitting with blank "First name" text field

STR:

1. Go to: <https://demo.guru99.com/telecom/addcustomer.php>
2. Leave the text field "First name" blank
3. Click the "Submit" button

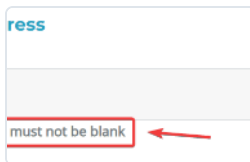
ACT: Validation error message "Customer name must not be blank" is displayed

EXP: Validation error message "First Name must not be blank" is displayed

**SUBTASK OF** 1 ISSUE (1 UNRESOLVED)

★ M FTO2023-114 [Testing Documentation - Matvey Volodin](#)

### Attachments 1



FTO2023-159 Created by [volodinjur](#) 2 months ago Updated by [volodinjur](#) 2 months ago  Visible to [volodinjur](#) 

## ★ Add Customer: Wrong error message is displayed after submitting with blank "Last Name" text field

STR:

1. Go to: <https://demo.guru99.com/telecom/addcustomer.php>
2. Leave the text field "Last Name" blank
3. Click the "Submit" button

ACT: Validation error message "Customer name must not be blank" is displayed

EXP: Validation error message "Last Name must not be blank" is displayed

**SUBTASK OF** 1 ISSUE (1 UNRESOLVED)

★ M FTO2023-114 [Testing Documentation - Matvey Volodin](#)

---

FTO2023-121 Created by volodinjur 2 months ago Updated by volodinjur 2 months ago Visible to volodinjur ▾

## ★ Main page: "Delete customer" button doesn't exist

STR:

1. Go to: <https://demo.guru99.com/telecom/index.html>
2. Click the "Delete Customer" button

ACT: "Delete Customer" button doesn't exist

EXP: Redirected to the "Delete Customer" page after clicking "Delete Customer" button

**SUBTASK OF 1 ISSUE (1 UNRESOLVED)**

★ M FTO2023-114 [Testing Documentation - Matvey Volodin](#)

---

### Attachments 1



FTO2023-124 Created by volodinjur 2 months ago Updated by volodinjur 2 months ago Visible to volodinjur

## ★ Main page: Hamburger menu doesn't contain the "Add Tariff Plan" button

STR:

1. Go to: <https://demo.guru99.com/telecom/index.html>
2. Click the Hamburger menu button on the left side of the page

ACT: Hamburger menu doesn't contain "Add Tariff Plan" and "Delete Customer" buttons

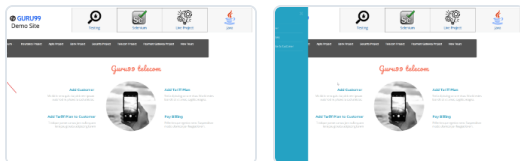
EXP: Hamburger menu must contain next 6 buttons:


- "Add Customer" button
- "Add Tariff Plans" button
- "Add Tariff Plan to Customer" button
- "Pay Billing" button
- "Delete Customer" button
- "X" button

**SUBTASK OF 1 ISSUE (1 UNRESOLVED)**

★ M FTO2023-114 [Testing Documentation - Matvey Volodin](#)

### Attachments 2



FTO2023-114 Created by [volodinjur](#) 2 months ago Updated by [volodinjur](#) 2 months ago  Visible to [volodinjur](#) 

## ★ Testing Documentation - Matvey Volodin

### PARENT FOR 14 ISSUES (14 UNRESOLVED)

- ★ C FTO2023-115 [Main page: Redirecting to the wrong page after clicking the "Add Tariff Pla...](#)
- ★ C FTO2023-121 [Main page: "Delete customer" button doesn't exist](#)
- ★ M FTO2023-124 [Main page: Hamburger menu doesn't contain the "Add Tariff Plan" button](#)
- ★ M FTO2023-128 [Add Customer: Error messages under text fields aren't cleared after clickin...](#)
- ★ M FTO2023-130 [Add Customer: Mandatory text fields aren't marked with "\\*"](#)
- ★ M FTO2023-132 [Add Customer: Text fields in the "Billing Address" block doesn't have any ti...](#)
- ★ M FTO2023-157 [Add Customer: Wrong error message is displayed after submitting with bla...](#)
- ★ M FTO2023-158 [Add Customer: Wrong error message is displayed after Cyrillic input in "Fir...](#)
- ★ M FTO2023-159 [Add Customer: Wrong error message is displayed after submitting with bla...](#)
- ★ M FTO2023-160 [Add Customer: Wrong error message is displayed after submitting with bla...](#)
- ★ M FTO2023-161 [Add Customer: Wrong error message is displayed after entering input data ...](#)
- ★ C FTO2023-162 [Add Customer: "Address" text field doesn't support dot and comma symbols](#)
- ★ M FTO2023-163 [Add Customer: Wrong error message is displayed after submitting with bla...](#)
- ★ M FTO2023-164 [Add Customer: Wrong error message is displayed after submitting with bla...](#)

### SUBTASK OF 1 ISSUE (1 UNRESOLVED)

- C FTO2023-1 [Testing Documentation](#)
-