

Orders activity dashboard

DAY(created_at) Set
All

Total orders

389

Total number of items sold

466

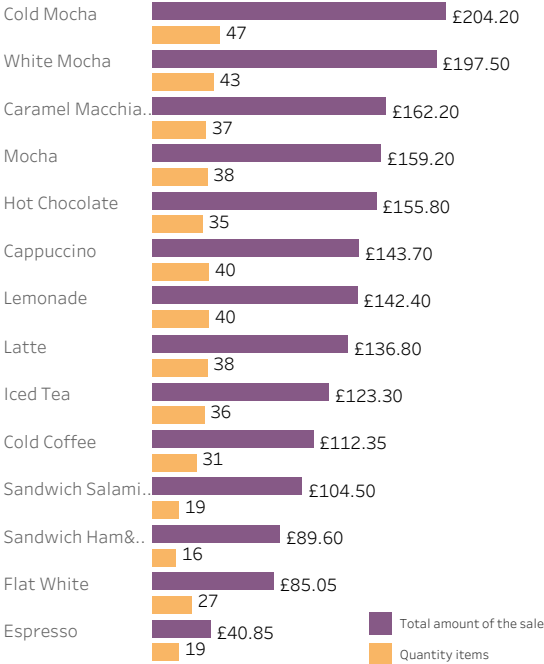
Average order value

£4.77

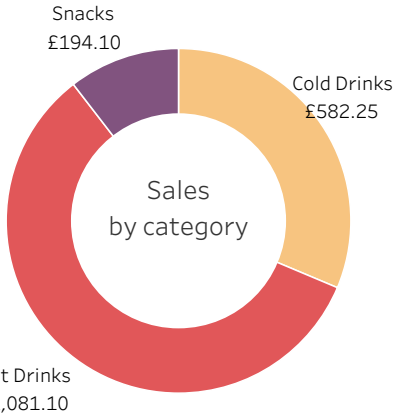
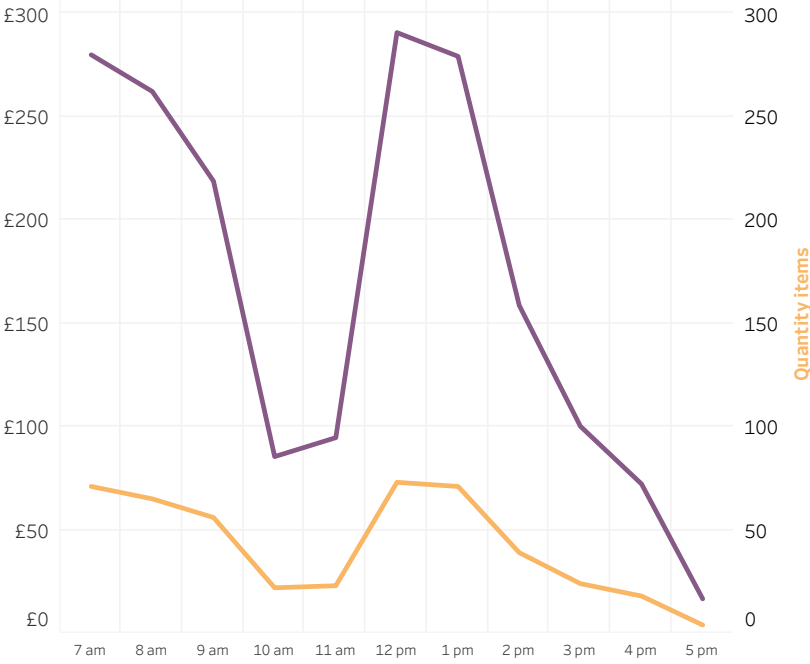
Total amount of the sale

£1,857.45

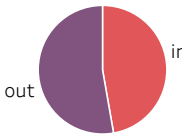
Top selling item



Orders and sales per hour



Order Types Overview: In-House vs. Takeout



Inventory menage

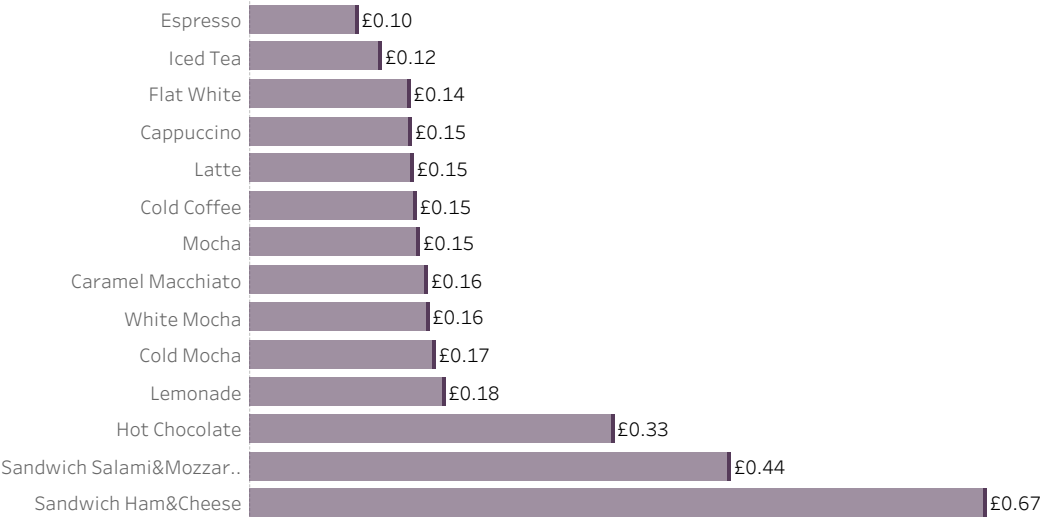
Total used ingredients cost
£247.29

DAY(Created At (Stock)) ..
All

Percentage stock remaining by ingredients

Caramel sau.	Whole Milk	Lemons	Esp. beans	Choco. syr.	Cheddar	Salami	Whipped cr.	Sugar	Chocolate	Panini Bread	Ham	Wchoco. syr.	Cocoa pow.	Mozzarella	Black Tea
9%	9%	20%	29%	30%	36%	37%	40%	44%	54%	56%	73%	74%	78%	81%	93%

Netto cost of item



Total ingredients used

Ingrident Name	Total Quantity	Total used ingredients cost
Whole Milk	49,780	£59.74
Esp. beans	2,824	£33.89
Sugar	2,235	£3.35
Choco. syr.	2,090	£17.74
Whipped cr.	1,270	£5.71
Salami	1,265	£19.59
Cocoa pow.	1,095	£24.09
Wchoco. syr.	1,060	£9.00
Chocolate	920	£9.66
Caramel sau.	910	£7.73
Ham	800	£22.00
Mozzarella	380	£3.80
Cheddar	320	£4.77
Black Tea	150	£2.40
Lemons	40	£12.00
Panini Bread	35	£11.81

Staff

DAY(date) Set
All

Staff

First name	Last Name	Start time	End time	Total working hours	Total staff cost
Noah	Brown	7:00	13:0	18.0	£180.00
		13:0	17:00	8.0	£80.00
Liam	Smith	7:00	13:0	18.0	£180.00
		13:0	17:00	8.0	£80.00
Olivia	Williams	7:00	13:0	18.0	£180.00
		13:0	17:00	4.0	£40.00
Emma	Johnson	7:00	13:0	18.0	£180.00
		13:0	17:00	4.0	£40.00

Total working hours

96.0

Total staff cost

£960.00