

Sep 2025 - Nov 2025

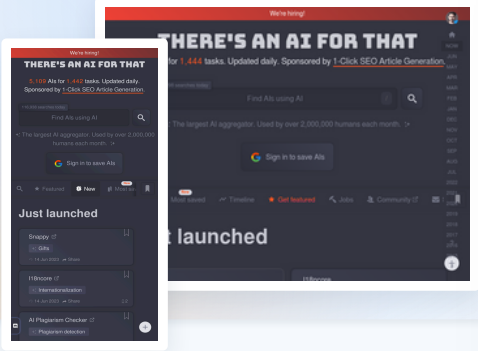
Website Analysis

theresanaiforthat.com



View the full analysis at:
pro.similarweb.com

Browse 74 Privacy-policy AIs. Includes tasks such as Global news summaries, Meme battles, Bypassing AI content detection, YouTube summaries and Travel itineraries.



Traffic & Engagement

Total visits

 Sep 2025 - Nov 2025  Worldwide

10.94M

↑12.58% from last month

Device distribution

 Sep 2025 - Nov 2025  Worldwide



- Desktop 31.86%
- Mobile Web 68.14%

Global rank

#13,114 

Country rank

 United States

#11,541 













Industry rank

.../Computers_Electronics_and_Technology

#466 

Engagement overview

 Sep 2025 - Nov 2025  Worldwide  All Traffic

| | | | | | |
|--|--------|---|----------|---|--------|
|  Monthly visits  | 3.648M |  Deduplicated audience  | 2.109M |  Pages / Visit  | 3.46 |
|  Monthly Unique Visitors  | 2.365M |  Visit Duration  | 00:02:29 |  Bounce Rate  | 47.38% |

Visits over time

Sep 2025 - Nov 2025 Worldwide All traffic

☒ theresanaiforthat.com

vs.

☐ topai.tools

☐ whatsthebigdata.com

☐ aichattings.com

☐ miniapps.ai

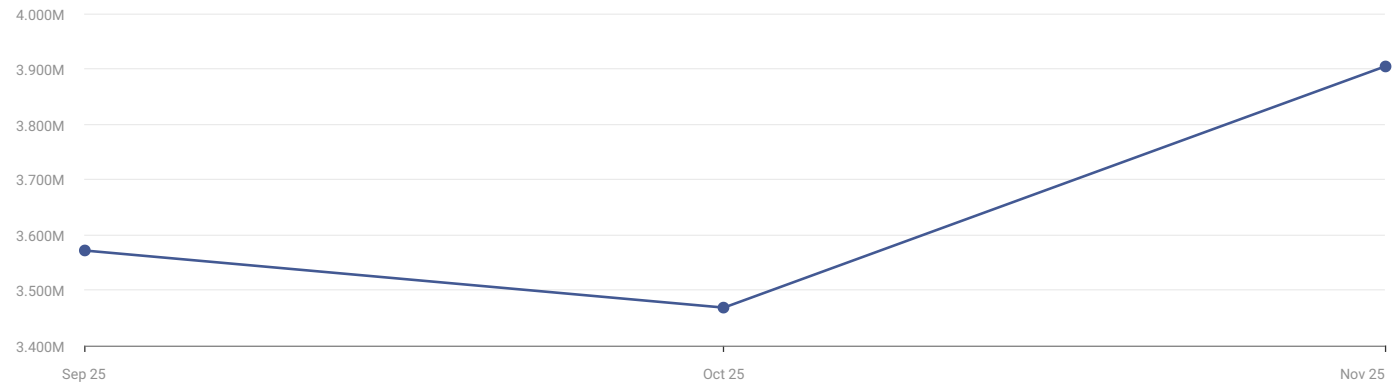
10.94M

2.489M

3.509M

2.909M

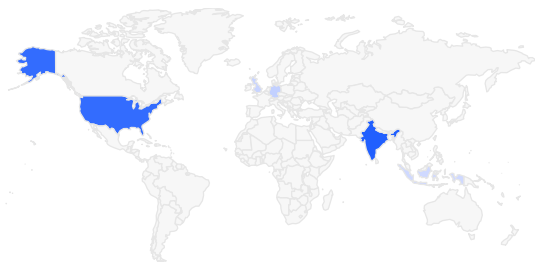
5.061M



Geography

Top Countries

Sep 2025 - Nov 2025 All traffic

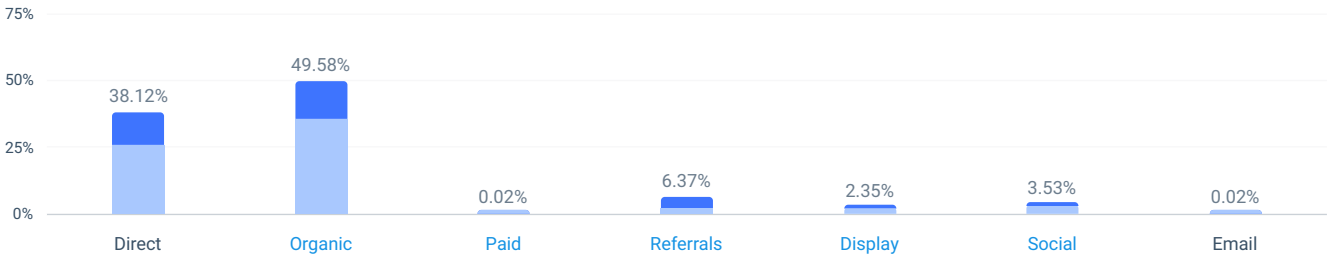


| Country | Traffic Share | Change |
|----------------|--------------------|----------|
| India | 19.24% <div></div> | ↑ 12.24% |
| United States | 17.47% <div></div> | ↑ 17.85% |
| Germany | 3.51% <div></div> | ↑ 11.41% |
| United Kingdom | 2.91% <div></div> | ↑ 32.07% |
| Indonesia | 2.20% <div></div> | ↑ 10.66% |

Marketing Channels

Channels overview

📅 Sep 2025 - Nov 2025 🌐 Worldwide 📱 All traffic

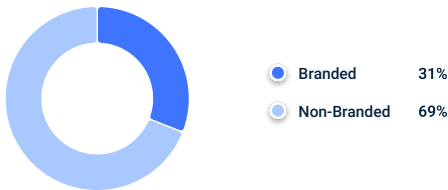


Organic Search

Organic search makes up 49.58% of website traffic

Branded vs. non-branded

📅 Nov 2025 🌐 Worldwide 📱 All traffic



Top organic non-branded search terms

📅 Nov 2025 🌐 Worldwide 📱 All traffic

| | | | |
|---------------------|-------|--|----------|
| kirkify | 2.19% | | - |
| sinsynth | 1.66% | | ↑ 49.91% |
| speechma | 1.54% | | ↑ 1.72% |
| clever ai humanizer | 1.29% | | ↓ 0.46% |
| ourdreamai | 0.89% | | ↑ 77.69% |

Paid Search

Paid search makes up <1% of website traffic

Top paid non-branded search terms

Nov 2025

Worldwide

All traffic

| | | | |
|--------------------|--------|-------------|----------|
| ai tools | 28.57% | <div></div> | - |
| nanobanana | 23.81% | <div></div> | - |
| ai directory | 14.29% | <div></div> | - |
| ai tools directory | 14.29% | <div></div> | ↑ 50.00% |
| ai aggregator | 9.52% | <div></div> | - |

Referrals






Referrals makes up 6.37% of website traffic

Top referring websites

Sep 2025 - Nov 2025

Worldwide

Desktop

| Domain | Share | | Change |
|---|--------|-------------|----------|
|  chatgpt.com | 13.92% | <div></div> | ↓ 51.16% |
|  feishu.cn | 3.81% | <div></div> | ↑ 65.02% |
|  perplexity.ai | 3.31% | <div></div> | ↓ 80.54% |
|  1of10.com | 2.87% | <div></div> | ↓ 17.12% |
|  godofprompt.ai | 2.62% | <div></div> | ↓ 13.34% |

Top referring industries

Sep 2025 - Nov 2025

Worldwide

Desktop

| Website Categories | Traffic Share |
|--|--------------------|
| AI Chatbots and Tools | 20.35% <div></div> |
| Graphics Multimedia and Web Design | 13.31% <div></div> |
| Computers Electronics and Technology - Other | 11.42% <div></div> |
| Programming and Developer Software | 11.22% <div></div> |
| Search Engines | 2.85% <div></div> |






Outgoing Traffic

Top link destinations

Sep 2025 - Nov 2025

Worldwide

Desktop

| Domain | Share | | Change |
|---|--------|-------------|----------|
|  google.com | 17.15% | <div></div> | ↓ 28.20% |
|  chatgpt.com | 13.42% | <div></div> | ↓ 22.30% |
|  eroplay.ai | 5.32% | <div></div> | ↓ 57.03% |
|  gptgirlfriend.online | 3.40% | <div></div> | ↑ 64.20% |
|  rocket.new | 3.04% | <div></div> | ↓ 47.41% |






Outgoing Ads

Top ad destinations

Sep 2025 - Nov 2025

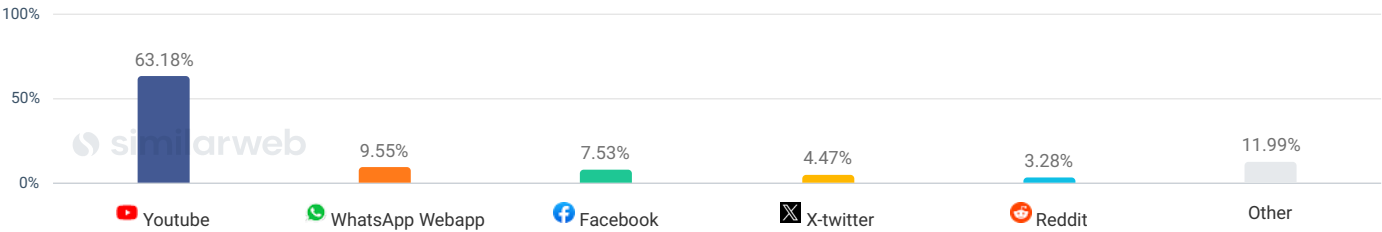
Worldwide

Desktop

| Domain | Share | | Change |
|--|--------|-------------|----------|
|  joi.com | 71.28% | <div></div> | ↓ 96.53% |
|  auth0.com | 5.94% | <div></div> | - |
|  fmoviesunblocked.net | 5.67% | <div></div> | - |
|  linkedin.com | 3.91% | <div></div> | - |
|  sharepoint.com | 2.68% | <div></div> | - |






Social traffic

Sep 2025 - Nov 2025 Worldwide Desktop



Top publishers

Sep 2025 - Nov 2025 Worldwide All traffic

| Publisher | Share | Change |
|---|-------------------------------|--------|
|  fameflame.io | 27.73% <div><div></div></div> | New |
|  venturekit.ai | 10.48% <div><div></div></div> | - |
|  app.asana.com | 8.01% <div><div></div></div> | New |
|  dailyhairstyle.us | 7.57% <div><div></div></div> | New |
|  brightspace.rug.nl | 6.79% <div><div></div></div> | New |