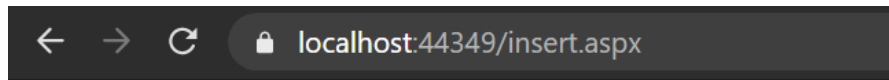


Lab-6 Snapshots

Task 1:

Inserting:



[Edit](#) | [Show](#)

Add Student

Name (First+Last):

Marc Jonas

Sem:

3

Mob No. :

1234567891

Email-ID:

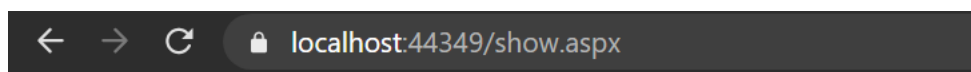
abc@gmail.com

Add

Reset

Student details inserted successfully.

Show:



[Insert](#) | [Edit](#)

Student Details

id	name	sem	mob_no	email_id
9	Vishant Vaghani	3	4567891230	abc.12@abc.com
10	Mauneel Sorathia	4	1234567890	abc.12@abc.com
11	Marc Jonas	3	1234567891	abc@gmail.com

Editing:

[Insert](#) | [Show](#)

Edit Student Details

Enter the Student ID whose details needs to changed:

Student ID:

Name:

Sem:

Mob No.:

Email-ID:

Student Details Updated.

1

Show:

[Insert](#) | [Edit](#)

Student Details

id	name	sem	mob_no	email_id
9	Vishant Vaghani	3	4567891230	abc.12@abc.com
10	Mauneel Sorathia	4	1234567890	abc.12@abc.com
11	Marc Jonas	4	1234567891	marc@gmail.com

Deleting:

← → ↻ localhost:44349/delete.aspx

[Show](#)

Delete Student details

Student ID:

Student Details deleted.

1

Show:

← → ↻ localhost:44349/show.aspx

[Insert](#) | [Edit](#)
Student Details

id	name	sem	mob_no	email_id
9	Vishant Vaghani	3	4567891230	abc.12@abc.com
10	Mauneel Sorathia	4	1234567890	abc.12@abc.com

Task 2:

Login:

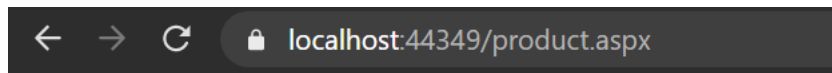
← → ↻ localhost:44349/login.aspx

Log in

ID:

Password:

Selecting product:



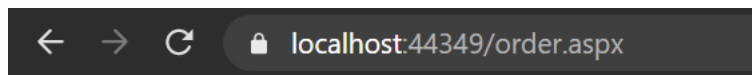
Select the Products:

pid	pname	description	cost
1	Acer aspire	Laptop	10000
3	Iphone	Phone	20000
4	Adventures of Tintin	Book	499

A screenshot of a web form containing a dropdown menu. The menu is open, showing three options: 'Acer aspire', 'Iphone', and 'Adventures of Tintin'. 'Acer aspire' is currently selected and highlighted in blue.

Place Order

Order Summary:



Order Details:

A screenshot of a web form containing a dropdown menu. The menu is open, showing two items: 'Acer aspire Rs. 10000' and 'Iphone Rs. 20000'. 'Acer aspire Rs. 10000' is currently selected and highlighted in blue.

Total Amount to be Paid : 30000