



Site Usage

 **46,473** Visits


Previous: 39,881 (16.53%)

 **64.04%** Bounce Rate


Previous: 60.25% (6.29%)

 **78,457** Pageviews


Previous: 71,508 (9.72%)

 **00:06:17** Avg. Time on Site

Previous: 00:06:55 (-9.14%)

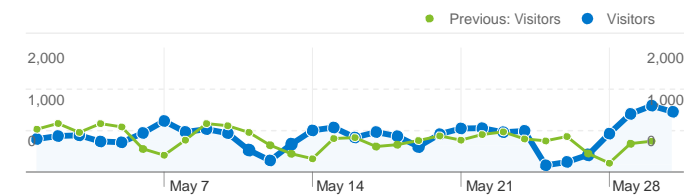
 **1.69** Pages/Visit

Previous: 1.79 (-5.85%)

 **20.80%** % New Visits

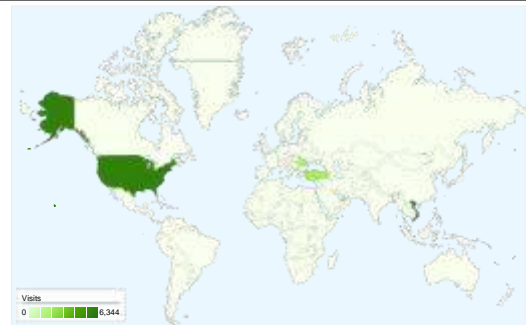
Previous: 21.03% (-1.11%)

Visitors Overview

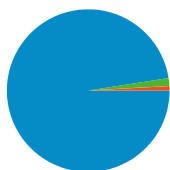


Visitors
10,712

Map Overlay



Traffic Sources Overview

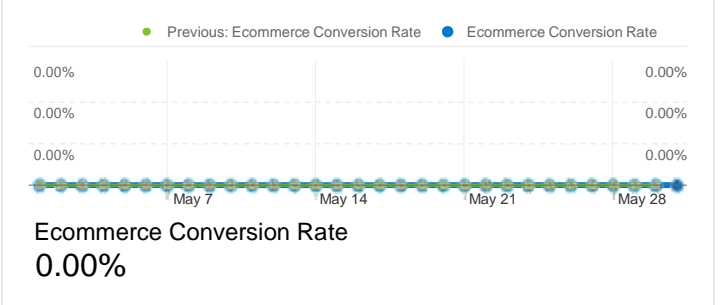


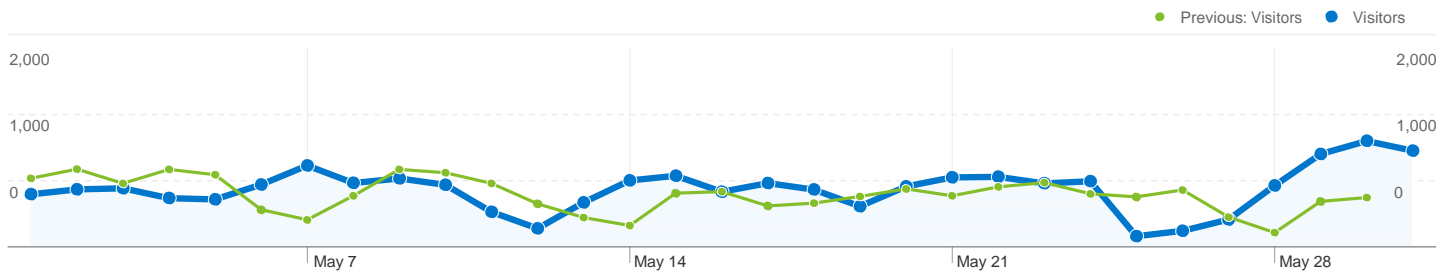
- Referring Sites
45,329.00 (97.54%)
- Search Engines
730.00 (1.57%)
- Direct Traffic
414.00 (0.89%)

Content Overview

Pages	Pageviews	% Pageviews
/ar/visit/visitation.php		
May 1, 2012 - May 31, 2012	18,808	23.97%
Apr 1, 2012 - Apr 30, 2012	13,156	18.40%
% Change	42.96%	30.30%
/		
May 1, 2012 - May 31, 2012	9,511	12.12%
Apr 1, 2012 - Apr 30, 2012	8,888	12.43%
% Change	7.01%	-2.47%
/ar/index.php		
May 1, 2012 - May 31, 2012	8,149	10.39%
Apr 1, 2012 - Apr 30, 2012	4,154	5.81%
% Change	96.17%	78.80%
/en/index.php		
May 1, 2012 - May 31, 2012	5,937	7.57%
Apr 1, 2012 - Apr 30, 2012	6,635	9.28%
% Change	-10.52%	-18.45%
/ar/live/		
May 1, 2012 - May 31, 2012	5,245	6.69%
Apr 1, 2012 - Apr 30, 2012	6,587	9.21%
% Change	-20.37%	-27.43%

Ecommerce Overview






10,712 people visited this site

 46,473 Visits


Previous: 39,881 (16.53%)

 10,712 Absolute Unique Visitors


Previous: 9,073 (18.06%)

 78,457 Pageviews

Previous: 71,508 (9.72%)

 1.69 Average Pageviews


Previous: 1.79 (-5.85%)

 00:06:17 Time on Site

Previous: 00:06:55 (-9.14%)

 64.04% Bounce Rate

Previous: 60.25% (6.29%)

 20.80% New Visits

Previous: 21.03% (-1.11%)

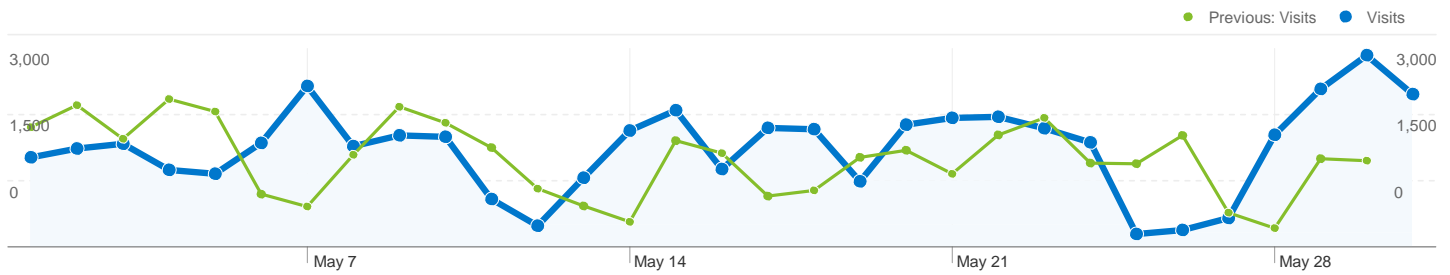
Technical Profile

Browser	Visits	% visits
Firefox		
May 1, 2012 - May 31, 2012	28,684	61.72%
Apr 1, 2012 - Apr 30, 2012	25,125	63.00%
% Change	14.17%	-2.03%
Chrome		
May 1, 2012 - May 31, 2012	14,277	30.72%
Apr 1, 2012 - Apr 30, 2012	11,149	27.96%
% Change	28.06%	9.89%

Opera		
May 1, 2012 - May 31, 2012	1,630	3.51%
Apr 1, 2012 - Apr 30, 2012	1,911	4.79%
% Change	-14.70%	-26.80%
Internet Explorer		
May 1, 2012 - May 31, 2012	939	2.02%
Apr 1, 2012 - Apr 30, 2012	1,001	2.51%
% Change	-6.19%	-19.50%
SeaMonkey		
May 1, 2012 - May 31, 2012	359	0.77%
Apr 1, 2012 - Apr 30, 2012	121	0.30%
% Change	196.69%	154.61%

Traffic Sources Overview

May 1, 2012 - May 31, 2012
Comparing to: Apr 1, 2012 - Apr 30, 2012



All traffic sources sent a total of 46,473 visits



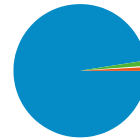
0.89% Direct Traffic

Previous: 1.16% (-23.43%)




97.54% Referring Sites

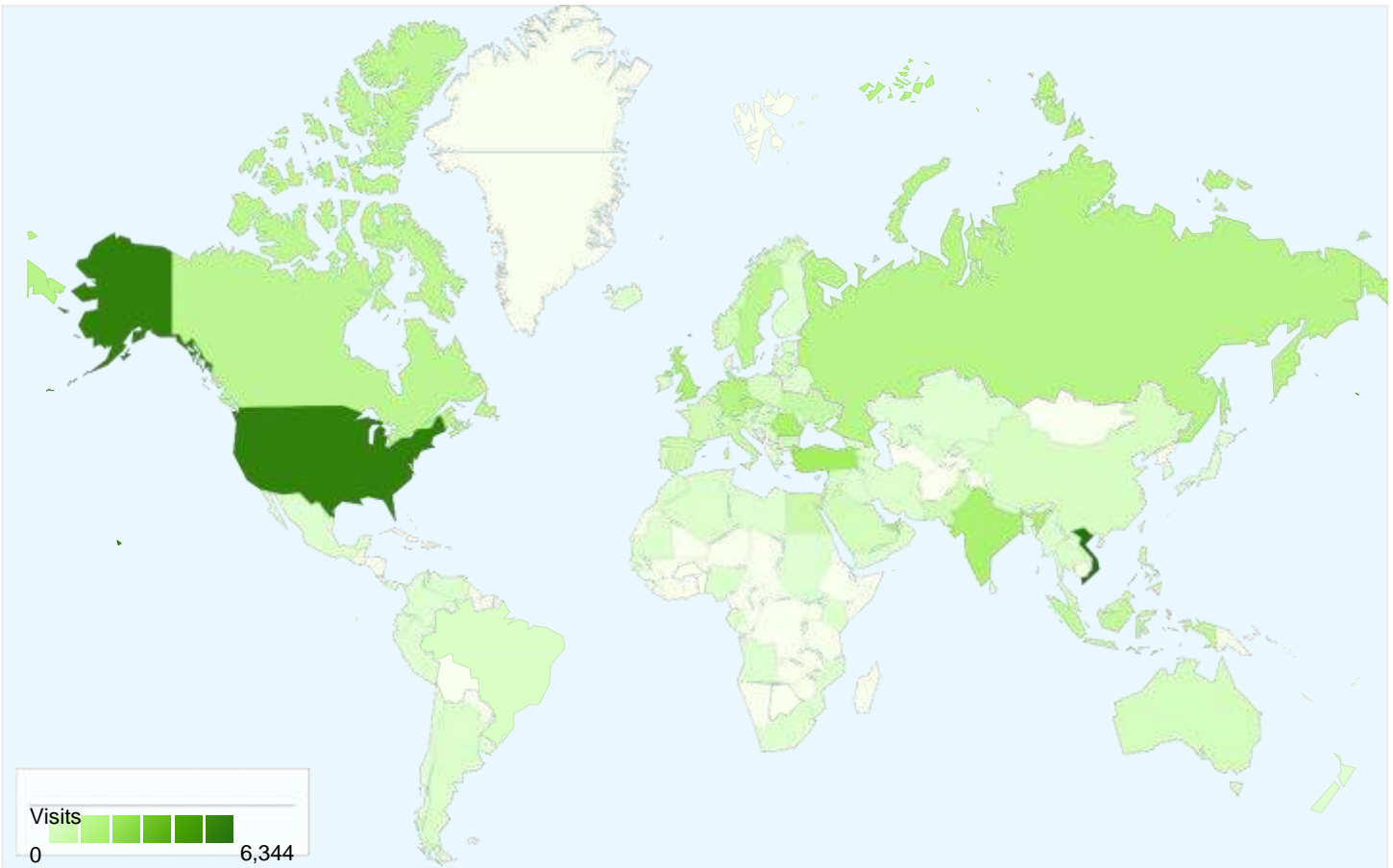
Previous: 96.77% (0.80%)



■ Referring Sites
45,329.00 (97.54%)
■ Search Engines
730.00 (1.57%)
■ Direct Traffic
414.00 (0.89%)


1.57% Search Engines

Previous: 2.07% (-24.07%)



46,473 visits came from 120 countries/territories

Site Usage

Visits
46,473

Previous:
39,881 (16.53%)

Pages/Visit
1.69

Previous:
1.79 (-5.85%)

Avg. Time on Site
00:06:17

Previous:
00:06:55 (-9.14%)

% New Visits
20.84%

Previous:
21.07% (-1.08%)

Bounce Rate
64.04%

Previous:
60.25% (6.29%)

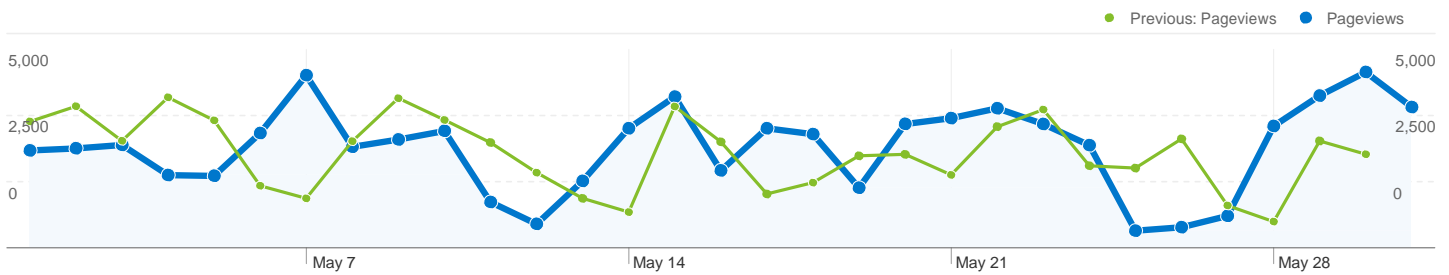
Country/Territory	Visits	Pages/Visit	Avg. Time on Site	% New Visits	Bounce Rate
Vietnam					
May 1, 2012 - May 31, 2012	6,344	1.57	00:06:30	19.77%	67.59%
April 1, 2012 - April 30, 2012	5,405	1.62	00:06:48	18.32%	66.31%
% Change	17.37%	-3.00%	-4.49%	7.92%	1.93%
United States					
May 1, 2012 - May 31, 2012	5,727	1.61	00:05:59	19.56%	63.86%
April 1, 2012 - April 30, 2012	4,154	1.67	00:06:09	22.05%	59.87%
% Change	37.87%	-3.75%	-2.70%	-11.31%	6.66%
Turkey					
May 1, 2012 - May 31, 2012	2,118	1.55	00:05:58	15.96%	66.29%
April 1, 2012 - April 30, 2012	1,689	1.55	00:06:05	18.83%	66.07%
% Change	25.40%	-0.58%	-1.88%	-15.24%	0.32%
Romania					
May 1, 2012 - May 31, 2012	1,934	1.65	00:06:40	13.08%	63.03%
April 1, 2012 - April 30, 2012	1,694	1.70	00:06:58	12.16%	56.49%
% Change	14.17%	-2.60%	-4.33%	7.57%	11.57%
United Arab Emirates					
May 1, 2012 - May 31, 2012	1,922	3.43	00:08:11	41.47%	39.39%
April 1, 2012 - April 30, 2012	2,201	3.65	00:09:59	40.44%	31.53%
% Change	-12.68%	-5.95%	-18.05%	2.55%	24.91%
India					
May 1, 2012 - May 31, 2012	1,869	1.86	00:07:13	24.34%	56.50%
April 1, 2012 - April 30, 2012	1,961	2.01	00:08:50	21.11%	50.48%
% Change	-4.69%	-7.42%	-18.35%	15.31%	11.92%
United Kingdom					
May 1, 2012 - May 31, 2012	1,847	1.59	00:05:45	24.80%	67.89%
April 1, 2012 - April 30, 2012	1,707	1.68	00:06:20	25.48%	62.51%
% Change	8.20%	-5.07%	-9.15%	-2.69%	8.62%
Czech Republic					
May 1, 2012 - May 31, 2012	1,605	1.57	00:06:33	17.38%	66.73%
April 1, 2012 - April 30, 2012	1,215	1.61	00:06:50	13.33%	63.54%
% Change	32.10%	-2.59%	-4.17%	30.37%	5.02%
Russia					
May 1, 2012 - May 31, 2012	1,428	1.67	00:08:07	20.66%	65.62%
April 1, 2012 - April 30, 2012	1,269	1.85	00:09:04	23.09%	65.33%

% Change	12.53%	-9.81%	-10.45%	-10.53%	0.44%
Germany					
May 1, 2012 - May 31, 2012	1,413	1.63	00:05:23	14.44%	66.53%
April 1, 2012 - April 30, 2012	954	1.65	00:05:17	16.04%	69.29%
% Change	48.11%	-1.47%	1.83%	-9.98%	-3.99%
1 - 10 of 120					


Content Overview

May 1, 2012 - May 31, 2012


Comparing to: Apr 1, 2012 - Apr 30, 2012




Pages on this site were viewed a total of 78,457 times

 **78,457** Pageviews

Previous: 71,508 (9.72%)

 **67,670** Unique Views

Previous: 62,425 (8.40%)

 **64.04%** Bounce Rate

Previous: 60.25% (6.29%)

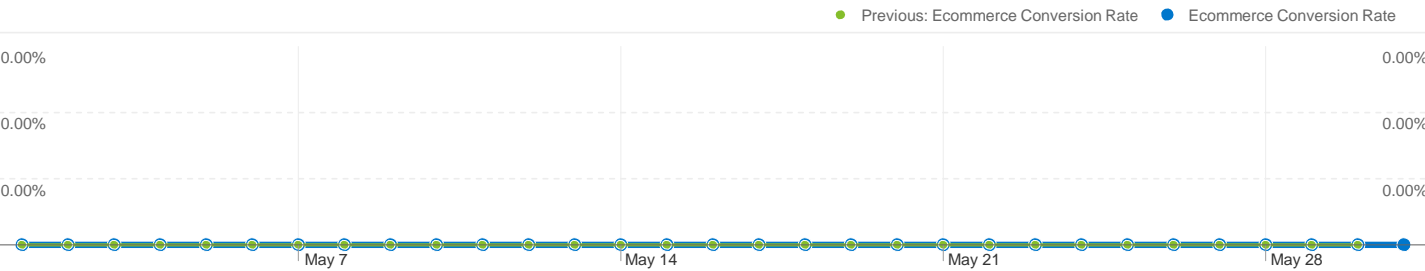
Top Content

Pages	Pageviews	% Pageviews
/ar/visit/visitation.php		
May 1, 2012 - May 31, 2012	18,808	23.97%
Apr 1, 2012 - Apr 30, 2012	13,156	18.40%
% Change	42.96%	30.30%
/		
May 1, 2012 - May 31, 2012	9,511	12.12%
Apr 1, 2012 - Apr 30, 2012	8,888	12.43%
% Change	7.01%	-2.47%
/ar/index.php		
May 1, 2012 - May 31, 2012	8,149	10.39%
Apr 1, 2012 - Apr 30, 2012	4,154	5.81%
% Change	96.17%	78.80%
/en/index.php		
May 1, 2012 - May 31, 2012	5,937	7.57%
Apr 1, 2012 - Apr 30, 2012	6,635	9.28%
% Change	-10.52%	-18.45%
/ar/live/		

May 1, 2012 - May 31, 2012	5,245	6.69%
Apr 1, 2012 - Apr 30, 2012	6,587	9.21%
% Change	-20.37%	-27.43%

Ecommerce Overview

May 1, 2012 - May 31, 2012
Comparing to: Apr 1, 2012 - Apr 30, 2012



Sales of 0 products generated \$0.00

0.00% Conversion Rate

Previous: 0.00% (0.00%)

0 Transactions

Previous: 0 (0.00%)

\$0.00 Average Order Value

Previous: \$0.00 (0.00%)

0 Purchased Products

Previous: 0 (0.00%)

Top Revenue Sources

Products	Items	Revenue
There is no data for this view.		

Sources / Medium	Revenue	% Revenue
There is no data for this view.		