



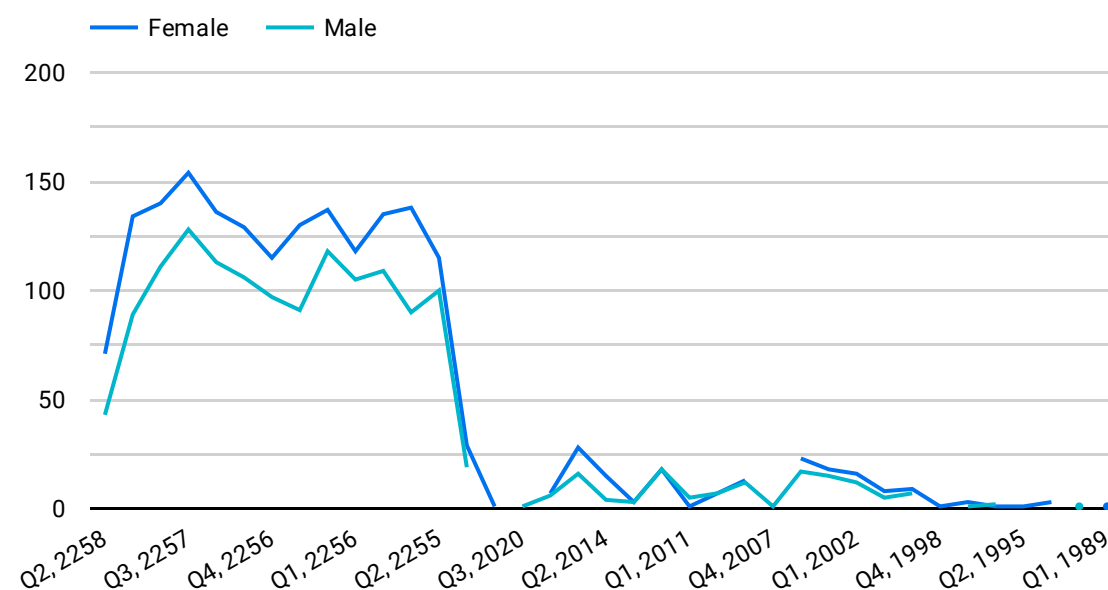
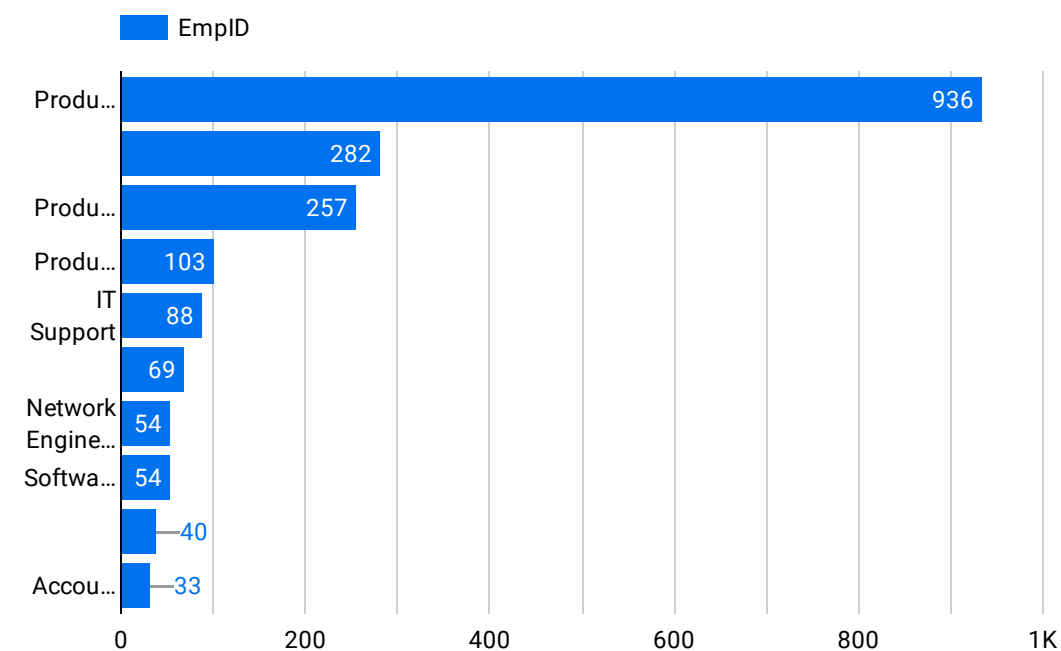
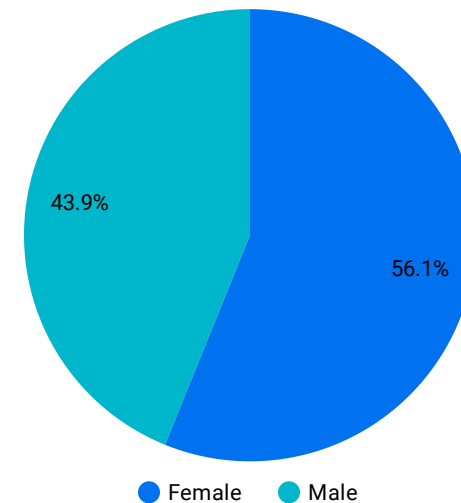
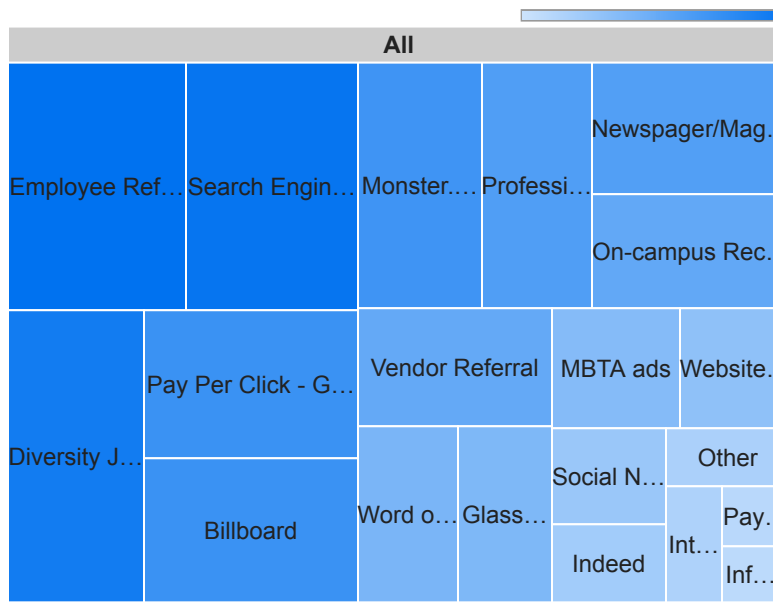
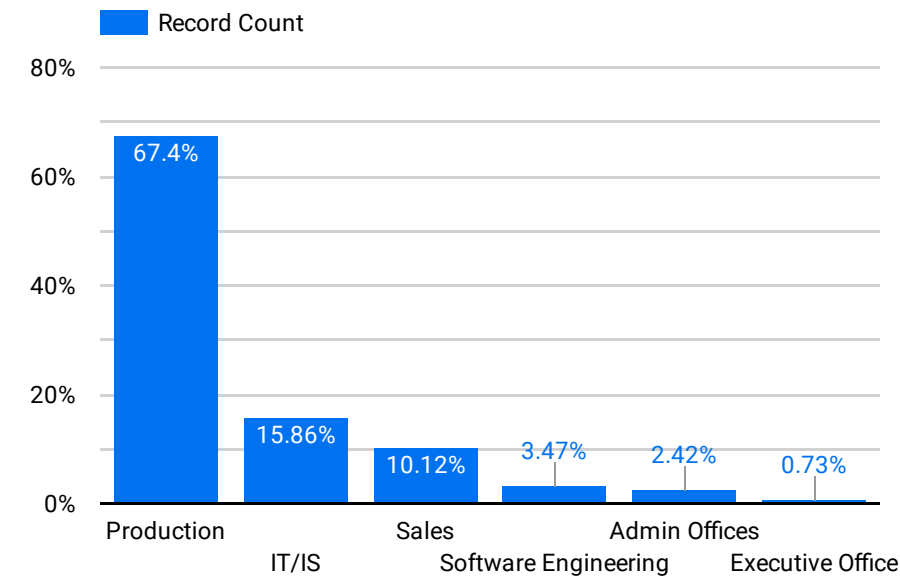
Department ▾

Select date range ▾

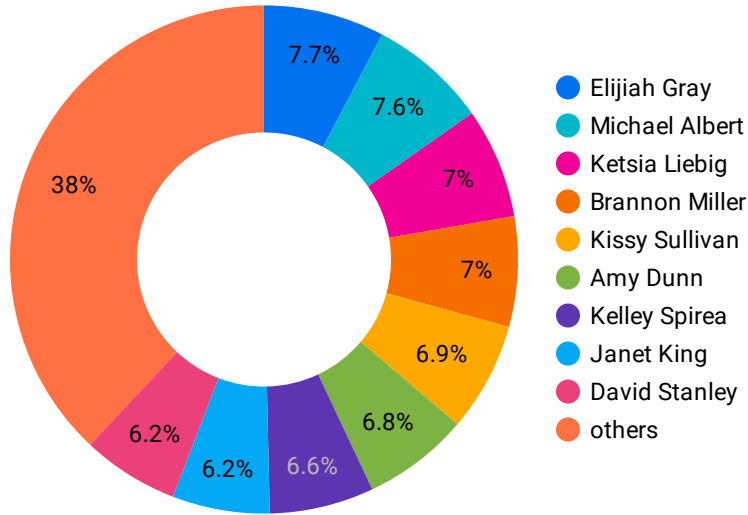
Total Employees  
**3,310**  
No data

Working Employees  
**2,212**  
No data

PayRate/Hour  
**33.58**  
No data



	Employee Name	PayRate/Hour ▾	EmpSatisfaction
1.	Kadyn Herring	80.0	3.0 <div></div>
2.	Payten Harvey	80.0	3.0 <div></div>
3.	Reagan Atkinson	80.0	3.0 <div></div>
4.	Salvador Robinson	80.0	3.0 <div></div>
5.	Maximilian Moyer	80.0	3.0 <div></div>
6.	Nickolas Stephens	80.0	3.0 <div></div>
7.	Sloane Moss	80.0	3.0 <div></div>
8.	Madden Roman	80.0	3.0 <div></div>
9.	Camden Mcclure	80.0	3.0 <div></div>
10.	Yael Garcia	80.0	3.0 <div></div>



Gender / Record Count		
TermReason	Female	Male
N/A - still employed	36.31%	30.51%
Another position	3.44%	2.02%
unhappy	2.93%	1.93%
more money	1.87%	1.72%
hours	1.99%	1.42%
N/A - Has not started yet	1.78%	0.79%
relocation out of area	1.27%	0.63%
career change	1.09%	0.69%
retiring	0.91%	0.73%
military	1.06%	0.54%
return to school	0.73%	0.66%
performance	0.48%	0.88%
attendance	0.63%	0.63%
medical issues	0.54%	0.3%
no-call, no-show	0.39%	0.21%
maternity leave - did not...	0.27%	0.18%
Grand total	56.13%	43.87%