

Overview of Sales Report 2014 - 2017

Record Count
2,102
↑ 5.5%

Total Sales
470.5K
↓ -2.8%

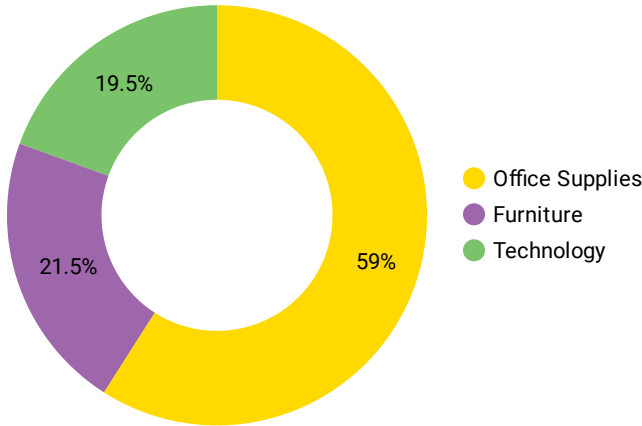
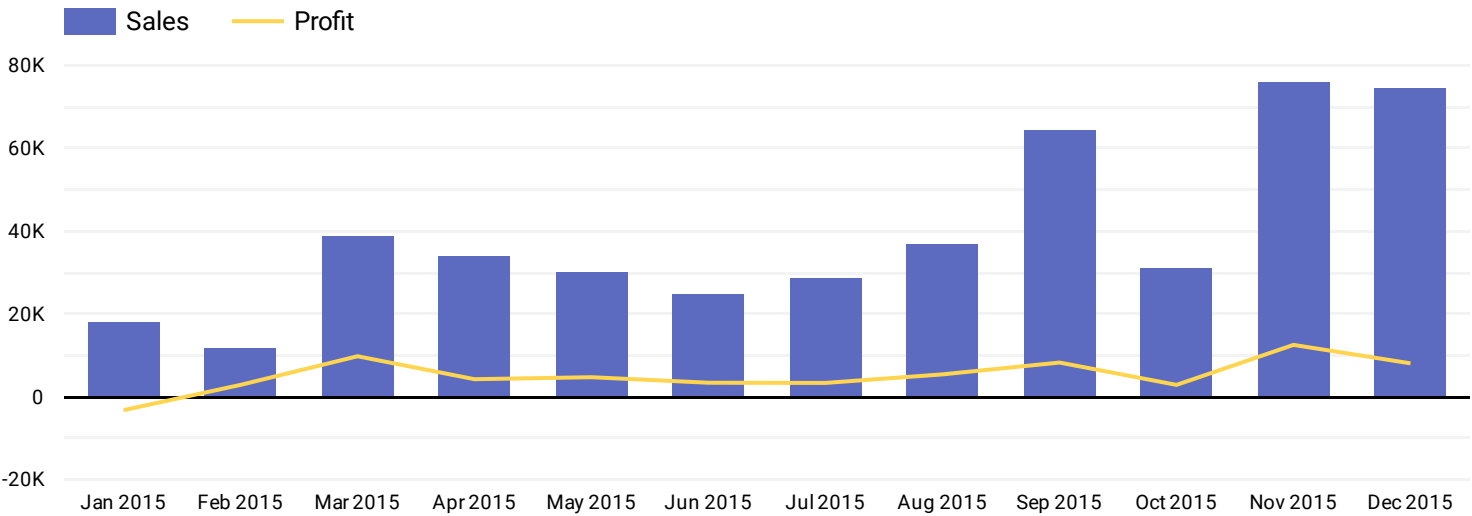
Total Profit
61.6K
↑ 24.4%

%Profit
13.10%
↑ 28.0%

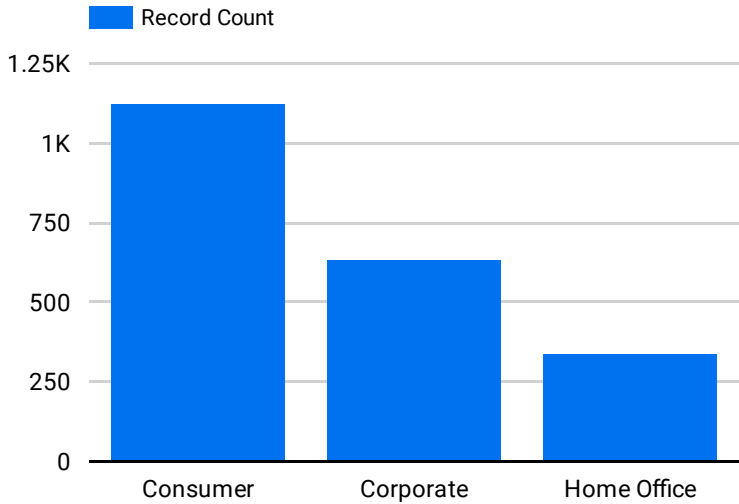
Total Quantity
7,979
↑ 5.2%

Jan 1, 2015 - Dec 31, 2015

State



	Customer N...	Product ID	City	State	Record Co...	AVG Sales ▾	AVG Profit
1.	Christopher M...	OFF-BI-100...	Atlanta	Georgia	1	6,354.95	3,177.48
2.	Harry Marie	TEC-CO-10...	Springfield	Missouri	1	4,899.93	2,302.97
3.	Keith Dawkins	TEC-MA-10...	New York City	New York	1	4,643.8	2,229.02
4.	Quincy Jones	FUR-BO-100...	Burlington	Vermont	1	4,404.9	1,013.13
5.	Joseph Holt	FUR-TA-100...	Concord	North Carolina	1	4,297.64	-1,862.31
6.	Peter Fuller	FUR-BO-100...	New York City	New York	1	4,228.7	158.58
7.	Shirley Daniels	OFF-BI-100...	Midland	Michigan	1	3,812.97	1,906.49
8.	Ellis Ballard	FUR-TA-100...	Seattle	Washington	1	3,393.68	610.86
9.	Fred Hopkins	TEC-CO-10...	Seattle	Washington	1	3,140.02	1,480.47



Overview of Sales Report 2014 - 2017

Segment ▾

