

HR ANALYTICS DASHBOARD



Present Percentage

91.55%

WFH Percentage

11.15%

Sick Leave Percentage

1.08%

April-22

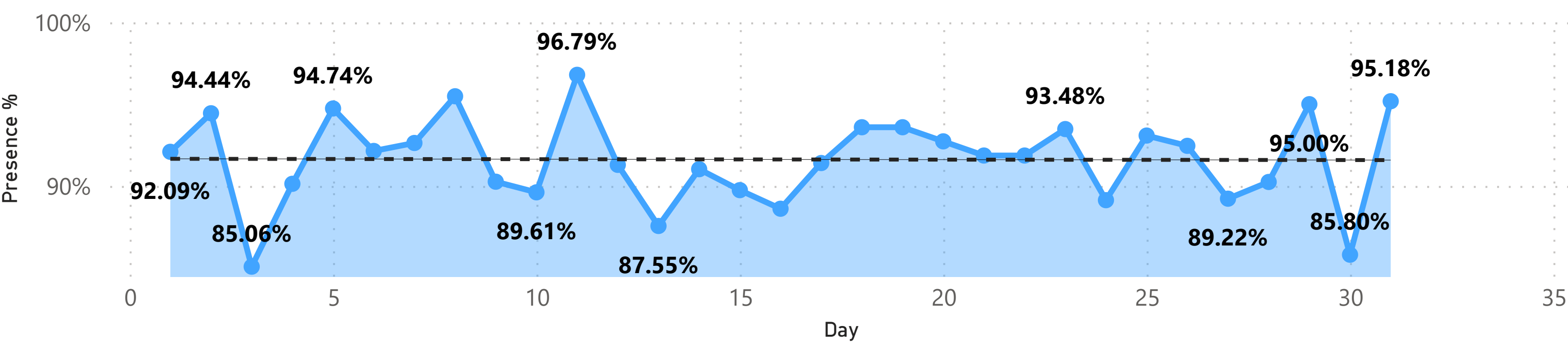
June-22

May-22

Name▲	Presence %	wfh %	SL %
Aditya Walls	93.33%	7.14%	0.00%
Adriel Pace	98.21%	5.45%	0.00%
Adyson Moyer	98.21%	10.91%	0.00%
Alexander Davenport	100.00%	100.00%	0.00%
Alyson Huber	100.00%	0.00%	0.00%
Ana Little	76.36%	0.00%	1.82%
Andrew Cummings	95.24%	40.00%	0.00%
April Ayers	96.43%	0.00%	1.79%
Athena Rios	90.00%	7.41%	0.00%
Ayanna Atkins	58.93%	9.09%	10.71%
Bo Cordova	85.71%	33.33%	1.59%
Boston Morse	96.43%	0.00%	0.00%
Briley Orr	92.86%	5.77%	0.00%
Total	91.55%	11.15%	1.08%

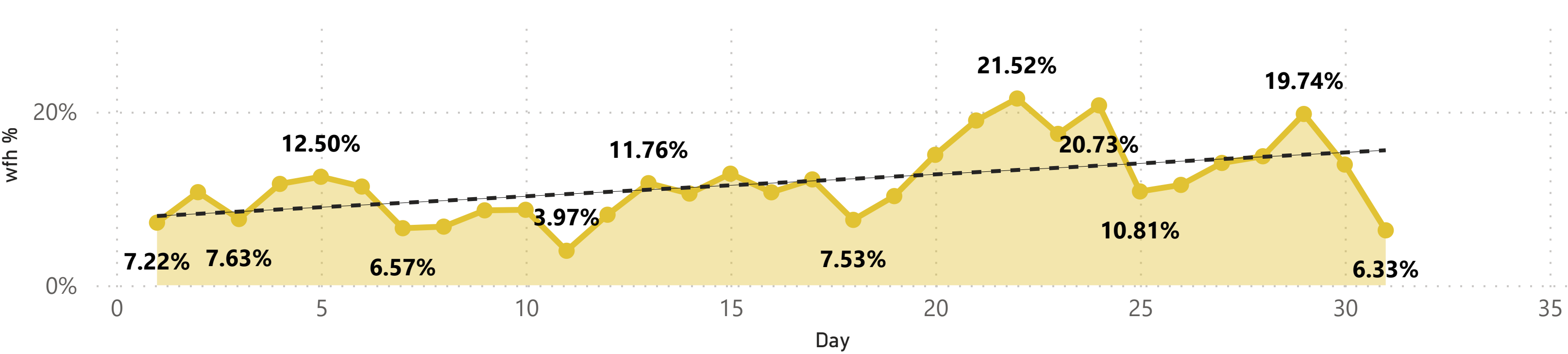
Name▼	1	2	3	4	5	6
Zaiden Wheeler				WO	WO	
Xiomara Ruiz	P	P	P	P	P	P
Will Mahoney	P	P	P	P	P	P
Weston Horton	P	P	P	P	P	P
Tucker Austin	P	P	P	P	P	P
Trystan Ortega	P	LWP	LWP	P	P	P
Tori Shannon	P	P	P	P	P	P
Titus Andersen	P	P	P	P	P	P
Total	HML	HLWP	BL	HPL	HPL	BF

Presence % by Day



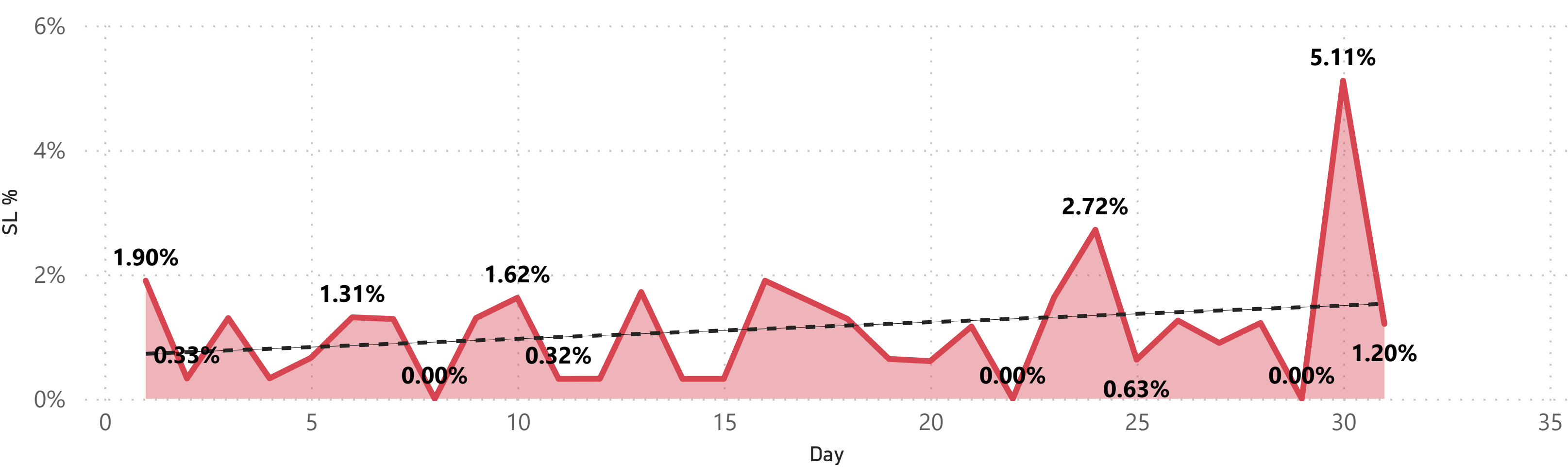
Day	Presence %
Fri	90.08%
Mon	92.66%
Sat	0.00%
Sun	0.00%
Total	91.55%

wfh % by Day



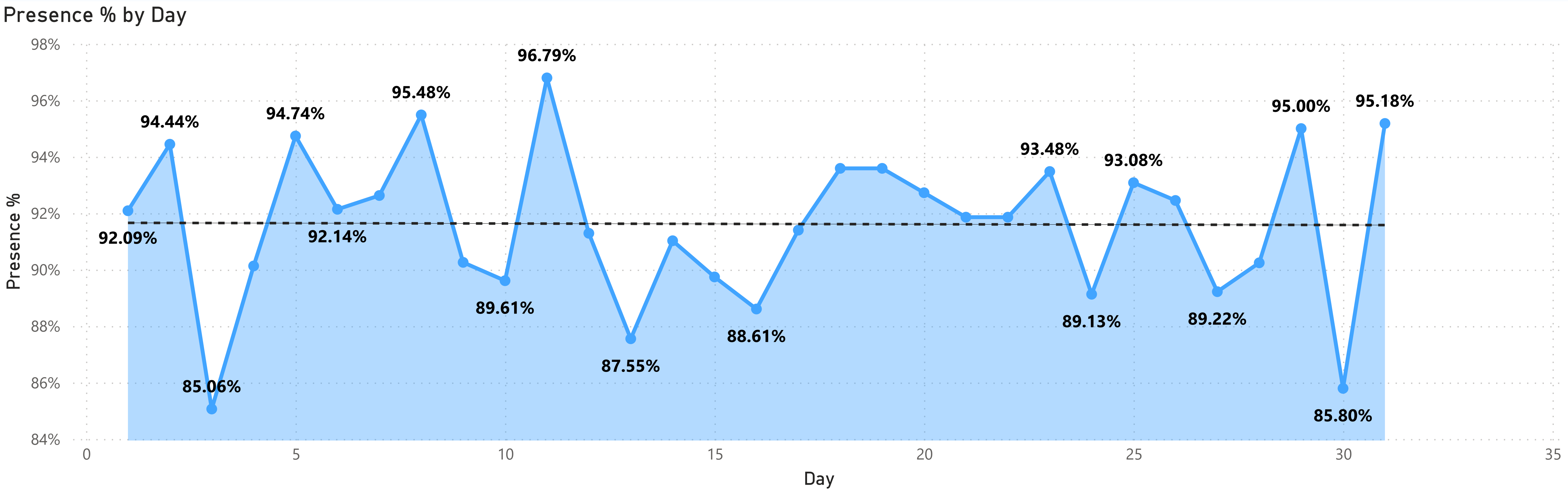
Day	wfh %
Fri	13.83%
Mon	10.01%
Sat	0.00%
Sun	0.00%
Total	11.15%

SL % by Day

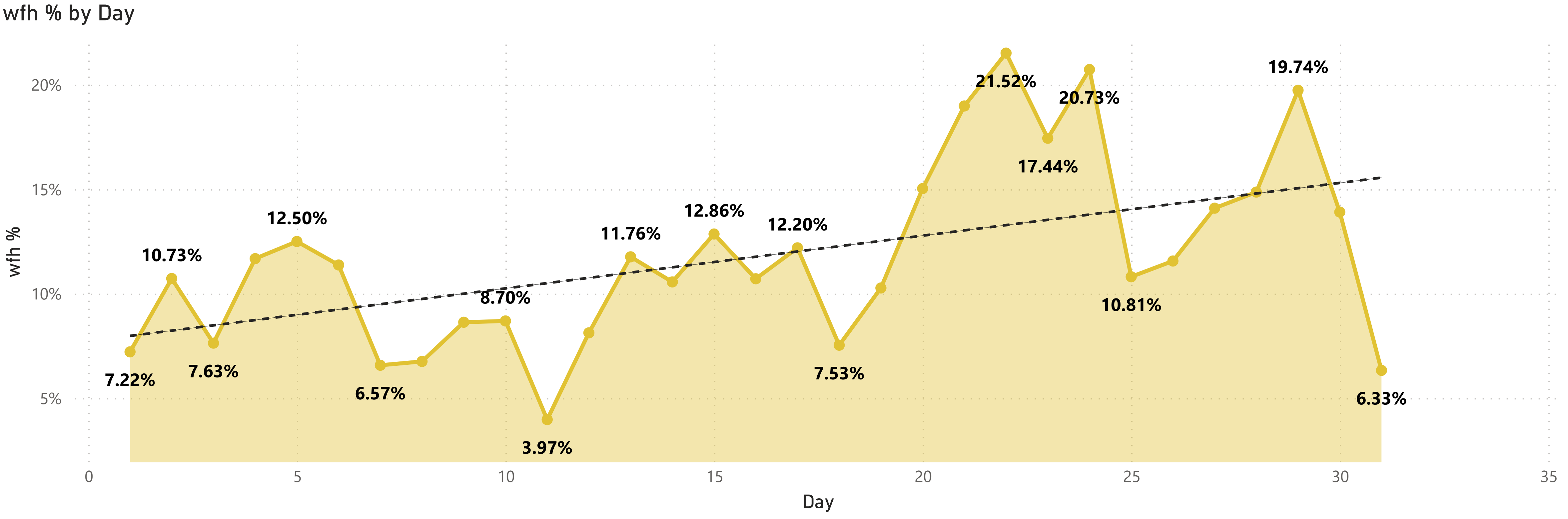


Day	SL %
Mon	1.59%
Tue	1.20%
Thu	1.03%
Wed	0.92%
Total	1.08%

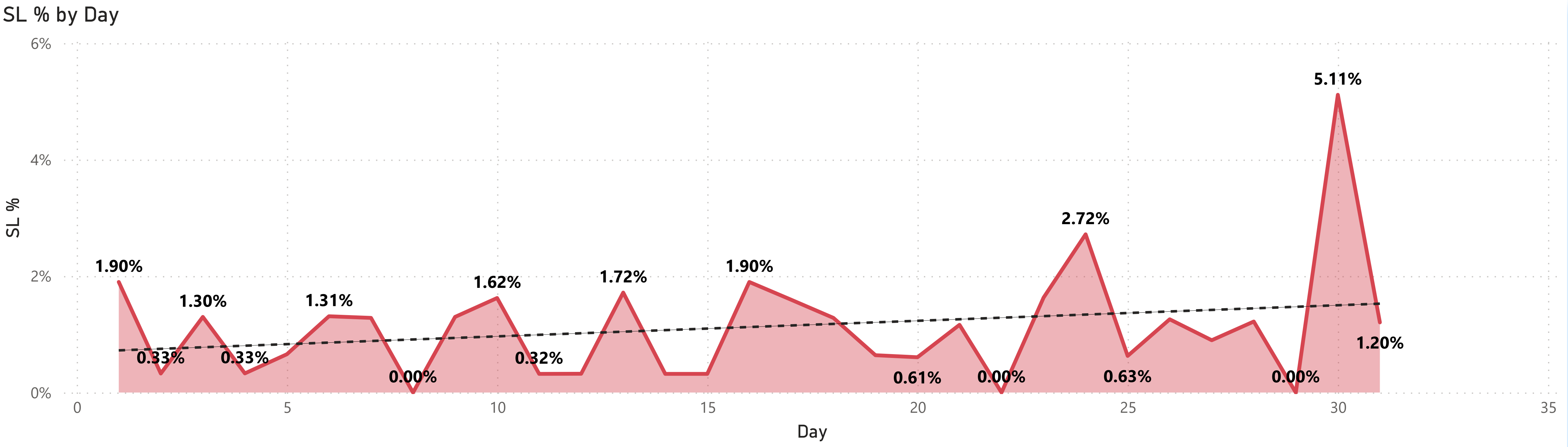
Total Presence %age of Employees as per Date



Total WFH %age of Employees as per Date



Total WFH %age of Employees as per Date



Presence, WFH and Sick Leave %age of Employees on Weekdays

Day▲	Presence %
Fri	90.08%
Mon	92.66%
Sat	0.00%
Sun	0.00%
Thu	90.54%
Tue	92.69%
Wed	91.89%
Total	91.55%

Day▲	wfh %
Sat	0.00%
Sun	0.00%
Tue	9.36%
Wed	9.58%
Mon	10.01%
Thu	12.86%
Fri	13.83%
Total	11.15%

Day▼	SL %
Mon	1.59%
Tue	1.20%
Thu	1.03%
Wed	0.92%
Fri	0.69%
Sat	0.00%
Sun	0.00%
Total	1.08%