



Coffee Shop Sales Dashboard

Year

2021

2022



Month

All



Shop Name

Beach Cafe

Beanery

Brew Cafe

C P Coffee



Coffee House

Delight Café

Espresso

Total Transactions

9971

Total Quantity

14K

Total Revenue

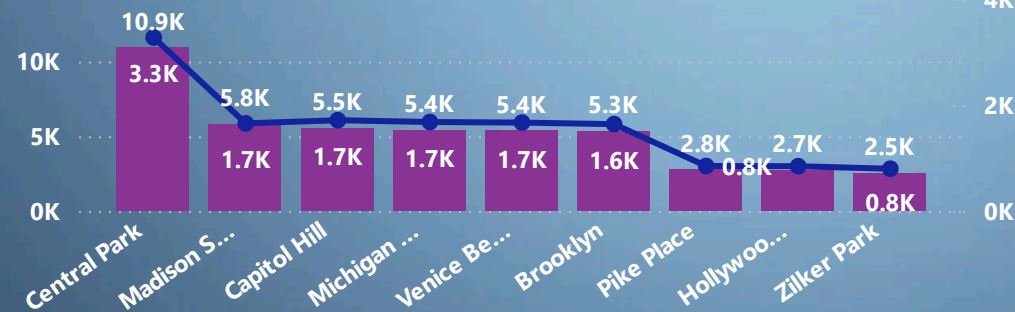
46.37K

Total Profit

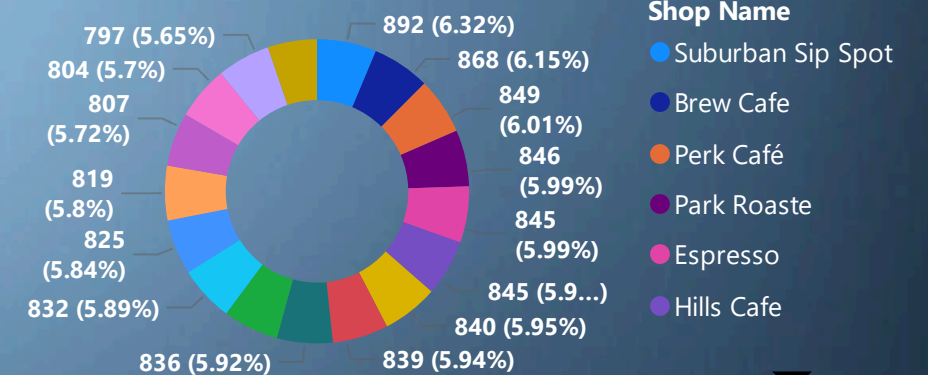
16.23K

REVENUE By QTY SOLD By Branch

Sum of REVENUE Sum of QTY SOLD

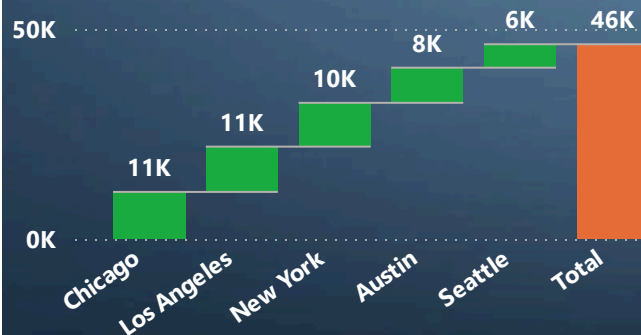


Total QTY SOLD By Shop Name



REVENUE By City

Increase Decrease Total



QTY SOLD By PRODUCT CATEGORY



REVENUE By PRODUCT CATEGORY

