

Sample Super Profit Report

States

- ☐ Alabama
- ☐ Arizona
- ☐ Arkansas
- ☐ California
- ☐ Colorado
- ☐ Connecticut
- ☐ Delaware
- ☐ District of Columbia
- ☐ Florida
- ☐ Georgia
- ☐ Idaho
- ☐ Illinois
- ☐ Indiana
- ☐ Iowa
- ☐ Kansas
- ☐ Kentucky
- ☐ Louisiana
- ☐ Maine
- ☐ Maryland
- ☐ Massachusetts
- ☐ Michigan
- ☐ Minnesota
- ☐ Mississippi
- ☐ Missouri
- ☐ Montana
- ☐ Nebraska
- ☐ Nevada
- ☐ New Hampshire
- ☐ New Jersey
- ☐ New Mexico
- ☐ New York

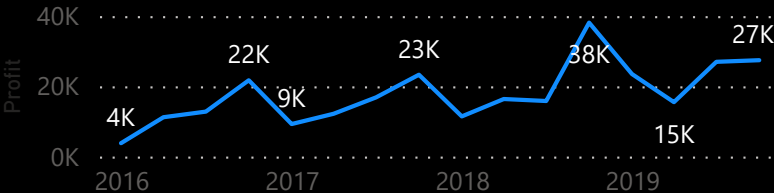
2.30M

Sales

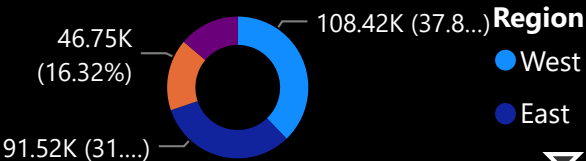
286.40K

Profit

Profit by Year and Quarter



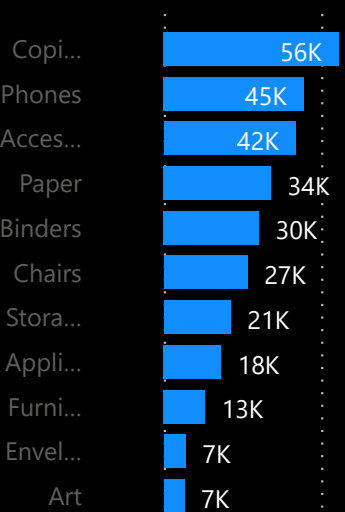
Profit by Region



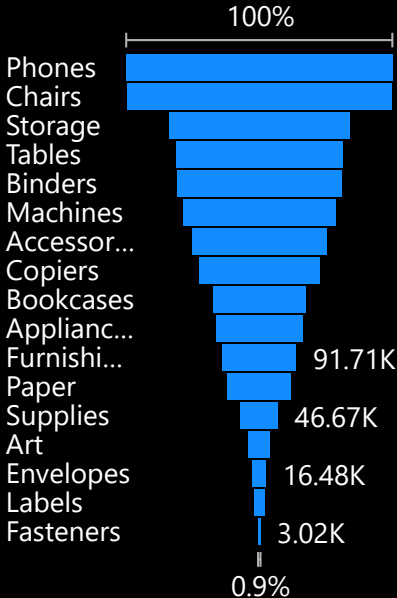
Sales by Sub-Category

Sub-Category	Region	Sales	Profit	Quantity	Profit_Margin
Envelope s	West	4,118.10	1,908.76	227	0.46
Paper	West	26,663.72	12,119.24	1702	0.45
Labels	West	5,078.73	2,303.12	480	0.45
Paper	East	20,172.60	9,015.37	1400	0.45
Labels	South	2,353.18	1,040.77	216	0.44
Envelope	South	3,345.5	1,465.	206	0.44
Total		2,297,200.86	286,397.02	37873	0.12

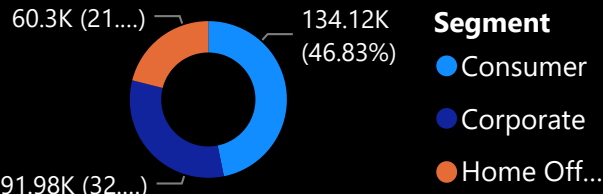
Profit by Sub-Category



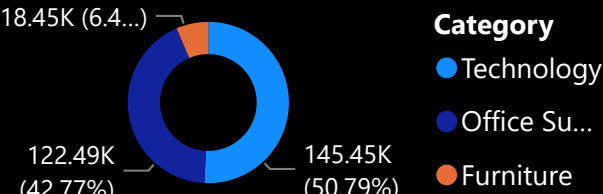
Sales by Sub-Category



Profit by Segment



Profit by Category



Target Profit Margin



State

Indiana

Region

Central

City



Sales and Profit_Margin by State and Region

