



blinkit

India's Last Minute App



Filter Panel

Outlet Location Type

- ☐ Tier 1
- ☐ Tier 2
- ☐ Tier 3

Outlet Size

- ☐ High
- ☐ Medium
- ☐ Small

Item Type

- ☐ Select all
- ☐ Baking Goods
- ☐ Breads
- ☐ Breakfast
- ☐ Canned
- ☐ Dairy
- ☐ Frozen Foods
- ☐ Fruits and Vegetables



\$1.20M

TOTAL SALES



\$141

AVG SALES



8523

No. OF ITEMS



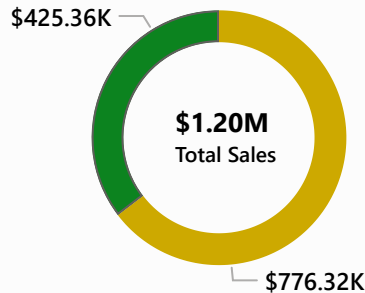
3.9

AVG RATING



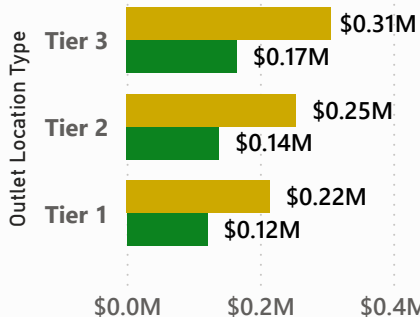
FAT CONTENT

Low Fat Regular

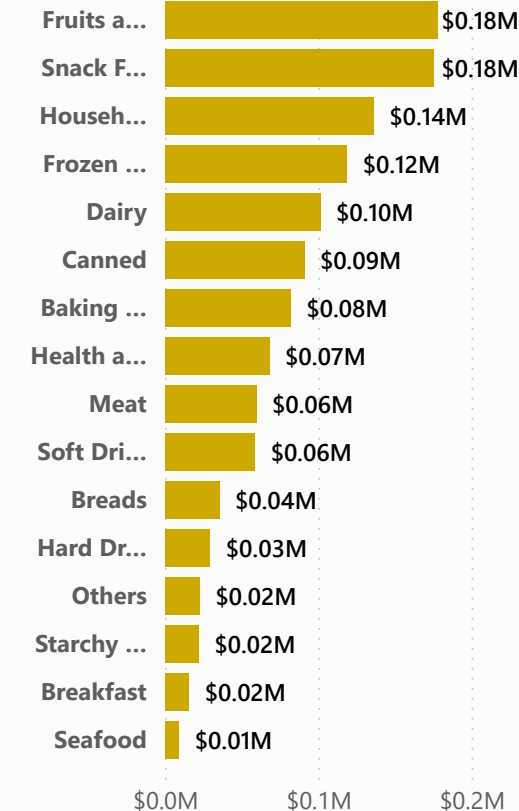


FAT BY OUTLET

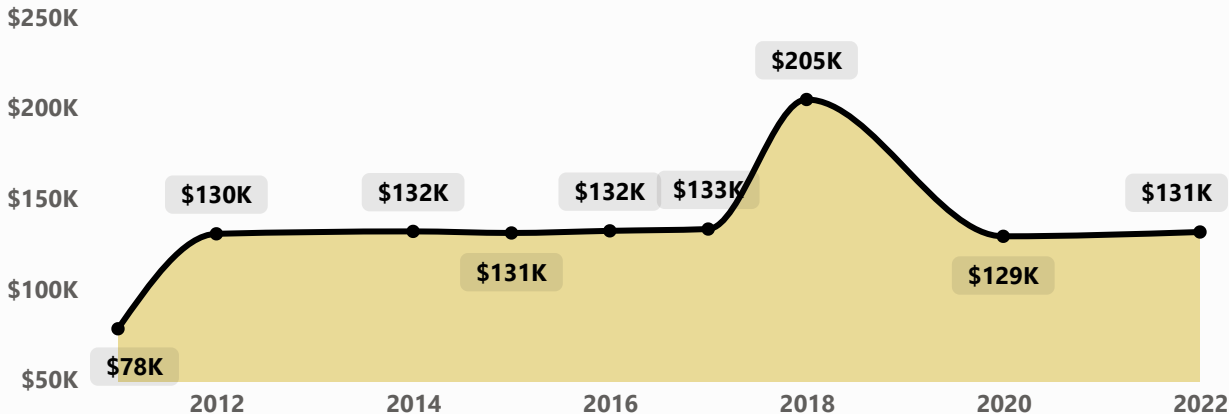
Low Fat Regular



ITEM TYPE

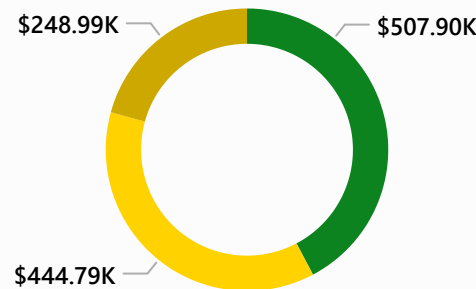


OUTLET ESTABLISHMENT

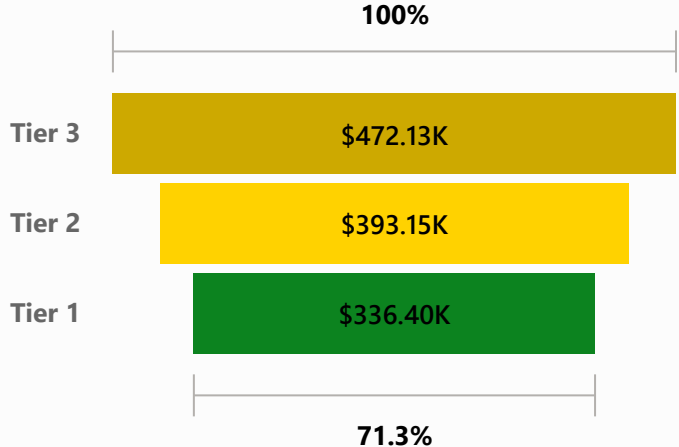


OUTLET SIZE

Medium Small High



OUTLET LOCATION



OUTLET TYPE

Outlet Type	Total Sales	Avg Sales	No. of Items	Avg Rating	Item Visibility
Grocery Store	\$151.94K	\$140.29	1083	3.93	0.10
Supermarket Type2	\$131.48K	\$141.68	928	3.93	0.06
Supermarket Type1	\$787.55K	\$141.21	5577	3.92	0.06
Supermarket Type3	\$130.71K	\$139.80	935	3.91	0.06