

COCA-COLA PRODUCT SALES ANALYSIS | 2022

welcome user 

- Coca-Cola
- Dasani Water
- Diet Coke
- Fanta
- Powerade
- Sprite

Month Name

All

Day Name

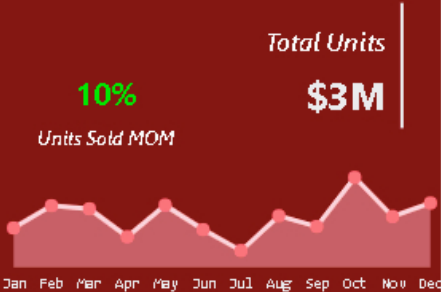
All

Retailer

All


Diet Coke

Price Per Product : \$0.46

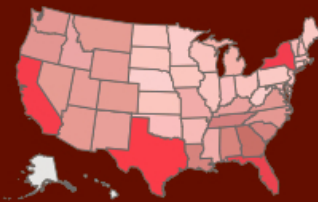


Diet Coke was sold a total 624 times and made a profit of \$4,73,865 during the month of Apr.

Total Units Sold by Beverage Brand



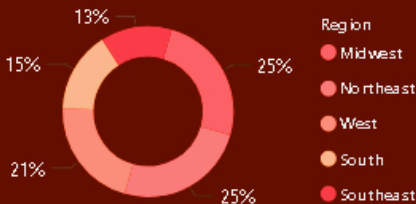
Total Sales by State



Total Units Sold by Region



Transaction Count by Region



Operating Profit by Month Name by Month Name



COCA-COLA PRODUCT SALES ANALYSIS | 2022

welcome user 

- Coca-Cola
- Dasani Water
- Diet Coke
- Fanta
- Powerade
- Sprite

Month Name

▼

All

▼

Day Name

▼

All

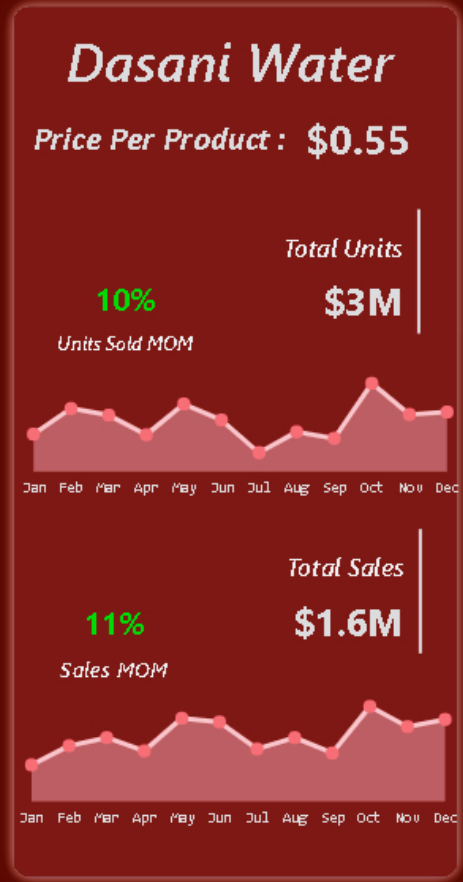
▼

Retailer

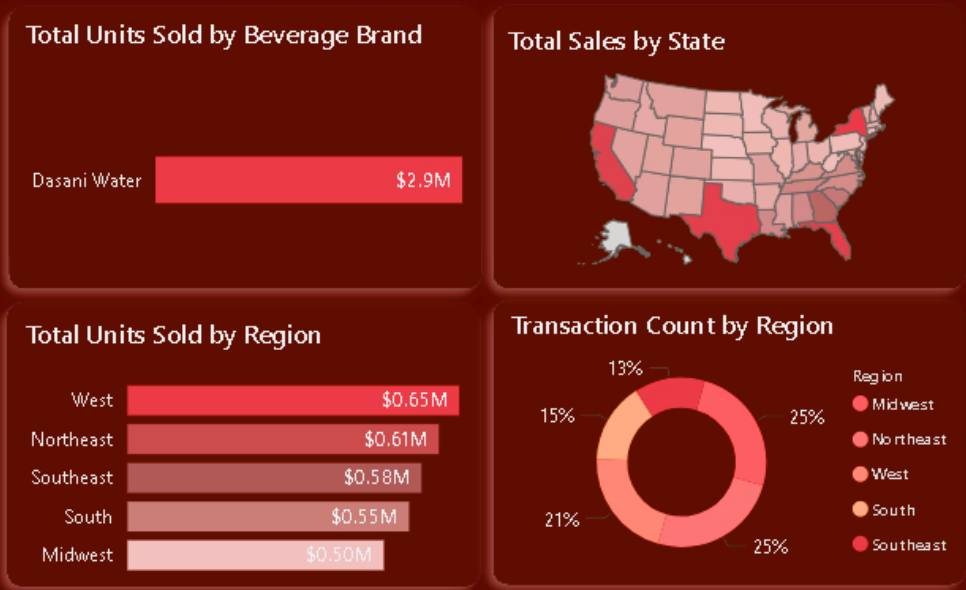
▼

All

▼







Dasani Water was sold a total 624 times and made a profit of \$6,18,682 during the month of Apr.





COCA-COLA PRODUCT SALES ANALYSIS | 2022

- Coca-Cola
- Dasani Water
- Diet Coke
- Fanta
- Powerade
- Sprite

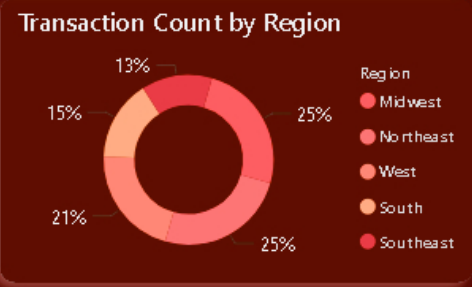
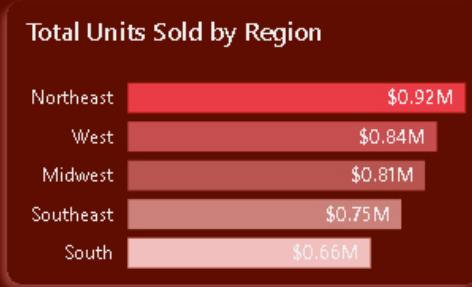
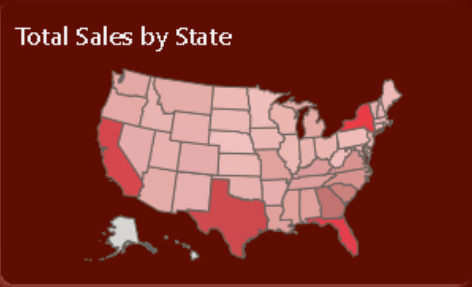
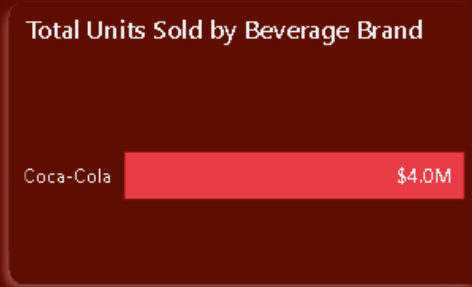
Month Name All 

Day Name All 

Retailer All 



Coca-Cola was sold a total 624 times and made a profit of \$7,67,550 during the month of Apr.



COCA-COLA PRODUCT SALES ANALYSIS | 2022

welcome user



Coca-Cola

Dasani Water

Diet Coke

Fanta

Powerade

Sprite

Month Name

Day Name

Retailer

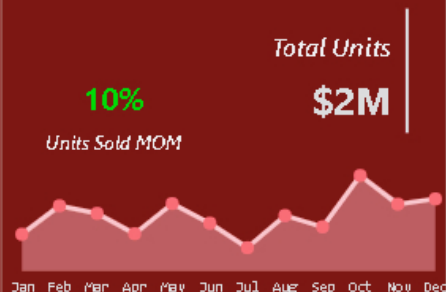
All

All

All

Fanta

Price Per Product : \$0.43

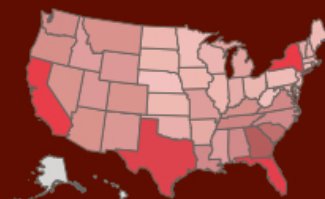


Fanta was sold a total 624 times and made a profit of **\$3,55,722** during the month of **Apr**.

Total Units Sold by Beverage Brand

Fanta \$2.1M

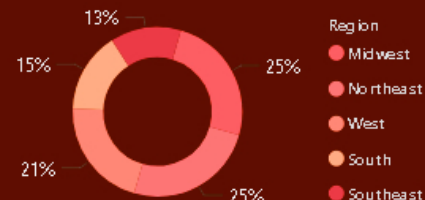
Total Sales by State



Total Units Sold by Region



Transaction Count by Region



Operating Profit by Month Name by Month Name



COCA-COLA PRODUCT SALES ANALYSIS | 2022

welcome user



Coca-Cola

Dasani Water

Diet Coke

Fanta

Powerade

Sprite

Month Name

Day Name

Retailer

All

All

All

Powerade

Price Per Product : \$0.54

Total Units

\$2M

11%

Units Sold MOM

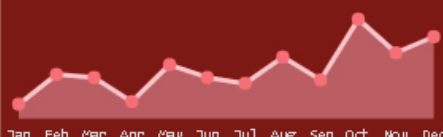


Total Sales

\$1.1M

12%

Sales MOM

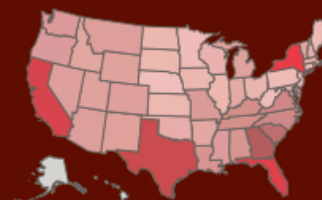


Powerade was sold a total 624 times and made a profit of **\$4,16,477** during the month of **Apr**.


Total Units Sold by Beverage Brand

Powerade \$2.0M

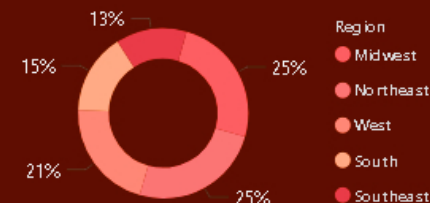
Total Sales by State



Total Units Sold by Region



Transaction Count by Region



Operating Profit by Month Name by Month Name



COCA-COLA PRODUCT SALES ANALYSIS | 2022

welcome user 

- Coca-Cola
- Dasani Water
- Diet Coke
- Fanta
- Powerade
- Sprite

Month Name

All

Day Name

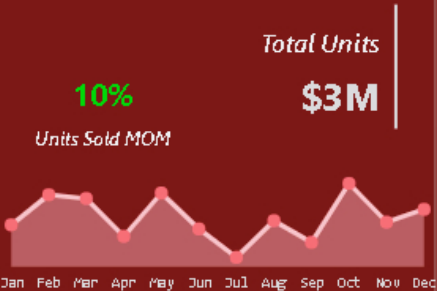
All

Retailer

All

Sprite

Price Per Product : \$0.42

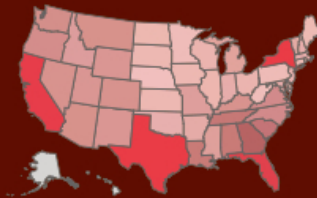


Sprite was sold a total 624 times and made a profit of \$4,09,132 during the month of Apr.

Total Units Sold by Beverage Brand

Sprite \$2.6M

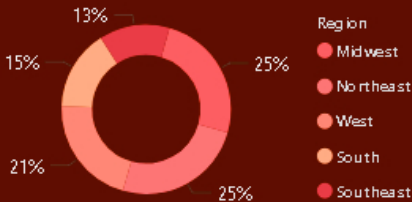
Total Sales by State



Total Units Sold by Region

West	\$0.66M
South	\$0.52M
Southeast	\$0.51M
Northeast	\$0.50M
Midwest	\$0.40M

Transaction Count by Region



Operating Profit by Month Name by Month Name

