

MOVIES REVENUE ANALYSIS (2006-2016)

Year

All

Genre

All

Director

All

Movies Count

924

Revenue (Billions)

83

Avg Movie Runtime

114

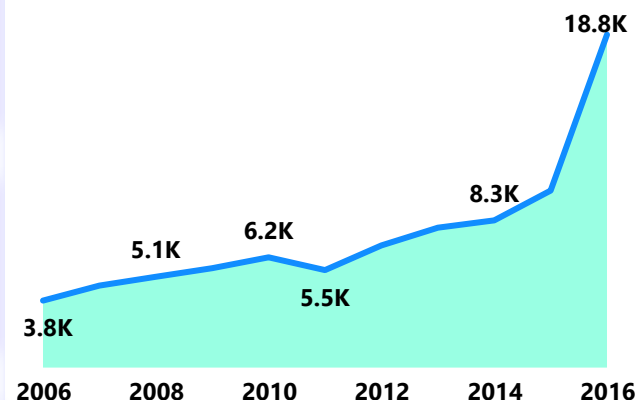
Avg Rating

6.74

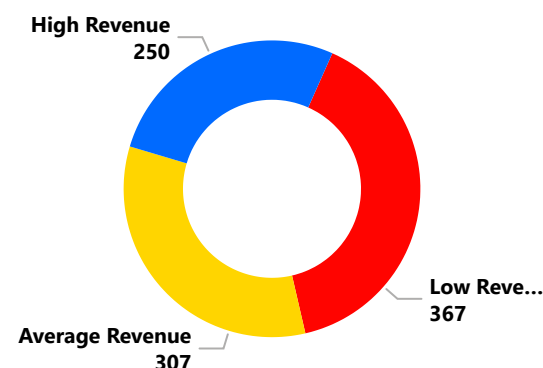
Avg Metascore

59

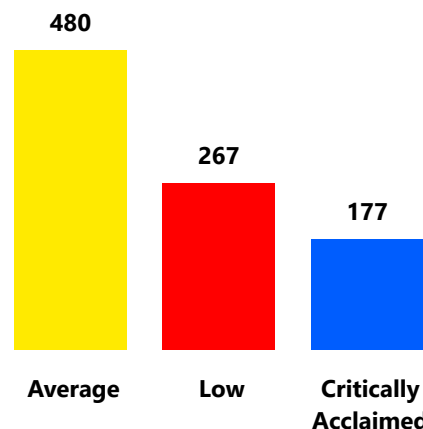
Revenue (Millions) by Year



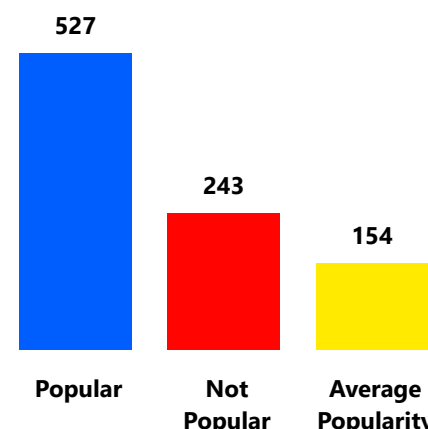
Movie Count by Revenue Category



Movie Count by Reviews



Movie Count by Popularity



Director's Performance

Director	Revenue (Millions)	Movie Count	Rating
J.J. Abrams	1,683.45	5	37.90
David Yates	1,630.51	6	44.60
Christopher Nolan	1,515.09	5	43.40
Michael Bay	1,421.32	6	38.90
Francis Lawrence	1,299.81	4	28.10
Joss Whedon	1,082.27	2	15.50
Jon Favreau	1,025.60	4	29.70
Zack Snyder	975.74	5	35.20
Peter Jackson	860.45	4	29.90
Gore Verbinski	829.82	4	27.40
Justin Lin	824.79	5	34.10
Andrew Stanton	783.16	3	22.40
James Cameron	760.51	1	7.80
Garth Edwards	732.83	2	14.30
Total	82,936.15	924	6,227.50

Yearly Data

Year	Revenue (Millions)	Rating	Metascore
2016	18,833.93	1,734.80	15,600.00
2015	10,012.24	739.60	6,310.00
2014	8,327.53	629.50	5,286.00
2013	7,913.73	565.20	4,898.00
2012	6,909.66	428.00	3,778.00
2010	6,237.31	370.30	3,241.00
2009	5,623.31	329.40	2,703.00
2011	5,514.68	419.40	3,757.00
2008	5,135.85	332.00	2,791.00
2007	4,637.99	372.40	3,345.00
2006	3,789.92	306.90	2,752.00
Total	82,936.15	6,227.50	54,461.00

TOP MOVIES & DIRECTORS

Year-wise Highest Grossing Movie

Year	First Title	Director	Genre	Revenue (Millions)	Runtime (Minutes)	Rating	Metascore	First Reviews
2006	Pirates of the Caribbean: Dead Man's Chest	Gore Verbinski	Action,Adventure,Fantasy	423.03	151	7.30	53.00	Average
2007	Spider-Man 3	Sam Raimi	Action,Adventure	336.53	139	6.20	59.00	Average
2008	The Dark Knight	Christopher Nolan	Action,Crime,Drama	533.32	152	9.00	82.00	Critically Acclaimed
2009	Avatar	James Cameron	Action,Adventure,Fantasy	760.51	162	7.80	83.00	Critically Acclaimed
2010	Toy Story 3	Lee Unkrich	Animation,Adventure,Comedy	414.98	103	8.30	92.00	Critically Acclaimed
2011	Harry Potter and the Deathly Hallows: Part 2	David Yates	Adventure,Drama,Fantasy	380.96	130	8.10	87.00	Critically Acclaimed
2012	The Avengers	Joss Whedon	Action,Sci-Fi	623.28	143	8.10	69.00	Average
2013	The Hunger Games: Catching Fire	Francis Lawrence	Action,Adventure,Mystery	424.65	146	7.60	76.00	Critically Acclaimed
2014	American Sniper	Clint Eastwood	Action,Biography,Drama	350.12	133	7.30	72.00	Average
2015	Star Wars: Episode VII - The Force Awakens	J.J. Abrams	Action,Adventure,Fantasy	936.63	136	8.10	81.00	Critically Acclaimed
2016	Rogue One	Gareth Edwards	Action,Adventure,Sci-Fi	532.17	133	7.90	65.00	Average

Top 10 Director

Director	Movie Count	Revenue (Millions)	Rating	Runtime (Minutes)	Metascore	Total Votes
☐ J.J. Abrams						
☒ Star Wars: Episode VII - The Force Awakens	1	936.63	8.10	136	81.00	661608
☒ Star Trek	1	257.70	8.00	127	82.00	526324
☒ Star Trek Into Darkness	1	228.76	7.80	132	72.00	417663
☒ Mission: Impossible III	1	133.38	6.90	126	66.00	270429
☒ Super 8	1	126.98	7.10	112	72.00	298913
☒ David Yates	6	1,630.51	44.60	810	411.00	2033854
☒ Christopher Nolan	5	1,515.09	43.40	763	374.00	6559085
☒ Michael Bay	6	1,421.32	38.90	886	263.00	1706531
☒ Francis Lawrence	4	1,299.81	28.10	507	270.00	1625649
☒ Joss Whedon	2	1,082.27	15.50	284	135.00	1562483
☒ Jon Favreau	4	1,025.60	29.70	470	281.00	1644598
☒ Zack Snyder	5	975.74	35.20	683	240.00	2301544
☒ Peter Jackson	4	860.45	29.90	609	225.00	1698695
☒ Gore Verbinski	4	829.82	27.40	616	209.00	1253896