

HR ANALYTICS DASHBOARD

Human Resources

Research &
Development

Sales

Count of Values

1470

Attrition

237

AttritionRate

0.16

Avg Age

37

Avg Salary

6.5K

Avg Years

7.0

Attrition by Age

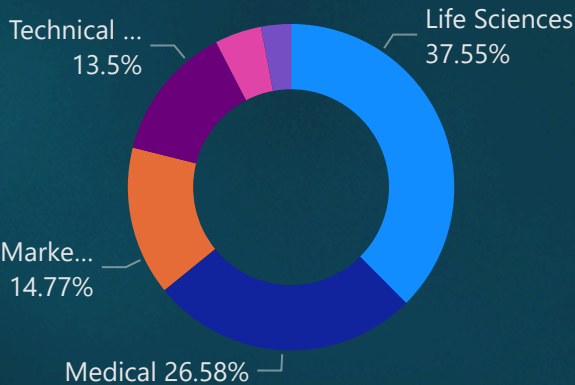
Male

140

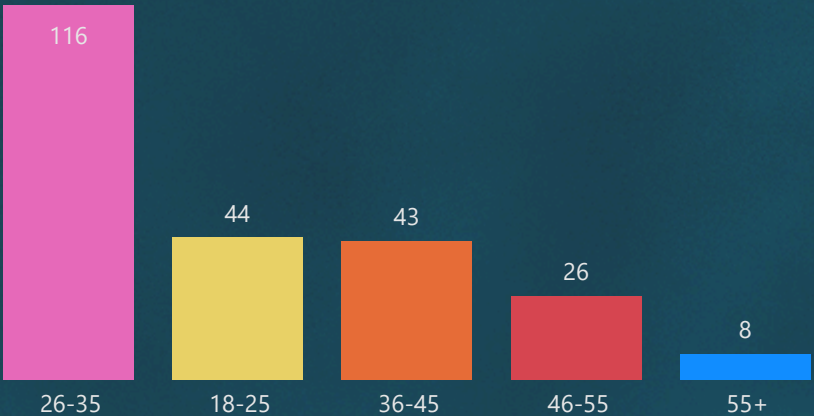
Female

79

Attrition by Education



Attrition by Age

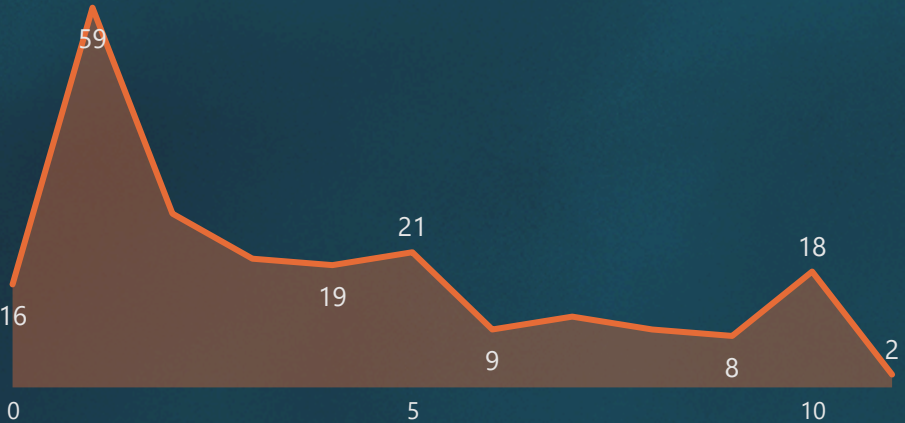


JobRole	1	2	3	4	Total
Healthcare Representative	2	2	1	4	9
Human Resources	5	2	3	2	12
Laboratory Technician	20	8	21	13	62
Manager	1	2	1	1	5
Manufacturing Director	2	2	4	2	10
Research Director	0	1	1	0	2
Research Scientist	13	10	15	9	47
Sales Executive	16	9	18	14	57
Sales Representative	7	10	9	7	33
Total	66	46	73	52	237

Attrition by Salary Slab



Attrition by Years At Company



Attrition by Job Role

