

Credit Card Transaction Report

Q4

Q3

Q2

Q1

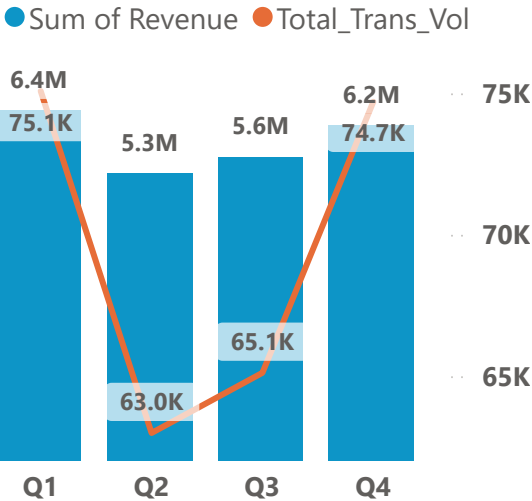
M

F

Week_Sta...

All

Revenue Total Transaction



23.44M

Total Revenue

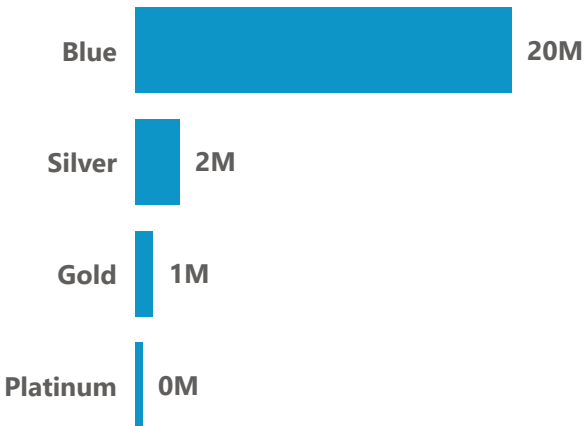
19M

Total Transaction

3.32M

Total Interest

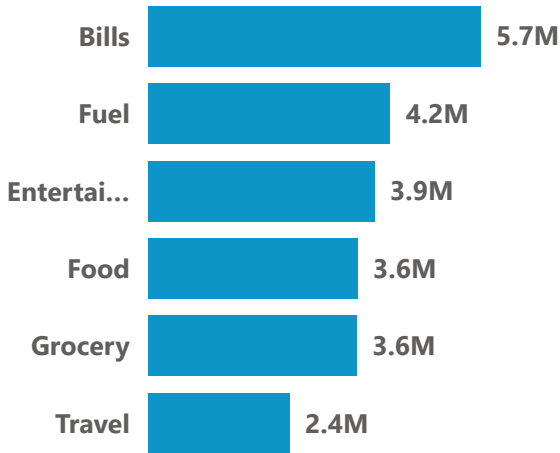
Revenue by Card_Category



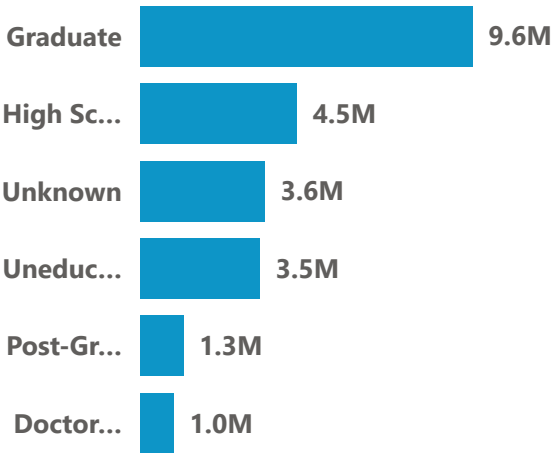
Card_Category Sum of Revenue Total_Trans_Amt Interest_Earned

| | | | |
|----------|---------------|----------|--------------|
| Blue | 19,807,514.79 | 15878707 | 2,784,152.79 |
| Silver | 2,329,192.51 | 1912200 | 340,152.51 |
| Gold | 934,131.82 | 767362 | 144,414.82 |
| Platinum | 372,170.93 | 317961 | 47,529.93 |
| Total | 23,443,010.05 | 18876230 | 3,316,250.05 |

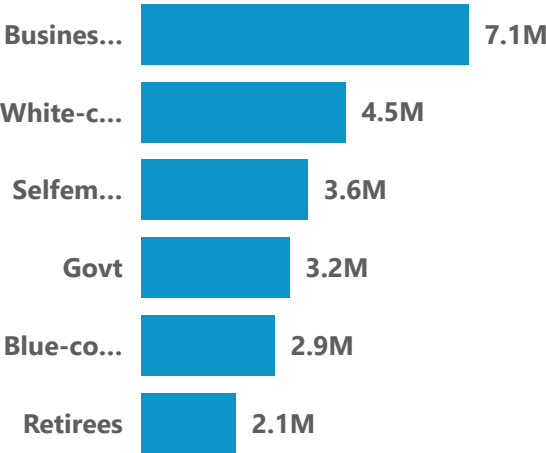
Revenue by Expenditure Type



Revenue by Education_Level



Revenue by Customer_Job



Revenue by Use Chip

