

Power BI Dashboard Report

M S Dhoni ODI Performance Index Dashboard

Dashboard Analysis Questions:

Problem 1: Analysis of MS Dhoni's top 5 ground performance in a year 2008?

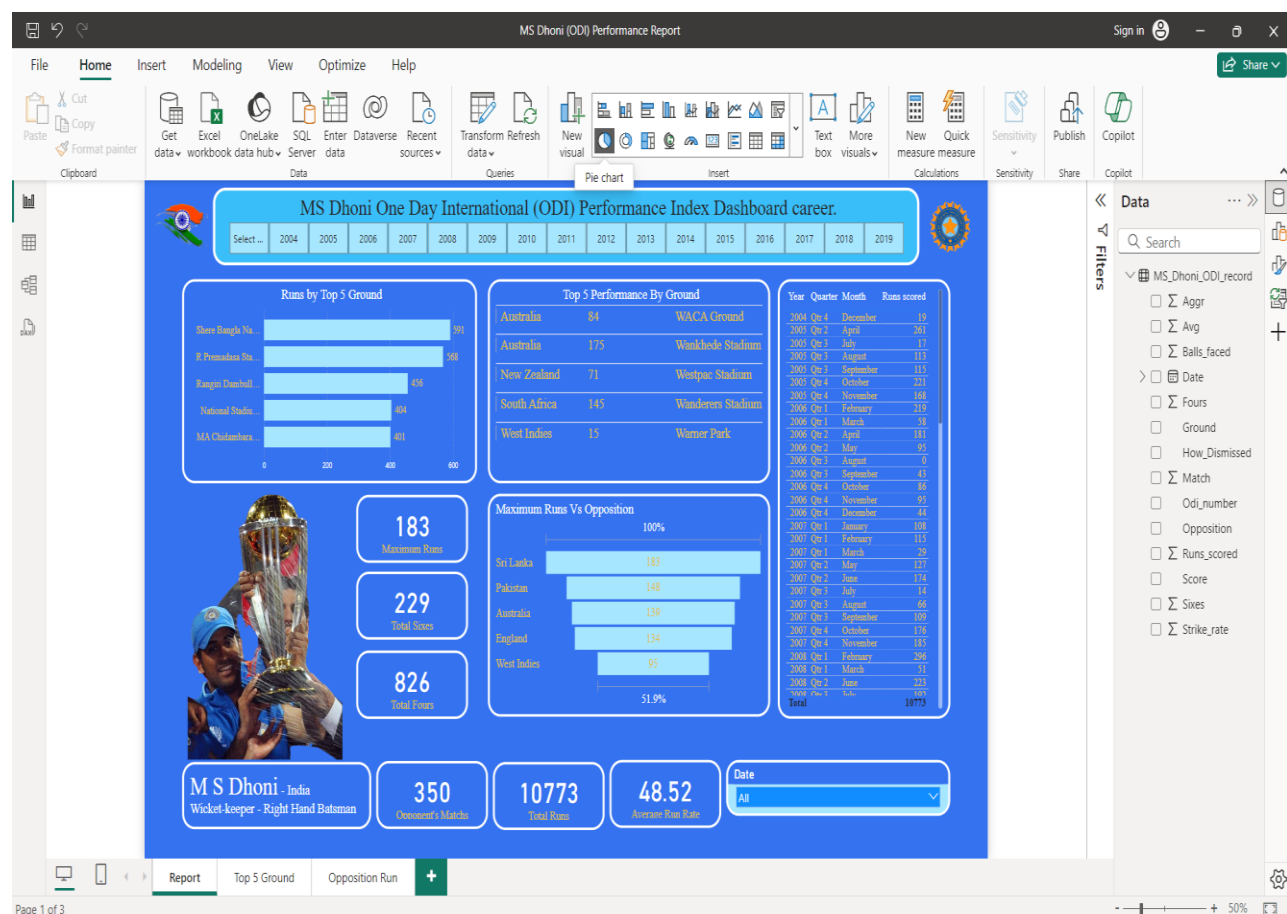
Problem 2: Analyze MS Dhoni's batting performance data and display exceptional monthly and quarterly performances throughout the year.

Problem 3: In which opposition team did MS Dhoni have the top 5 batting performances in 2013?

Problem 4: How many cricket matches did MS Dhoni play for India in 2008, 2011, 2013, 2017, and 2018?

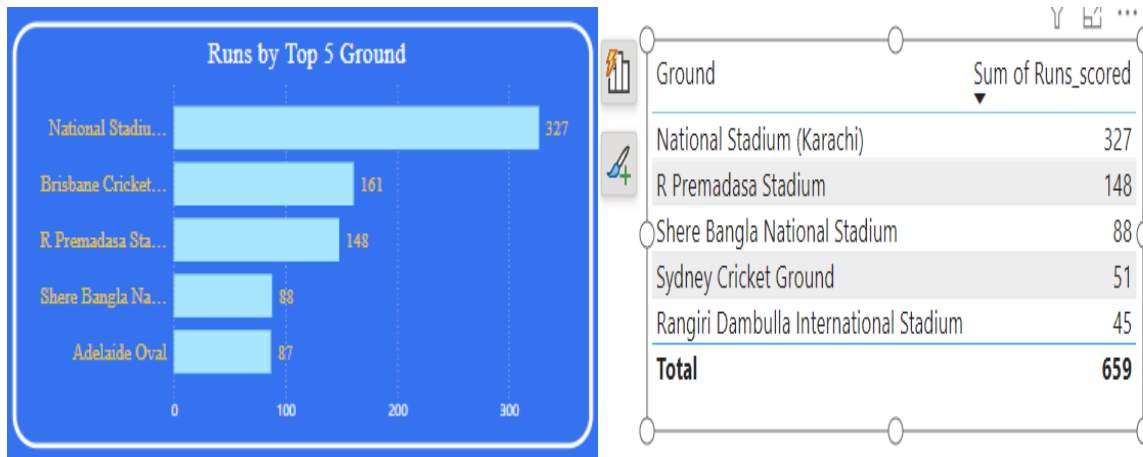
Problem 5: Show the records of MS Dhoni's maximum runs, total sixes, total fours, opponents matched, total runs, and average run rate.

Dashboard Output:



Problem 1: Analysis of MS Dhoni's top 5 ground performance in a year 2008?

Problem Output 1: Runs By Top 5 Grounds



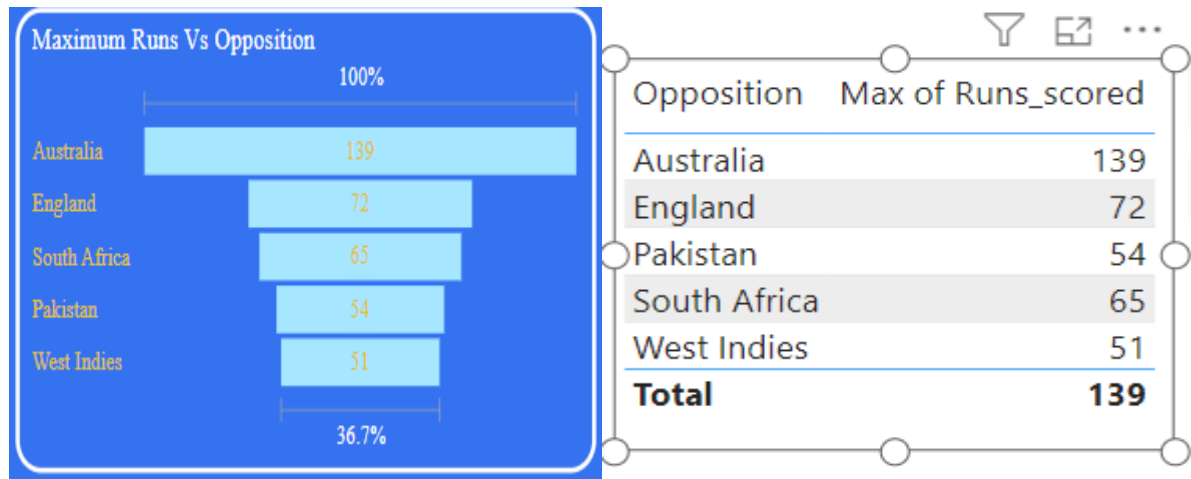
Problem 2: Analyze MS Dhoni's batting performance data and display exceptional monthly and quarterly performances throughout the year.

Problem Output 2: Performance by Monthly & Quarterly

Year	Quarter	Month	Runs scored
2004	Qtr 4	December	19
2005	Qtr 2	April	261
2005	Qtr 3	July	17
2005	Qtr 3	August	113
2005	Qtr 3	September	115
2005	Qtr 4	October	221
2005	Qtr 4	November	168
2006	Qtr 1	February	219
2006	Qtr 1	March	58
2006	Qtr 2	April	181
2006	Qtr 2	May	95
2006	Qtr 3	August	0
2006	Qtr 3	September	43
2006	Qtr 4	October	86
2006	Qtr 4	November	95
2006	Qtr 4	December	44
2007	Qtr 1	January	108
2007	Qtr 1	February	115
2007	Qtr 1	March	29
2007	Qtr 2	May	127
2007	Qtr 2	June	174
2007	Qtr 3	July	14
2007	Qtr 3	August	66
2007	Qtr 3	September	109
2007	Qtr 4	October	176
2007	Qtr 4	November	185
2008	Qtr 1	February	296
2008	Qtr 1	March	51
2008	Qtr 2	June	223
2008	Qtr 3	July	103
Total			10773

Problem 3: In which opposition team did MS Dhoni have the top 5 batting performances in 2013?

Problem Output 3: Maximum Runs Vs Opponent Team in the Year 2013



Problem 4: How many cricket matches did MS Dhoni play for India in 2008, 2011, 2013, 2017, and 2018?

Problem Output 4: Total number of Match in the year

2008: Opponent's Match's = 29

2011: Opponent's Match's = 24

2013: Opponent's Match's = 26

2017: Opponent's Match's = 29

2018: Opponent's Match's = 20

Problem 5: Show the records of MS Dhoni's maximum runs, total sixes, total fours, opponents matched, total runs, and average run rate.

Problem Output 5: Maximum Runs, Total Sixes, Total Fours, Opponents Matched, Total Runs, And Average Run Rate.



Power BI Dashboard Preview:

