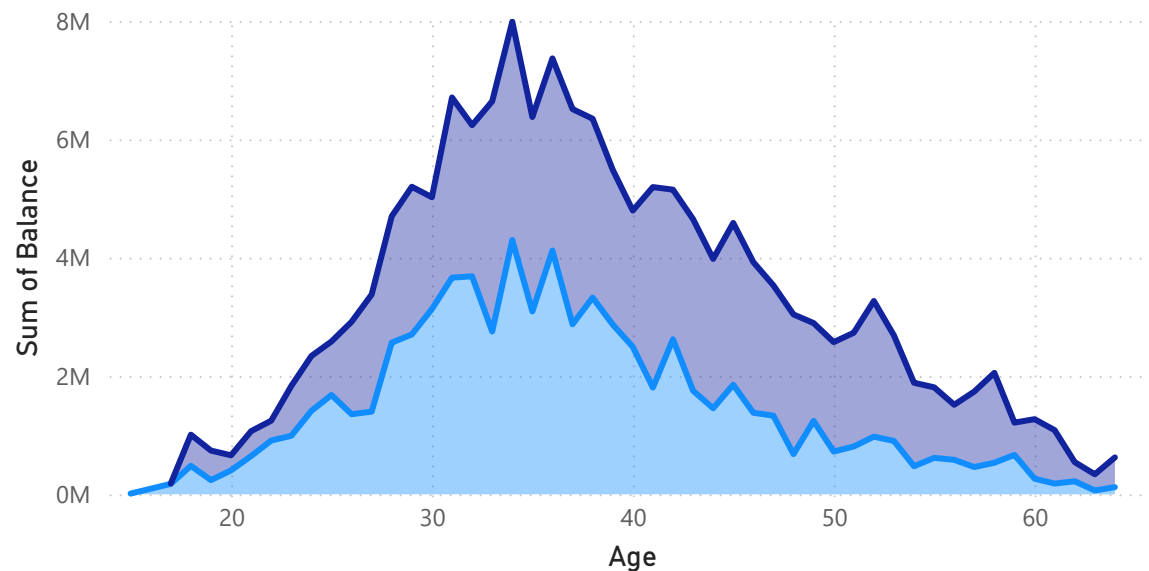
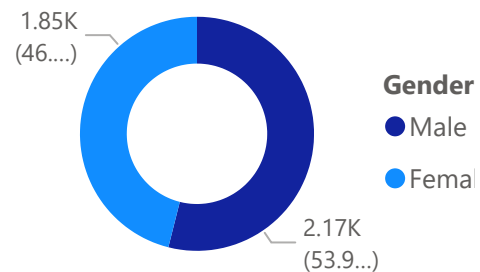


Sum of Balance by Age and Gender

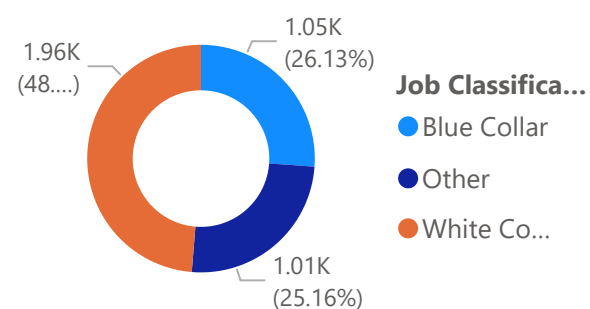
Gender ● Female ● Male



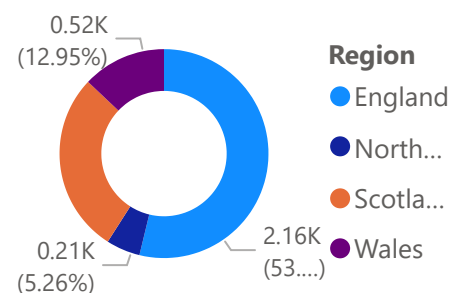
Count of Gender by Gender



Count of Customer ID by Job Classification



Count of Customer ID by Region



Customer ID	Total balance
100001320	11.52
400000075	21.03
200000775	69.01
400002046	69.78
300003468	77.46
300003497	96.26
100003885	98.68
100001419	114.69
400002278	133.75
100002735	134.94
100000297	152.91
100003882	168.18
200003843	177.28
200004013	239.45
200001282	242.49
100000080	245.46
100003558	251.67
100002750	267.38
100003397	279.01
100000378	311.26
100003236	339.23
Total	15,96,22,523.37

Total Customer Balance with bank

159.62M

Total balance

Most Balanced By Region

England

First Region

Most Balanced By Gender

Female

First Gender

Most balance By Job

Blue Collar

First Job Classification