

# Credit Card Transaction Report

Q4

Q3

Q2

Q1

week\_start\_date

All

F

M

Revenue

57M

Total Interest

8.0M

Transaction  
Count

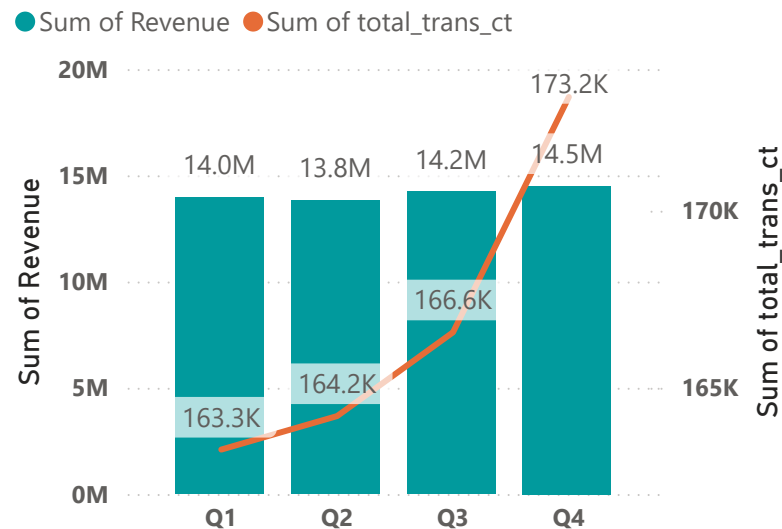
667K

Transaction  
Amount

46M

card_category	Sum of Revenue	Sum of total_trans_amt	Sum of interest_earned
Blue	47188612	37840749	6614173
Silver	5659109	4647596	821923
Gold	2533682	2091362	384755
Platinum	1135608	953314	161629
Total	56517011	45533021	7982480

QTR Revenue and total trans count



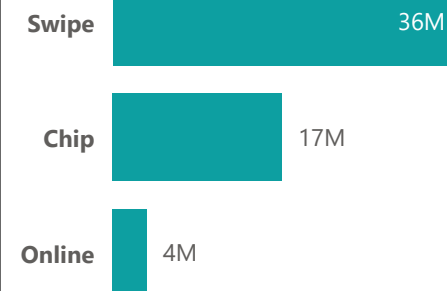
Income Group

Low

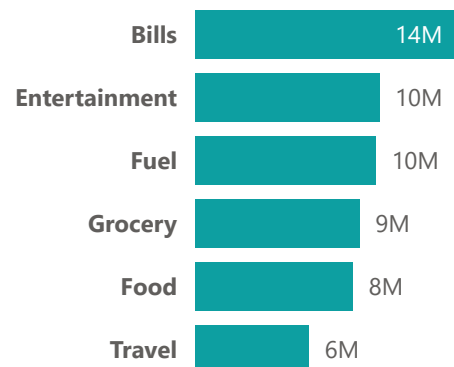
Med

High

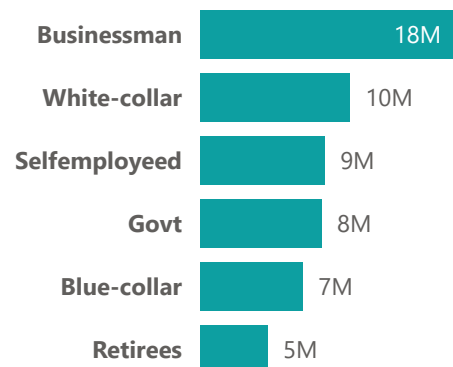
Revenue by Card type



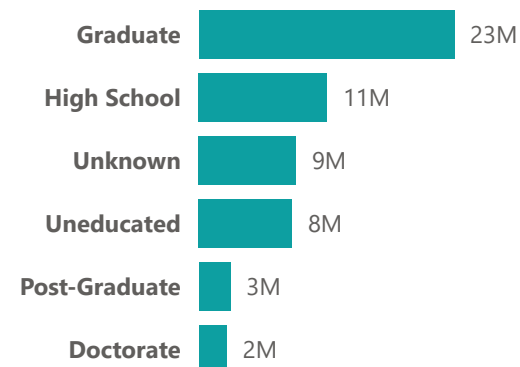
Revenue by Expenditure type



Revenue by Occupation type



Revenue by Education



Revenue by Card type

