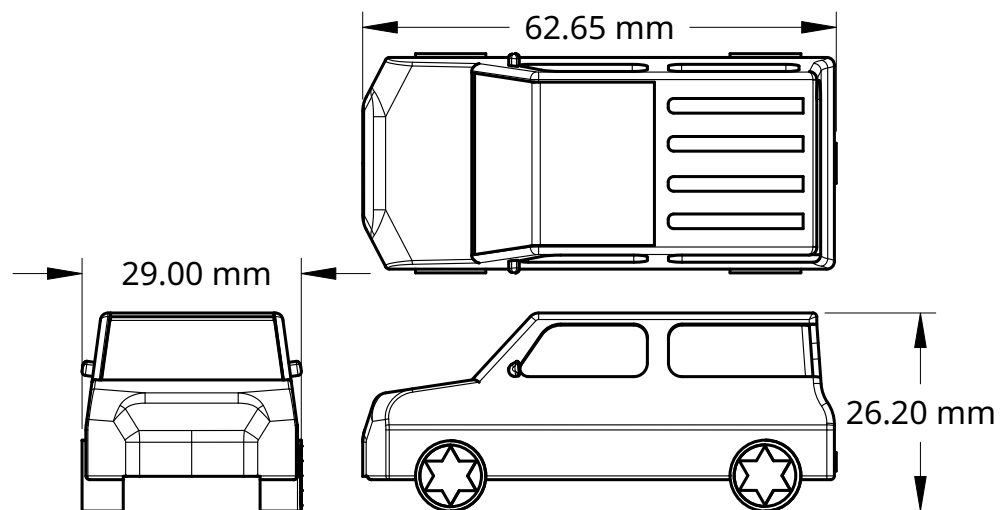


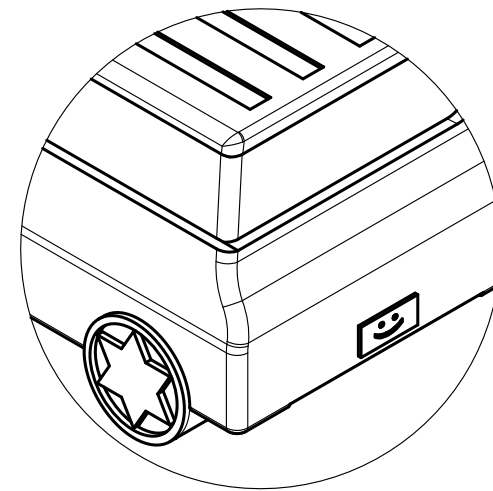
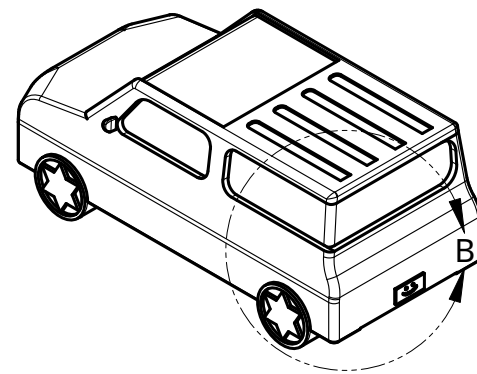
2

1

B

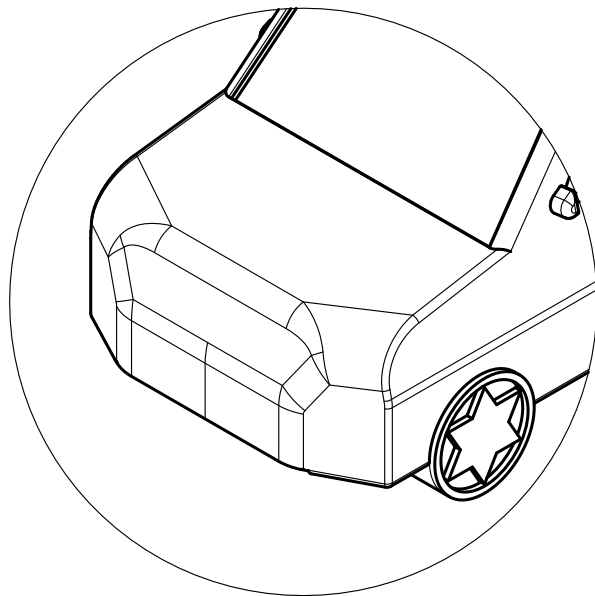


B




DETAIL B  
SCALE 2:1

A



DETAIL A  
SCALE 2:1

A



UNLESS OTHERWISE SPECIFIED,  
DIMENSIONS ARE IN INCHES

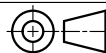
.XX = ±.0-  
.XXX = ±.00-  
.XXXX = ±.000-  
ANGULAR = ± °  
FRACTIONAL = ±

SURFACE FINISH ☒

DO NOT SCALE DRAWING

BREAK ALL SHARP EDGES AND  
REMOVE BURRS

THIRD ANGLE PROJECTION



NAME

DATE

DRAWN

MADDIE AZRAK

02/10/2022

CHECKED

APPROVED

TITLE

ED extrusion car

SIZE

A

DWG NO.

REV.

SCALE

1:1

WEIGHT

SHEET

1 of 1

2

1