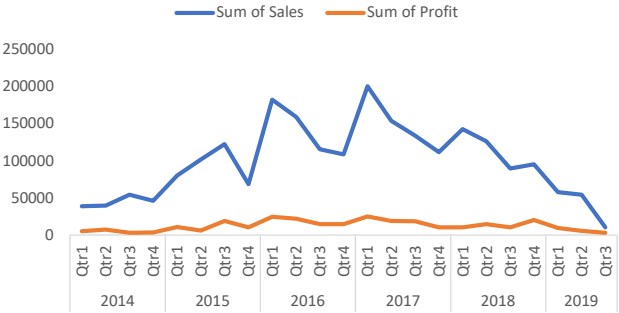
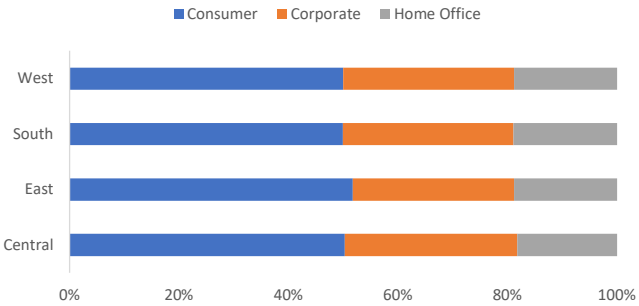


Sales Dashboard

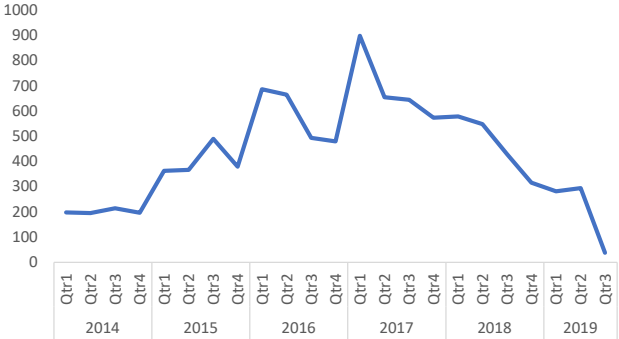
Sales and Profit over time



Sales per Segment by Region



Orders over Time



Sum of Sales	Segment			
Region	Consumer	Corporate	Home Office	Grand Total
Central	\$252,031	\$157,996	\$91,213	\$501,240
East	\$350,908	\$200,409	\$127,464	\$678,781
South	\$195,581	\$121,886	\$74,255	\$391,722
West	\$362,881	\$225,855	\$136,722	\$725,458
Grand Total	\$1,161,401	\$706,146	\$429,653	\$2,297,201

Order Date

All Periods

YEARS



Category

Furniture
Office Supplies
Technology

Sub-Category

Accessories	Appliances
Art	Binders
Bookcases	Chairs
Copiers	Envelopes
Fasteners	Furnishings
Labels	Machines
Paper	Phones
Storage	Supplies
Tables	