

Particle Theory

Particle Physics Phenomenology

Author:
Matthew Rossetter

Lecturer:
Prof. Rodrigo Alonso

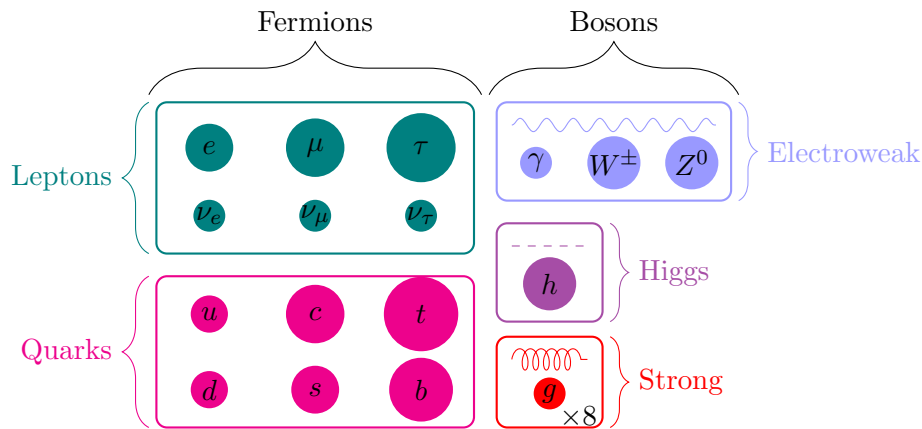


Contents

Lecture 1	A Brief History.....	2
Lecture 2	The LHC.....	4
Lecture 3	Path Integrals and Feynman Rules.....	6
Lecture 4	Path Integrals and Feynman Rules, Contd.	8
Lecture 5	Standard Model Overview.....	11
Lecture 6	Standard Model Overview Contd.....	13
Lecture 7	Deep Inelastic Scattering and Partons.....	15
Lecture 8	PDFs and Hadronic vs Partonic.....	17
Lecture 9	Quantum Chromodynamics.....	19
Lecture 10	Electroweak Interactions.....	20
Lecture 11	Electroweak Boson Properties.....	21
Lecture 12	The Higgs Boson and Flavour Physics.....	23

Lecture 1 A Brief History...

The modern outlook of particle physics is based on these elementary particles:



Back in the 1940s, we did not have the same scope. We knew about protons, neutrons, and electrons. Then we discovered pions and muons coming in from the atmosphere, using cloud chambers and their difference of decay rate to distinguish them. So we added the muon to our elementary particles. Pions hinted towards the existence of quarks, made of u and d quarks.

1.1 ...of QCD

- Not long after, we discovered the Kaon as well. We saw something decay into two pions which had to be heavier. Kaons contain the s quark, so lead eventually to the higher generations of quarks.
- Over time, more particles were slowly discovered, e.g. myriads of mesons like π , K, ρ , η , etc.
- Gell-Mann realised that all these particles we were finding could be made up of more elementary particles called quarks, with different combinations and numbers yielding the different particles we knew at this time. There was no evidence at this time that this would be the case, it was just a useful thought experiment.
- In the late 60s, the Stanford accelerator used deep inelastic scattering to decompose the proton and resolve its constituents, i.e. the parton model leading to confirmation of quarks.
- Gell-Mann and others fledge out their theory of quarks into a full gauge theory into what we know today as SU(3) QCD. This was ultimately confirmed when the J/Ψ ($c\bar{c}$) was discovered by two separate accelerators, so now the quark model for the first two generations was found and made sense of the current catalogue of composite particles.
- Shortly after, we found experimental confirmation of the gluon, making sense of quarks as a gauge theory.
- We then discovered the Υ ($b\bar{b}$) meson in the mid 70s, which hinted at a third generation of quarks, but the top quark was to remain elusive until '95.

1.2 ...of GSW Theory

- In the mid 50s, we found interactions between protons and neutrinos to form neutrons and leptons, both for first and second generation.
- We required the same number of generations of quarks and leptons, and slowly we found the third generation of leptons by 2000 with the discovery of ν_τ .
- The interactions with neutrinos studied hinted to some other interaction besides electromagnetism and QCD, with its strength described in the Fermi constant. These interactions all seemed point-like to us as the particle mediating them was so much heavier than the others.

- Glashow et al formed this into a gauge theory to attempt to describe this, finding the W^\pm, Z bosons, as well as combining this with the electromagnetic gauge theory to form the electroweak of $SU(2) \times U(1)$.
- In the 1980s at CERN, electrons and positrons were collided to produce the W^\pm, Z bosons and measured their masses as $\tilde{80}$ and 90 GeV respectively, values which were predicted back in the 60s by Weinberg and Salam.

1.3 ...of the Higgs theory

- The big issue we had was that all our theories worked on gauge invariance which would be broken by mass terms to form the masses we knew these particles had.
- Many people postulated what we now know as the Higgs mechanism at roughly the same time, in the 60s.
- Very skeptical for many years about this theory, although it was seen as the simplest way to get it done. Then in 2012, CERN found what we believe to be the Higgs boson, completing the current picture of particle physics, encompassing all forces, interactions, and particles predicted by the Standard Model.

1.4 Some Notes on Notation and Terminology

- Pions, Kaons, and any other particles made of one quark and an antiquark are known as **Mesons**.
- Neutrons, protons, and other three-quark particles are known as **Baryons**.
- Overall, any particle made of quarks is called a **Hadron**.
- Leptons never really form bound states until electrons are bound by atoms, so there is not much terminology for them.

Next time, we will discuss particle colliders and their two parameters, COM energy and Luminosity. Collider physics is governed by the rate of events,

$$\frac{dN_{ev}}{dt} = L\sigma, \tag{1.1}$$

where L is luminosity and σ is the cross-section.

Lecture 2 The LHC

Collisions between two particles are the basis for experimental particle physics. Particles have four-momenta $p = (E_p, \underline{p})$, where the total four-momenta going in will be $p_T = (E_1 + E_2, \underline{p}_1 + \underline{p}_2)$. We can transform between coordinate systems of our four-momenta as

$$\frac{1}{\sqrt{1-v^2}} \begin{pmatrix} 1 & -\underline{v} \\ -\underline{v} & 1 \end{pmatrix} \begin{pmatrix} E_1 \\ \underline{p}_1 \end{pmatrix} = \frac{1}{\sqrt{1-v^2}} \begin{pmatrix} E_1 - \underline{v}\underline{p}_1 \\ -\underline{v}E_1 - \underline{p}_1 \end{pmatrix} \quad (2.1)$$

$$= \Lambda_\mu^\nu p_\nu \quad (2.2)$$

We can choose the simplest frame for this, i.e. the COM frame:

$$(p_1 + p_2)_{cm} = \begin{pmatrix} E_1^{cm} + E_2^{cm} \\ 0 \end{pmatrix} \quad (2.3)$$

$$\frac{1}{\sqrt{1-v^2}} \begin{pmatrix} 1 & -\underline{v}^{cm} \\ -\underline{v}^{cm} & 1 \end{pmatrix} \begin{pmatrix} E_1 + E_2 \\ \underline{p}_1 + \underline{p}_2 \end{pmatrix} = \frac{1}{\sqrt{1-v^2}} \begin{pmatrix} E_1 + E_2 - \underline{v}^{cm}(\underline{p}_1 + \underline{p}_2) \\ -\underline{v}^{cm}(E_1 + E_2) - \underline{p}_1 - \underline{p}_2 \end{pmatrix} \quad (2.4)$$

$$s = (E_1^{cm} + E_2^{cm})^2 = (p_1 + p_2)^\mu (p_1 + p_2)_\mu = (E_1 + E_2)^2 - (\underline{p}_1 + \underline{p}_2)^2 \quad (2.5)$$

The LHC currently has a COM energy of 13 TeV, i.e. during proton-proton collisions, each proton as $E_p = 6.5$ TeV, with three-momenta equal in magnitude with opposite signs. Consider proton at rest ($p_1 = (m_p, 0)$) colliding with electron ($p_2 = (E_2, \underline{p}_2)$):

$$s = (p_1 + p_2)^2 = (m_p + E_2)^2 = m_p^2 + 2E_2 m_p + \underbrace{E_2^2 - \underline{p}_2^2}_{m_e^2} \quad (2.6)$$

$$E_{cm} = \sqrt{s} = 100 \text{ GeV} \quad (2.7)$$

So we switched from fixed targets to two moving targets as it massively increases COM energy available, although we will see that not all this energy is the energy available for particle production. We consider the cross-section concept for proton collisions, where

$$\frac{dN_{ev}}{dt} = 2vn_2 N_1 \sigma = L \times \sigma, \quad (2.8)$$

so the number of events occurring is dependent on the cross-section of the beams. We have defined L as the instantaneous *luminosity*, which is like flux in astronomy etc. So the number of events is dependent on the cross-section of beam collisions and the how often particles are included within the cross-section (in the Luminosity). We can describe each of the particles in these collisions using a Gaussian profile density of form

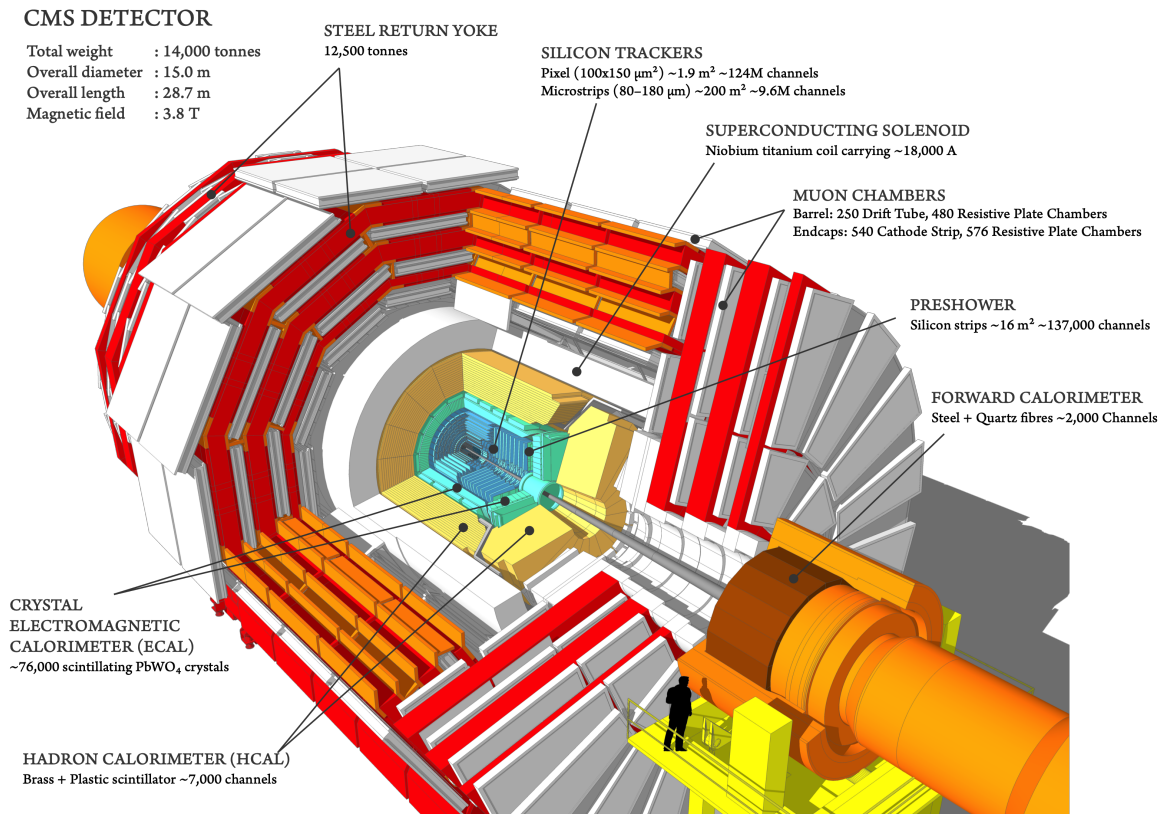
$$\rho = \exp \left(-\frac{x^2}{2dx^2} - \frac{y^2}{2dy^2} - \frac{z^2}{2dz^2} \right). \quad (2.9)$$

We can then write the Luminosity as

$$L = \frac{f N_1 N_2 N_b}{4\pi dx dy}. \quad (2.10)$$

We do not have a continuous beam of particles in these colliders, but a small collection of beams, where there will be N_b travelling in each direction. The Luminosity of the LHC is $L_{int} = 140 \text{ fb}^{-1}$, where fb is defined as femtobarn ($1 \text{ fb} = 10^{-15} \text{ b} = 10^{-39} \text{ cm}^2$). If we consider the cross-section of proton collisions for Higgs production, $\sigma_{pp \rightarrow h} = 4 \times 10^4 \text{ fb}$, we can calculate the number of Higgs produced at the LHC as $N_h = 5.6 \times 10^6$.

2.1 The CMS detector at CERN



- CMS (Compact Muon Solenoid) is a 14000 ton experiment, $15 \times 15 \text{ m}^2$.
- We have a “tracker” made out of silicon which tracks the particles, as charged particles’ paths are bent moving through it due to the magnetic field generated by the surrounding superconductor.
- The particles will then collide into a “electromagnetic calorimeter” which allows us to measure their energy if they are electrons.
- There is then a “hadron calorimeter” which will collide with hadrons, i.e. pions, and measure their energy.
- Finally there is a muon chamber, which of course detects muons.
- Neutrinos will not be detected by any of these chambers, but we can infer if one has been produced through the starting energy/masses and the measured outputs of electrons, hadrons, and muons. Other low-interacting particles could be present in this as well, but so far all scattering events observed have been consistent with the missing particles being neutrinos.

We write length in units of $\frac{1}{\text{GeV}}$, which makes sense, when you multiply by $\hbar c$ and propagate through, it is then in units of approximately $2 \times 10^{-16} \text{ m}$. This length scale will explain why we do not observe quarks on their own - they hadronise in a shorter time than it takes for us to observe them. Top quarks can however be observed on their own as their lifetime is shorter than the hadronisation time due to their significant mass, $m_t = 172.9 \text{ GeV}$.

Lecture 3 Path Integrals and Feynman Rules

Consider a quantum system with our conjugate operators \hat{Q} and \hat{P} . These satisfy the familiar definitions:

$$[\hat{Q}, \hat{P}] = i\hbar \quad \hat{Q}|Q\rangle = Q|Q\rangle \quad (3.1)$$

$$\langle Q|P\rangle = e^{iQP/\hbar} \quad \hat{P}|P\rangle = P|P\rangle. \quad (3.2)$$

We can now consider the time evolution of the system using the time-dependent Schrodinger equation,

$$i\hbar \frac{\partial}{\partial t} |Q(t)\rangle = \mathcal{H}, \quad \mathcal{H} = \frac{\hat{P}^2}{2} + V(\hat{Q}). \quad (3.3)$$

We consider a non-relativistic object moving in one dimension with unit mass $M = 1$. The amplitude is therefore

$$\langle Q_F | e^{-i\mathcal{H}T/\hbar} | Q_I \rangle. \quad (3.4)$$

We break the time T into $N + 1$ intervals, such that $\delta t = T/(N + 1)$, and evaluate the operators in terms of eigenvalues using several identities.

$$\langle Q_F | e^{-i\mathcal{H}T/\hbar} | Q_I \rangle = \langle Q_F | e^{-i\mathcal{H}\delta t/\hbar} \dots e^{-i\mathcal{H}\delta t/\hbar} | Q_I \rangle \quad (3.5)$$

$$= \int \langle Q_F | e^{-i\mathcal{H}\delta t/\hbar} | Q_{N-1} \rangle \dots \langle Q_2 | e^{-i\mathcal{H}\delta t/\hbar} | Q_1 \rangle \langle Q_1 | e^{-i\mathcal{H}\delta t/\hbar} | Q_I \rangle \prod_i dQ_i. \quad (3.6)$$

We can break down each product of this:

$$\langle Q_{j+1} | e^{-i\mathcal{H}\delta t/\hbar} | Q_j \rangle = \int \langle Q_{j+1} | e^{-i\mathcal{H}\delta t/\hbar} | P \rangle \langle P | Q_j \rangle \frac{dP}{2\pi} \quad (3.7)$$

$$= \int \langle Q_{j+1} | P \rangle e^{-i\frac{\delta t}{\hbar} \left(\frac{P^2}{2} + V(i\hbar \frac{\partial}{\partial P}) \right)} \langle P | Q_j \rangle \frac{dP}{2\pi} \quad (3.8)$$

$$= \int e^{i\frac{Q_{j+1}P}{\hbar}} e^{-i\frac{\delta t}{\hbar} \left(\frac{P^2}{2} + V(i\hbar \frac{\partial}{\partial P}) \right)} e^{-i\frac{Q_j P}{\hbar}} \frac{dP}{2\pi}. \quad (3.9)$$

The argument of the exponential is then:

$$-\frac{i\delta t}{\hbar} \left(\frac{P^2}{2} - \frac{P}{\delta t} (Q_{j+1} - Q_j) + V(Q_j) \right) = -\frac{i\delta t}{\hbar} \left(\frac{1}{2} \left(P - \frac{Q_{j+1} - Q_j}{\delta t} \right)^2 - \frac{(Q_{j+1} - Q_j)^2}{2\delta t^2} + V(Q_j) \right). \quad (3.10)$$

We can see that the integral in P is Gaussian which in general yields

$$\int_{-\infty}^{\infty} \exp \left(-\frac{(z - b)^2}{2a^2} \right) dz = \sqrt{2\pi a^2}, \quad (3.11)$$

so therefore the integral in P is

$$\int \langle Q_{j+1} | e^{-i\frac{\mathcal{H}\delta t}{\hbar}} | P \rangle \langle P | Q_j \rangle \frac{dP}{2\pi} = \sqrt{\frac{\hbar}{i2\pi\delta t}} \exp \left[\frac{i\delta t}{\hbar} \left(\frac{(Q_{j+1} - Q_j)^2}{2\delta t^2} - V(Q_j) \right) \right]. \quad (3.12)$$

The amplitude now reads

$$\begin{aligned} \langle Q_F | e^{-i\frac{\mathcal{H}T}{\hbar}} | Q_I \rangle &= \left(\frac{-i\hbar}{2\pi\delta t} \right)^{\frac{N+1}{2}} \int \prod_j \left\{ \exp \left[\frac{i\delta t}{\hbar} \left(\frac{(Q_{j+1} - Q_j)^2}{2\delta t^2} - V(Q_j) \right) \right] dQ_j \right\} \\ &\quad \times \exp \left[\frac{i\delta t}{\hbar} \left(\frac{(Q_1 - Q_I)^2}{2\delta t^2} - V(Q_I) \right) \right]. \end{aligned} \quad (3.13)$$

with $Q_{N+1} = Q_F$. We can then write the infinitesimal limit of $\delta t \rightarrow 0$ to get

$$\langle Q_F | Q_I \rangle = \int_{Q_I}^{Q_F} \mathcal{D}Q e^{-\frac{i}{\hbar} S[Q]}, \text{ where} \quad (3.14)$$

$$S[Q] = \int_0^T \mathcal{L}(Q) dt = \int_0^T \left(\frac{\dot{Q}^2}{2} - V(Q) \right) dt, \quad (3.15)$$

$$\mathcal{D}Q = \lim_{\delta t \rightarrow 0} \left(\frac{-i\hbar}{2\pi\delta t} \right)^{\frac{N+1}{2}} \prod_i dQ_i. \quad (3.16)$$

We call $S[Q]$ the *action*, from which we can arrive at the Euler-Lagrange equations where $\frac{\delta S[Q]}{\delta Q} = 0$. So we sum over all paths and it is the action that determines the final results, the evolutions of the system. From here already one can see the importance of the action and Lagrangian. Finding the fundamental action that describes the world is key to predict and understand the possible outcomes. This makes the case for theorists to fixate with Lagrangian: there is the hope that the search for new phenomena will yield a complex description of Nature as specified by the Action.

Now we can connect to particle physics by

$$Q \rightarrow \phi(t, \underline{x}), \quad P \rightarrow \partial_t \phi(t, \underline{x}) = \Pi, \quad (3.17)$$

where we can now define our Lagrangian as

$$\mathcal{L} = \frac{1}{2} \partial_\mu \phi \partial^\mu \phi - m^2 \phi^2. \quad (3.18)$$

The commutation relation can be defined as

$$[\hat{\phi}(\underline{x}), \hat{\Pi}(\underline{y})] = i\hbar \delta^3(\underline{x} - \underline{y}). \quad (3.19)$$

We have a Hamiltonian and Action from these, reading

$$\mathcal{H} = \frac{\partial_t \hat{\phi}^2}{2} + \frac{1}{2} (\nabla \hat{\phi})^2 + V(\hat{\phi}), \quad (3.20)$$

$$S[\phi] = \int \left(\frac{1}{2} \partial_\mu \phi \partial^\mu \phi - V(\phi) \right) dt d^3 \underline{x}. \quad (3.21)$$

From here, we can build up our rules as previously, but we would only get a number of single-particles states. For this to be a description of nature, we need multi-particle states as well. To this end, we introduce the partition function:

$$Z[0] = \langle 0 | e^{-\frac{i}{\hbar} \mathcal{H}T} | 0 \rangle_{T \rightarrow \infty} = \int \mathcal{D}e^{iS[\phi]} \quad (3.22)$$

$$Z[J] = \int \mathcal{D}\phi \exp \left[iS[\phi] + i \int \phi(x) J(x) d^4 x \right]. \quad (3.23)$$

Lecture 4 Path Integrals and Feynman Rules, Contd.

From the scalar action of Eq. (3.21) and the two-point correlator,

$$\frac{\delta^2}{i\delta J(x)i\delta I(y)} \frac{Z[J]}{Z[0]} \Big|_{J=0} = \frac{1}{Z[0]} \int \mathcal{D}\phi(x)\phi(y)e^{iS[\phi]}, \quad (4.1)$$

where functional derivatives are defined by

$$\frac{\delta J(y)}{\delta J(x)} = \delta^4(x - y). \quad (4.2)$$

Now we can rewrite the action as

$$\int \left(\frac{1}{2} \phi(-\square - m^2) \phi + \phi J \right) d^4x = \int \left(\frac{1}{2} (\phi + \Delta J)(-\square - m^2)(\phi + \Delta J) - \frac{1}{2} J \Delta J \right) d^4x \quad (4.3)$$

$$= \int \left(\frac{1}{2} \tilde{\phi}(-\square - m^2) \tilde{\phi} - \frac{1}{2} J \Delta J \right) d^4x, \quad (4.4)$$

using integration by parts with $\square = \partial^\mu \partial_\mu$. Here, $\Delta = (-\square - m^2)^{-1}$, and $\tilde{\phi} = \phi + \Delta J$. This result back in the path integral gives

$$\frac{1}{Z[0]} \int \mathcal{D}\tilde{\phi} e^{iS[\tilde{\phi}]} \frac{\delta^2}{i^2 \delta J^2} e^{-\frac{i}{2} \int J \Delta J} \Big|_{J=0} = (i\Delta + (\Delta J)^2) e^{\frac{i}{2} \int J \Delta J} \Big|_{J=0} = i\Delta, \quad (4.5)$$

where we have identified the path integral in $\tilde{\phi}$ as $Z[0]$. Specifically,

$$(-\square - m^2)(\Delta J)(x) = (-\square - m^2) \int \Delta(x, y) J(y) d^4y, \quad (4.6)$$

$$\Delta(x, y) = \int \frac{e^{iq(x-y)}}{q^2 - m^2} \frac{d^4q}{(2\pi)^4}. \quad (4.7)$$

So all we had to do to compute the integral is to invert the operator of the quadratic action in ϕ . We obtain the propagation of a field from x to y in the absence of interactions, but now we want to include these. We can study the scattering matrix S , computed from the path integral for N particles as

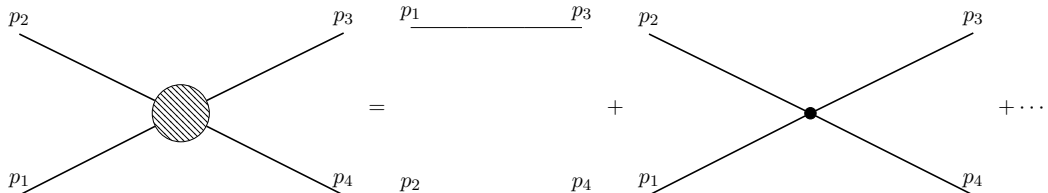
$$S = \frac{1}{Z[0]} \left((i\Delta)^{-1} \frac{\delta}{i\delta J} \right)^N Z[J] \Big|_{J=0} = \frac{1}{Z[0]} \left((i\Delta)^{-1} \frac{\delta}{i\delta J} \right)^N \int \mathcal{D}\phi e^{iS[\phi] + \int J\phi} \Big|_{J=0} \quad (4.8)$$

$$= \frac{1}{Z[0]} \int \mathcal{D}\tilde{\phi} e^{iS_0[\tilde{\phi}]} \left((i\Delta)^{-1} \frac{\delta}{i\delta J} \right)^N \exp \left[-\frac{i}{2} \int J \Delta J + iS_{int}[\tilde{\phi} - \Delta J] \right] \Big|_{J=0} \quad (4.9)$$

$$= \frac{1}{Z[0]} \int \mathcal{D}\tilde{\phi} e^{iS_0[\tilde{\phi}] - \frac{i}{2} \int J \Delta J} \left((i\Delta)^{-1} \frac{\delta}{i\delta J} \right)^N e^{iS_{int}[\tilde{\phi} - \Delta J]} + \text{disconnected} \quad (4.10)$$

$$= \frac{1}{Z[0]} \int \mathcal{D}\phi e^{iS_0[\phi]} \left(\frac{\delta}{\delta \phi(p)} \right)^N e^{iS_{int}[\phi]} + \text{disconnected}. \quad (4.11)$$

This is the **Lehmann Symanzyk Zimmerman** reduction formula and there is a lot to unpack. The disconnected terms are best understood with a diagrammatic approach:



Here we can see the disconnected refers to processes in which some particles travel freely and corresponds to letting $\frac{\delta}{\delta J}$ act on the free piece $\exp(-i \int J \Delta J/2)$. To get acquainted with this expression, consider the S matrix for the following interaction:

$$S_{int}[\phi] = - \int \frac{\lambda}{4!} \phi(x)^4 d^4x = - \frac{\lambda}{4!} \int d^4x \prod_{i=1}^4 \int e^{ip_i x} \phi(p_i) d^4p_i \quad (4.12)$$

$$= - \frac{\lambda}{4!} \prod_{i=1}^4 \left[\int \phi(p_i) d^4p_i \right] (2\pi)^4 \delta^4 \left(\sum p_i \right). \quad (4.13)$$

We consider 2 to 2 particle scattering with incoming momenta k_1, k_2 and outgoing momenta k_3, k_4 . Now taking the derivative, the out-states have flipped momenta:

$$e^{iS_0[\phi]} \frac{\delta^2}{\delta \phi(k_1) \delta \phi(k_2)} \frac{\delta^2}{\delta \phi(-k_4) \delta \phi(-k_3)} e^{iS_{int}[\phi]} = e^{iS[\phi]} (-i\lambda) (2\pi)^2 \delta(k_1 + k_2 - k_3 - k_4) + \mathcal{O}(\lambda^2), \quad (4.14)$$

i.e. the path integral on e^{iS} cancels out with the factor $Z[0]$ in the denominator and we have therefore obtained the first order in λ matrix element S . The invariant matrix element is then defined as

$$S = \Pi - i(2\pi)^4 \delta^4(p_I - p_F) \mathcal{M}, \quad (4.15)$$

where $p_{I,F}$ sum over the initial and final momenta. We then find that $-i\mathcal{M} = -i\lambda$.

Now consider the case of a proton with field $P(x)$ scattering off an electron with field $e(x)$ via the electromagnetic interaction:

$$D_\mu P(x) = (\partial_\mu + iQA_\mu)P(x) \quad (4.16)$$

$$S_{int} = \int (Q\bar{e}(x)\gamma_\mu e(x)A^\mu(x) - Q\bar{P}(x)\gamma_\mu P(x)A^\mu(x)) d^4x. \quad (4.17)$$

The S matrix is then computed from

$$\begin{aligned} & e^{iS_0[e,P,A_\mu]} \frac{\delta}{\delta \bar{e}(p_2)} \frac{\delta}{\delta e(p_1)} \frac{\delta}{\delta \bar{P}(k_2)} \frac{\delta}{\delta P(k_1)} e^{iS_{int}[e,P,A_\mu]} \\ &= e^{iS[e,P,A_\mu]} \int e^{i(p_1-p_2)x} [iQ\gamma_\mu] A^\mu(x) d^4x \int e^{i(k_1-k_2)y} [-iQ\gamma_\nu] A^\nu(y) d^4y + \mathcal{O}(Q^4) \\ &= e^{iS[e,P,A_\mu] - iS_0[A_\mu]} \int d^4x \int e^{i(p_1-p_2)x} (iQ\gamma_\mu) \left[A^\mu(x) A^\nu(y) e^{iS_0[A_\mu]} \right] e^{i(k_1-k_2)y} (-iQ\gamma_\nu) d^4y. \end{aligned} \quad (4.18)$$

We can perform the path integral in A_μ perturbatively and yield precisely the propagator

$$\begin{aligned} & Q^2 \int d^4x \int d^4y e^{i(p_1-p_2)x} \gamma_\mu \int \frac{d^4q}{(2\pi)^4} \frac{-ie^{iq(x-y)} g^{\mu\nu}}{q^2} e^{i(k_1-k_2)y} \gamma_\nu \\ &= (2\pi)^4 \int \delta^4(p_1 - p_2 - q) d^4q \gamma_\mu \frac{-iQ^2 g^{\mu\nu}}{q^2} (2\pi)^4 \delta^4(k_1 - k_2 + q) \gamma_\nu \\ &= (2\pi)^4 \delta^4(p_1 - p_2 - k_2 + k_1) \gamma_\mu \frac{-iQ^2 g^{\mu\nu}}{(p_1 - p_2)^2} \gamma_\nu, \end{aligned} \quad (4.19)$$

which has an overall momentum conservation Dirac delta and ends up being simpler than the derivation machinery might have suggested. To connect the above with the S matrix, we still must contract this with the spinors $u(\underline{p}, s), \bar{u}(\underline{p}, s)$ which are the connection between field and particle states. In these lectures, we will only use these up to spin 1.

$$\langle 0 | \phi(x) | \underline{p} \rangle = e^{-ipx} \quad \langle \underline{p} | \phi(x) | 0 \rangle = e^{ipx} \quad (4.20)$$

$$\langle 0 | \psi(x) | \psi, \underline{p}, s \rangle = u(\underline{p}, s) e^{-ipx} \quad \langle \psi, \underline{p}, s | \bar{\psi}(x) | 0 \rangle = \bar{u}(\underline{p}, s) e^{ipx} \quad (4.21)$$

$$\langle 0 | \bar{\psi}(x) | \text{anti-}\psi, \underline{p}, s \rangle = \bar{v}(\underline{p}, s) e^{-ipx} \quad \langle \text{anti-}\psi, \underline{p}, s | \psi(x) | 0 \rangle = v(\underline{p}, s) e^{ipx} \quad (4.22)$$

$$\langle 0|A_\mu(x)|\underline{p}, \lambda\rangle = \epsilon_\mu(\underline{p}, \lambda)e^{-ipx} \quad \langle \underline{p}, \lambda|A^\mu(x)|0\rangle = \epsilon_\mu^*(\underline{p}, \lambda)e^{ipx} \quad (4.23)$$

$$\langle 0|W_\mu^+(x)|W^+, \underline{p}, \lambda\rangle = \epsilon_\mu(\underline{p}, \lambda)e^{-ipx} \quad \langle W^+, \underline{p}, \lambda|W_\mu^-(x)|0\rangle = \epsilon_\mu^*(\underline{p}, \lambda)e^{ipx} \quad (4.24)$$

$$\langle 0|W_\mu^-(x)|W^-, \underline{p}, \lambda\rangle = \epsilon_\mu(\underline{p}, \lambda)e^{-ipx} \quad \langle W^-, \underline{p}, \lambda|W_\mu^+(x)|0\rangle = \epsilon_\mu^*(\underline{p}, \lambda)e^{ipx} \quad (4.25)$$

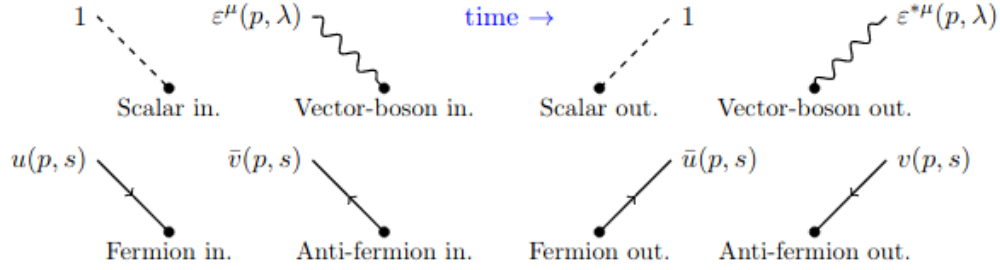
The simplicity of these spinors hints at a shortcut to the result which is simply a collection of rules which we can gather to skip all of the maths we have done above. These are the **Feynman rules**:

- **Interaction vertices** - to derive the Feynman rule for a given vertex, take the derivative of the interaction term in the Lagrangian with respect to fields until you obtain a constant and put an i into it. We have seen a couple of examples of this:

$$-\frac{\lambda}{4!}\phi^4 \rightarrow -i\lambda, \quad \bar{e}A_\mu\gamma^\mu e \rightarrow i\gamma_\mu. \quad (4.26)$$

The vertex is represented diagrammatically by each of the fields being a line joining in a point.

- For a initial/final state particle $\hat{a}_{\underline{p},s}^\dagger|0\rangle \equiv |\underline{p}, s\rangle$ with momentum \underline{p} and spin s , one must supplement the derivative with respect to the field with the field-state connection, meaning a factor.



- For internal lines which connect two vertices, we put in the propagator $i\Delta$. These are:

$$\begin{aligned} \text{Scalar} & \bullet \text{-----} \bullet \frac{i}{p^2 - m^2 + i\epsilon} & \text{Fermion} & \bullet \text{-----} \bullet \frac{i}{p^\mu \gamma_\mu - m + i\epsilon} = \frac{i(\not{p} + m)}{p^2 - m^2 + i\epsilon} \\ \text{Vector Boson} & \bullet \text{~~~~~} \bullet \frac{-ig^{\mu\nu}}{p^2 + i\epsilon} & \text{Vector Boson} & \bullet \text{~~~~~} \bullet \frac{-i}{p^2 - m^2 + i\epsilon} \left(g^{\mu\nu} - \frac{p^\mu p^\nu}{m^2} \right) \end{aligned}$$

- For a given process, draw all possible diagrams (to a given order in your perturbative expansion) matching the external states and translate it into an amplitude $-i\mathcal{M}$ by summing over them and writing their contributions with the above prescriptions of factors for internal and external lines, and vertices. Impose momentum conservation on each vertex to fix the momenta of propagators as much as possible.

Lecture 5 Standard Model Overview

5.1 Path Integrals Conclusion

It can be shown that all diagrams at first order in our perturbative expansion have the momenta of propagators fixed in terms of the momenta of external states. The next order does not and there's internal momenta which we have to integrate over. These are the rules, but one only really learns how to use them with examples. Finally, we can take the invariant matrix element $-i\mathcal{M}$ and find the cross-section. For two particles colliding and producing n particles, we have

$$\sigma = \frac{1}{|\underline{v}_a - \underline{v}_b| 2E_{\underline{p}_a} 2E_{\underline{p}_b}} \int \left(\prod_{i=1}^n \frac{d^3 \underline{p}_i}{2E_{\underline{p}_i} (2\pi)^3} \right) (2\pi)^4 \delta^4 \left(p_a + p_b - \sum_{i=1}^n p_i \right) |\mathcal{M}|^2, \quad (5.1)$$

where $\underline{v} = \underline{p}/E_p$. The terms inside the integral except for \mathcal{M} constitute the **Lorentz Invariant Phase Space**, sometimes this will be called **dLIPS**, whereas the factors out front are related to our normalisation of states $\langle \underline{p}' | \underline{p} \rangle$. On the other hand, a decay rate in the particle's rest frame is

$$\Gamma = \frac{1}{2M_a} \int \prod_i \frac{d^3 \underline{p}_i}{2E_{\underline{p}_i} (2\pi)^3} (2\pi)^4 \delta^4 \left(p_a - \sum_{i=1}^n p_i \right) |\mathcal{M}|^2, \quad (5.2)$$

with p_a the four-momenta of the decaying particle. So at last our trip from action to observables is done.

A number of useful relations for the square of the matrix elements when we sum over spins are:

$$\sum_s u(\underline{p}, s) \bar{u}(\underline{p}, s) = \not{p} + m, \quad \sum_\lambda \epsilon_\mu(\underline{p}, \lambda) \epsilon_\nu^*(\underline{p}, \lambda) = -g_{\mu\nu} \quad (m = 0), \quad (5.3)$$

$$\sum_s v(\underline{p}, s) \bar{v}(\underline{p}, s) = \not{p} - m, \quad \sum_\lambda \epsilon_\mu(\underline{p}, \lambda) \epsilon_\nu^*(\underline{p}, \lambda) = \frac{p_\mu p_\nu}{m^2} - g_{\mu\nu}, \quad (5.4)$$

and since $(\gamma^0)^\dagger = \gamma^0$, $(\gamma^\mu)^\dagger \gamma^0 = \gamma^0 \gamma^\mu$, we have, for example,

$$(\bar{u} \gamma^\mu v)^* = v^\dagger (\gamma^\mu)^\dagger (\gamma^0)^\dagger u = v^\dagger \gamma^0 \gamma^\mu u = \bar{v} \gamma^\mu u. \quad (5.5)$$

5.2 Gauge Groups

The Standard Model is formed under the principles of gauge theory. The group of the Standard Model is $SU(3)_c \otimes SU(2)_L \otimes U(1)_Y$, representing colour triplets, weak isospin doublets, and hypercharge respectively. $SU(3)_c$ is the gauge group of colour (QCD), and the rest of the SM group is the electroweak theory which can be approximately split into the weak isospin and hypercharge, although not quite, and will result in electromagnetism after introducing the Higgs mechanism later. Let's overview how each gauge group is set up in terms of its bosons and generators:

	Color	Weak Isospin	Hypercharge
Group:	$SU(3)_c$	$SU(2)_L$	$U(1)_Y$
Bosons:	$G_\mu^a, a = 1 \rightarrow 8$	$W_\mu^I, I = 1 \rightarrow 3$	B_μ
Generators:	$\frac{g_s}{2} T_a$	$\frac{g}{2} \sigma_I$	$Q_Y g' \mathbb{I}$

Here g_s, g, g' are the couplings of colour, weak, and hypercharge respectively. The matrices T_a and σ_I can be taken to be the Gell-Mann and Pauli matrices respectively, with the normalisations $\text{Tr}(T_a T_b) = 2\delta_{ab}$

and $\text{Tr}(\sigma_I \sigma_J) = 2\delta_{IJ}$. The field strengths for the gauge bosons transform in the adjoint representation and are defined as:

$$G_{\mu\nu} = \partial_\mu G_\nu^a T_a - \partial_\nu G_\mu^a T_a + \frac{ig_s}{2} [G_\mu^a T_a, G_\nu^b T_b], \quad (5.6)$$

$$W_{\mu\nu} = \partial_\mu W_\nu^I \sigma_I - \partial_\nu W_\mu^I \sigma_I + \frac{ig}{2} [W_\mu^I \sigma_I, W_\nu^J \sigma_J], \quad (5.7)$$

$$B_{\mu\nu} = \partial_\mu B_\nu - \partial_\nu B_\mu. \quad (5.8)$$

Gauge bosons couple to matter through the covariant derivative. We can simplify this and select certain terms for different interactions, so we only use terms appropriate, (e.g. we would not use the colour term for leptons), but in its full form for the SM, it is defined as

$$D_\mu = \partial_\mu + i\frac{g_s}{2} G_\mu^a T_a + i\frac{g}{2} W_\mu^I \sigma_I + ig' Q_Y. \quad (5.9)$$

For example, we would need this full derivative when dealing with left-handed quarks.

Lecture 6 Standard Model Overview Contd.

6.1 Matter

Matter can be defined by fields that are charged under the SM gauge groups, i.e. fermions and the Higgs doublet. First, we remind ourselves of the definitions for chirality:

$$\gamma_5 = i\gamma^0\gamma^1\gamma^2\gamma^3, \quad P_L \equiv \frac{1 - \gamma_5}{2}, \quad P_R \equiv \frac{1 + \gamma_5}{2}, \quad (6.1)$$

where $P_{L,R}$ are the left/right-handed projectors. These projections are useful because it commutes with Lorentz transformations, i.e.

$$[\gamma_5, [\gamma_\mu, \gamma_\nu]] = 0. \quad (6.2)$$

So we can define the left- and right-handed components of the fermion fields by projecting using the above, which will remain invariant after a Lorentz transformation. The fermion fields (and Higgs) we then have are

Gauge Group	q_L	u_R	d_R	l_L	e_R	H
$SU(3)_c$	3	3	3	-	-	-
$SU(2)_L$	2	-	-	2	-	2
$U(1)_Y$	$\frac{1}{6}$	$\frac{2}{3}$	$-\frac{1}{3}$	$-\frac{1}{2}$	-1	$\frac{1}{2}$

6.2 Lagrangian

As we've emphasised so far, the spacetime integral of the Lagrangian dictates the evolution of the system and possible outcomes; therefore it is the central construction from which we can derive observables. The construction of the Lagrangian of the Standard Model follows two rules: *Lorentz and gauge invariance*. These symmetries imply conserved currents which form the basis of our predictions. Using the field strength definitions,

$$G_{\mu\nu} = \partial_\mu G_\nu^a T_a - \partial_\nu G_\mu^a T_a + \frac{ig_s}{2} [G_\mu^a T_a, G_\nu^b T_b], \quad (6.3)$$

$$W_{\mu\nu} = \partial_\mu W_\nu^I \sigma_I - \partial_\nu W_\mu^I \sigma_I + \frac{ig}{2} [W_\nu^I \sigma_I, W_\mu^J \sigma_J], \quad (6.4)$$

$$B_{\mu\nu} = \partial_\mu B_\nu - \partial_\nu B_\mu, \quad (6.5)$$

we start by expressing the kinetic Lagrangian expressing interactions of matter and gauge bosons:

$$\begin{aligned} \mathcal{L}_{gauge} = & -\frac{1}{8}\text{Tr}(G_{\mu\nu}G^{\mu\nu}) - \frac{1}{8}\text{Tr}(W_{\mu\nu}) - \frac{1}{4}B_{\mu\nu}B^{\mu\nu} \\ & + \sum_{\psi_L} i\bar{\psi}\gamma^\mu D_\mu\psi_L + \sum_{\psi_R} i\bar{\psi}\gamma^\mu D_\mu\psi_R + D^\mu H^\dagger D_\mu H. \end{aligned} \quad (6.6)$$

However, this Lagrangian does not include mass terms, which we will come onto later with the Higgs mechanism. We have a first guess of the Higgs potential to help introduce masses as the Mexican hat potential,

$$V(H) = -m_H^2 H^\dagger H + \lambda(H^\dagger H)^2. \quad (6.7)$$

From this, we can eventually arrive at the Yukawa interaction which will introduce fermion masses:

$$\mathcal{L}_{Yuk} = - \sum_{\text{gauge inv.}} \left(Y \bar{\psi}_L H \psi_R + Y \bar{\psi}_L \tilde{H} \psi_R \right) + h.c. \quad (6.8)$$

$$= -Y_u \bar{q}_L \tilde{H} u_R - Y_d \bar{q}_L H d_R - Y_e \bar{l}_L H e_R + h.c., \quad (6.9)$$

$$\tilde{H} = i\sigma_2 H^* = \begin{pmatrix} 0 & 1 \\ -1 & 0 \end{pmatrix} H^*, \quad (6.10)$$

where we have introduced \tilde{H} to protect the conservation of hypercharge where H would not. We can now put everything together for the final SM Lagrangian:

$$\begin{aligned} \mathcal{L}_{SM} = & -\frac{1}{8}\text{Tr}(G_{\mu\nu}G^{\mu\nu}) - \frac{1}{8}\text{Tr}(W_{\mu\nu}W^{\mu\nu}) - \frac{1}{4}B_{\mu\nu}B^{\mu\nu} \\ & + \sum_{\psi_L} i\bar{\psi}\gamma^\mu D_\mu \psi_L + \sum_{\psi_R} i\bar{\psi}\gamma^\mu D_\mu \psi_R + D^\mu H^\dagger D_\mu H \\ & - Y_u \bar{q}_L \tilde{H} u_R - Y_d \bar{q}_L H d_R - Y_e \bar{l}_L H e_R + h.c. \\ & + m_H^2 H^\dagger H - \lambda(H^\dagger H)^2. \end{aligned} \quad (6.11)$$

This is the final result for a single generation of fermion. Eventually, we would have to add another index onto matter fields to sum over the three currently-known generations of particles, i.e. $u_R^i = (u_R^1, u_R^2, U_R^3)$. This will cause us to move from Yukawa coupling numbers Y to Yukawa 3×3 matrices, which introduces other phenomena later.

6.3 Conservation Laws

We have several conservation laws in the Standard Model. Through conserved currents, we say the charges are conserved over interactions. In addition, **Baryon number** is conserved, defined as

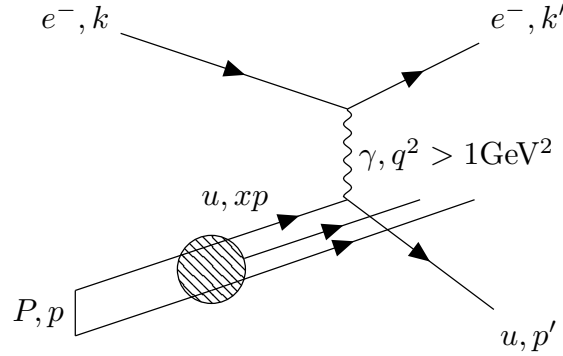
$$Q_B(q_L, u_R, d_R) = \frac{1}{3}(q_L, u_R, d_R). \quad (6.12)$$

Similarly, each generation of lepton has its own conservation, i.e. **Electron number**, **Muon number** are conserved, including their neutrinos in the count.

Lecture 7 Deep Inelastic Scattering and Partons

Quarks and gluons, known together as partons, are not observed as final states in experiments, yet are claimed to be components of mesons and baryons. What evidence is there then to this? We look to deep inelastic scattering and the parton model for an explanation.

Consider shooting electrons at protons at high CoM energy, $s \gg m_p^2 \approx 1 \text{ GeV}^2$. At these energies, electrons can probe the internal structure of the proton and ‘catch’ partons behaving as free particles inside the proton. This parton will receive a large momentum transfer and break away from the proton such that, after further hadronisation to conserve colour, the proton has ‘broken’ into various other hadrons.



To see how if this agrees with experimental data, let's consider the scattering at a partonic level, specifically choosing a u quark and the scattering $e + u \rightarrow e + u$. Let's assume the u quark carries a fraction x of the total momentum of the proton, then the partonic process is

$$-i\hat{\mathcal{M}} = ie\bar{u}_e(k')\gamma_\mu u_e(k) \frac{-ig^{\mu\nu}}{q^2} \left(-i\frac{2e}{3}\right) \bar{u}_u(p')\gamma_\nu u_u(xp), \quad (7.1)$$

with $q = k - k' = p' - xp$ and we use the ‘hat’ to denote partonic quantities. Recall the formula for the cross-section, which in this case we can simplify a bit since we have *relativistic particles* (we take $q^2 \gg m_i^2$),

$$d\hat{\sigma} = \frac{1}{2} \frac{1}{2|\underline{k}|2x|\underline{p}|} \frac{d^3\underline{p'} d^3\underline{k'}}{2|\underline{k'}|(2\pi)^3 2|\underline{p'}|(2\pi)^3} |\hat{\mathcal{M}}|^2 (2\pi)^4 \delta^4(xp + k - p' - k'). \quad (7.2)$$

If one works on the phase space for the final parton,

$$\begin{aligned} (2\pi)^4 \delta^4(xp + q - p') \frac{d^3\underline{p'}}{(2\pi)^3 2|\underline{p'}|} &= \delta(x|\underline{p}| + q^0 0 |xp + \underline{q}|) \frac{2\pi}{2|\underline{xp} + \underline{q}|} \\ &= \frac{\pi}{p \cdot p'} \delta\left(x + \frac{q^2}{2p \cdot q}\right) = 2\pi \frac{p \cdot q}{p \cdot p'} \delta(2p \cdot qx + q^2), \end{aligned} \quad (7.3)$$

where $q = k - k'$. We can rewrite the above for the lepton phase space by changing the variables from $|\underline{k}|, \cos\theta$ is the CoM frame to $q^2, p \cdot q$ as

$$\frac{d^3\underline{k'}}{(2\pi)^3 2E_{k'}} = \frac{d(q^2) d(p \cdot q)}{4(2\pi)^2 p \cdot k}, \quad (7.4)$$

where we also integrated over the angle $\phi \in [0, 2\pi)$ since the amplitude does not depend on it. For the matrix element, since we do not know the spin of the particles involved, we average over incoming and sum over outgoing as

$$\frac{1}{2^2} \sum_{s_e, s_u} \sum_{s'_e, s'_u} \hat{\mathcal{M}} \hat{\mathcal{M}}^\dagger = \frac{1}{4} \sum_{s_e, s_u} \sum_{s'_e, s'_u} \left| \bar{u}_e(k', s'_e) \gamma_\mu u_e(k, s_e) \frac{e^2}{q^2} \frac{2}{3} \bar{u}_u(p', s'_u) \gamma^\mu u_u(xp, s_u) \right|^2 \quad (7.5)$$

$$= \left(\frac{2e^2}{3q^2}\right)^2 4\text{Tr}(\gamma_\mu x \not{p} \gamma_\nu \not{p}') \text{Tr}(\gamma^\mu k \gamma^\nu k') \quad (7.6)$$

$$= \left(\frac{2e^2}{3q^2}\right)^2 8((xp \cdot k)(p' \cdot k') + (xp \cdot k')(p' \cdot k)) \quad (7.7)$$

$$= \left(\frac{2e^2}{3q^2}\right)^2 8((xp \cdot k)^2 + (xp \cdot k')^2). \quad (7.8)$$

We then put all this together for the cross-section and find

$$d\hat{\sigma} = \left(\frac{2e^2}{3q^2}\right)^2 \frac{1}{2(2xp^0)(2k^0)} 8((xp \cdot k')^2) \frac{d(q^2) d(p \cdot q)}{4(2\pi)^2 p \cdot k} \frac{\pi}{p \cdot q} \delta\left(x + \frac{q^2}{2p \cdot q}\right) \quad (7.9)$$

$$= x \left(\frac{2e^2}{3q^2}\right)^2 \frac{(p \cdot k)^2 + (p \cdot (k - q))^2}{8\pi p \cdot q (p \cdot k)^2} \delta\left(x + \frac{q^2}{2p \cdot q}\right) d(q^2) d(p \cdot q). \quad (7.10)$$

Now comes the part that we cannot compute: what is the probability of the photon bumping into parton with fraction of the momentum x ? This is a magnitude which we cannot estimate in perturbation theory. Instead, we name it the **parton distribution function** $f_u(x)$ and sum over it:

$$\begin{aligned} d\sigma &= d\hat{\sigma} f_u(x) dx = \left(\frac{2e^2}{3q^2}\right)^2 \frac{p \cdot k}{4\pi} \left(1 + \frac{(p \cdot (k - q))^2}{(p \cdot k)^2}\right) d(p \cdot q) x f_u(x) dx \\ &= \frac{e^2}{8\pi} \frac{s}{q^4} \left(\frac{2e}{3}\right)^2 (1 + (1 - y)^2) dy x f_u(x) dx, \end{aligned} \quad (7.11)$$

where we used the Dirac delta to set

$$x = -\frac{q^2}{(2p \cdot q)}, \quad s = (p + k)^2 \approx 2p \cdot k, \quad (7.12)$$

and found appropriate to change variable from $p \cdot q$ to variable $y = \frac{p \cdot q}{p \cdot k}$. Finally we know it's not only the u quark in the proton but also the d , so we add it up too:

$$d\sigma_{eP \rightarrow eX} = \frac{e^2}{8\pi} \frac{s}{q^4} (1 + (1 - y)^2) dy \left[\left(\frac{2e}{3}\right)^2 f_u(x) + \left(\frac{-e}{3}\right)^2 f_d(x) \right] dx, \quad (7.13)$$

where by eX in the final state, we sum over all possible products of the collision, termed *inclusive*. We do not know a priori $f_{u,d}(x)$, but this can still be a predictive results which can be tested against data. The general cross-section without assuming anything about the components of the proton, only using electromagnetic gauge invariance, reads

$$d\sigma_{eP \rightarrow eX} = \frac{e^4}{4\pi} \frac{s}{q^4} (xy^2 F_1(x, y) + (1 - y) F_2(x, y)) dx dy, \quad (7.14)$$

where $F_{1,2}$ arbitrary functions. Even if we start from arbitrary parton distribution functions, we cannot obtain arbitrary $F_{1,2}$, since one f only depends on x . Expressed in terms of $F_{1,2}$, the conditions that follow from our quark description read

$$F_2(x, y) = 2xF_1(x) = \sum_i Q_i^2 x f_i(x), \quad (7.15)$$

with Q_i the charge of the parton in units of e ($\frac{2}{3}, -\frac{1}{3}$ for u, d). This relation is known as the Callan-Gross equation. The fact that the functions $F_{1,2}$ depend only on x is known as Bjorken scaling and a way to test it is to extract $F_{1,2}$ from experiment and plot them for fixed x and varying y ; if they do not change, the Callan-Gross relation holds and the quark model prediction is right.

Lecture 8 PDFs and Hadronic vs Partonic

Studying deep inelastic scattering showed that the cross-section of the process $eP \rightarrow eX$ (where X represents anything that can be produced) can be expressed as an integral over the partonic process times a function $f(x)$ of the fraction of momentum x , i.e.

$$\int d\sigma_{eP \rightarrow eX} = \int \sum_i f_i(x) d\sigma_{ei \rightarrow ei} dx. \quad (8.1)$$

These functions f are called Parton Distribution Functions and their extraction from experiment (we cannot compute them) provides a window into the proton's inner structure. Let's look at the pdf of the u quark, taken from [Durham's hepdata site](#).

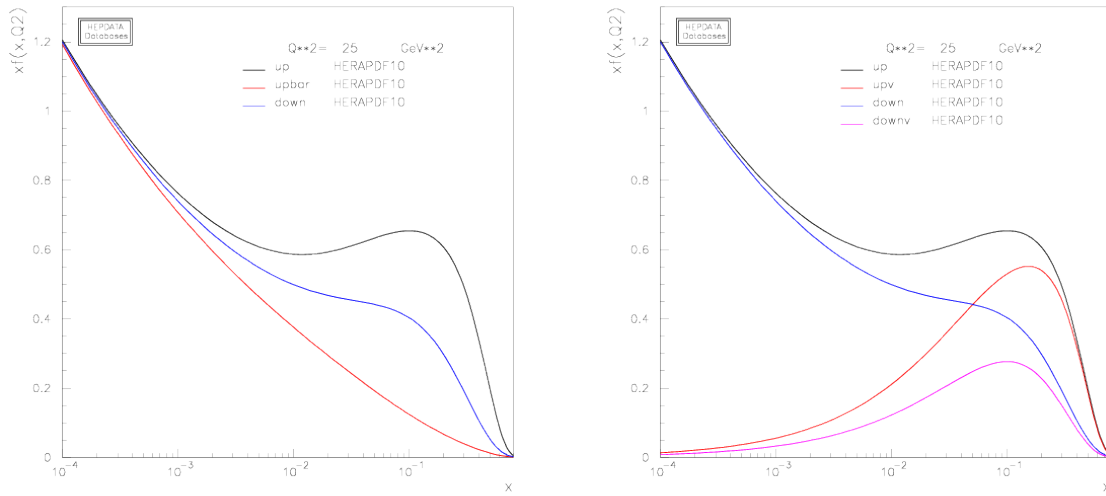


Figure 8.1: PDFs for up and down quarks, and their antiquarks. On the left shows the PDFs for any up/down quark; on the right, we see these compared with the PDFs specifically for valence quarks of the proton.

We can see that the function $xf(x)$ peaks around $x = \frac{1}{3}$ but the most salient feature is that at low x , $xf(x)$ does not vanish. This means the total probability $\int f(x) dx$ diverges since $f(x) \approx \frac{1}{x}$ as $x \rightarrow 0$, so what have we missed? We have only considered the proton as 3 quarks sitting still, and not the interactions between them which bind the proton together. Considering these interactions in the pdf gets us closer to the actual picture as we consider higher-order loop terms. In the starting picture, each quark carries one third of the momentum of the proton and so its pdf would peak around $x = \frac{1}{3}$. Nevertheless, quarks ‘talk’ to one another by exchanging gluons and hence momentum will transfer between them, meaning they will not have a defined value of momentum and the width of the peaks will broaden.

In addition, virtual processes occur such as the emission of a gluon and its splitting into a quark-antiquark pair. Our photon in deep inelastic scattering could interact with one of these quarks rather than the valence quarks, although it is highly unlikely in perturbation theory as it will scale with g_s^2 and higher. However, in this regime $g_s > 1$, and so this will have an impact, which is why we see the increase of the pdf as $x \rightarrow 0$. These quarks are called sea quarks as opposed to the valence quarks of the proton. Antiquarks of course also have their own pdfs, so then we can take the difference of the quark and antiquark pdfs to cancel the effect of sea quarks and find just our valence quark pdf, e.g for u_v :

$$f_{u_v} = f_u(x) - f_{\bar{u}}(x) \quad \int f_{u_v}(x) dx = 2 \quad (8.2)$$

$$f_{d_v} = f_d(x) - f_{\bar{d}}(x) \quad \int f_{d_v}(x) dx = 1 \quad (8.3)$$

We can plot these valence pdfs and see the difference from what we had previously; these are shown on the right of Figure 8.1.

Another integral result is that the total momentum must be summed over all parton pdfs times the fraction of momentum carried. If we include strange quarks which can also be present in the sea, we have

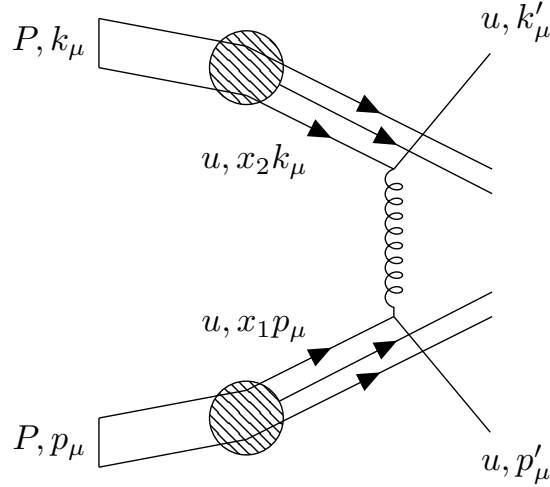
$$\int x (f_u(x) + f_{\bar{u}}(x) + f_d(x) + f_{\bar{d}}(x) + f_s(x) + f_{\bar{s}}(x)) dx = 1. \quad (8.4)$$

We can do this integral, for example for $q^2 = 10$ we get the result $\frac{1}{2}$, which is not equal to 1 as we have said above. We are missing something which is not seen in electrons scattering off protons, i.e. a neutral parton. It turns out we have missed the gluon. The gluon has its own pdf $f_g(x)$, and it is the gluon that is primary method of the production of the Higgs boson at the LHC.

Nowadays at the LHC, we collide protons and protons, so how do we obtain the hadronic (‘real-life’) cross-section from the partonic process in this case? Well there will be two pdfs involved now and a double sum of the partons. The total cross-section will read

$$\sigma(s) = \int f(x_1) f(x_2) \hat{\sigma}(x_1 x_2 s) dx_1 dx_2. \quad (8.5)$$

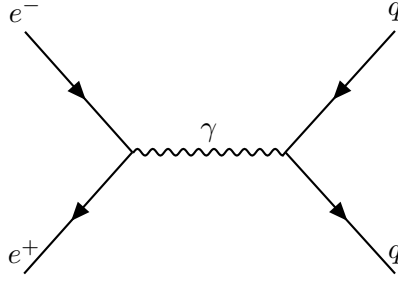
We have made explicit the dependence of the partonic process on the external CoM energy s . Why do we evaluate the partonic cross-section of $x_1 x_2 s$? Let’s consider the kinematics and look at the partonic CoM energy.



$$\hat{s} = (x_1 p + x_2 k)^2 = x_1^2 p^2 + x_2^2 k^2 + 2x_1 x_2 p \cdot k \approx x_1 x_2 s, \quad (8.6)$$

since at the LHC energies we can neglect to a very good approximation the mass of partons. The CoM energy then at the elementary process is a fraction of the total energy. Given that at these energies, the pdfs peak to low x , it also explains why even if the LHC is set at 13 TeV, very few events carry the full energy.

Lecture 9 Quantum Chromodynamics



$$-i\mathcal{M} = \bar{v}_e(ie\gamma_\nu)u_e \frac{-ig^{\mu\nu}}{s} \bar{u}_q(-ieQ_q)\gamma_\nu v_q \quad (9.1)$$

Here, $s = (p_{e^-} + p_{e^+})^2$. We then have the differential cross-section:

$$d\sigma = \frac{1}{4} \sum_{spin} |\mathcal{M}| (2\pi)^2 \delta^2(p_{e^+} + p_{e^-} - p_q - p_{\bar{q}}) \frac{d^3p_q d^3p_{\bar{q}}}{(2\pi)^6 2E_{p_q} E_{p_{\bar{q}}}} \quad (9.2)$$

The extra terms here are to integrate over **Lorentz Invariant Phase Space**. We want to reduce this, however, such that we get rid of the δ functions for convenience.

$$d\mathbf{LIPS} = \frac{1}{(2\pi)^2} \delta(\sqrt{s} - E_{p_q} - E_{p_{\bar{q}}}) \delta^3(-p_q - p_{\bar{q}}) \frac{d^3p_q d^3p_{\bar{q}}}{2E_{p_q} 2E_{p_{\bar{q}}}} \quad (9.3)$$

$$= \frac{1}{(2\pi)^2} \delta(\sqrt{s} - 2E_{p_q}) \frac{d^3p_q}{4E_{p_q}^2} \quad (9.4)$$

$$= \frac{1}{(2\pi)^2} \delta(\sqrt{s} - 2E_{p_q}) \frac{d\Omega p_q^2 dp_q}{4E_{p_q}^2} \quad (9.5)$$

A useful trick for simplifying these δ functions is

$$\delta(f(x)) = \frac{1}{|f'(x)|} \delta(x - x_0). \quad (9.6)$$

So now we can use this on the modulus of the momenta:

$$\sqrt{s} - 2E_{p_q} = 0 \quad (9.7)$$

$$E_{p_q}^2 = m^2 + p_q^2 = \frac{s}{4} \quad (9.8)$$

$$|p_q|^2 = \frac{s - 4m^2}{4} \quad (9.9)$$

Back to our $d\mathbf{LIPS}$:

$$d\mathbf{LIPS} = \frac{1}{(2\pi)^2} \frac{1}{|2p_q/E_{p_q}|} \frac{d\Omega p_q^2 dp_q}{4E_{p_q}^2} \delta(p_q - \sqrt{\frac{s - 4m^2}{4}}) \quad (9.10)$$

$$= \frac{d\Omega}{(2\pi)^2} \frac{|p_q|}{8E_{p_q}} = \frac{d\Omega}{(2\pi)^2} \frac{\sqrt{s - 4m^2}}{8\sqrt{s}} \quad (9.11)$$

Lecture 10 Electroweak Interactions

Spontaneous symmetry breaking induces $SU(2)_L \otimes U(1)_Y \rightarrow U(1)_{EM}$. We have the Higgs potential for this as

$$V(H) = -m_H^2 H^\dagger H + \lambda (H^\dagger H)^2, \quad (10.1)$$

$$\langle 0|H|0\rangle = \begin{pmatrix} 0 \\ \frac{v}{\sqrt{2}} \end{pmatrix}, \quad (10.2)$$

producing a Mexican hat potential with a VEV shown above. This Higgs mechanism allows us to generate gauge boson masses for the W^\pm, Z bosons. For the vacuum value, we have

$$D_\mu \langle H \rangle = i \begin{pmatrix} \frac{g'}{2} B_\mu + \frac{g}{2} W_\mu^3 & \frac{g}{2} (W_\mu^1 - iW_\mu^2) \\ \frac{g}{2} (W_\mu^1 + iW_\mu^2) & \frac{g'}{2} B_\mu - \frac{g}{2} W_\mu^3 \end{pmatrix} \begin{pmatrix} 0 \\ \frac{v}{\sqrt{2}} \end{pmatrix} = \frac{iv}{\sqrt{2}} \begin{pmatrix} \frac{g}{2} (W_\mu^1 - iW_\mu^2) \\ \frac{g'}{2} B_\mu - \frac{g}{2} W_\mu^3 \end{pmatrix}. \quad (10.3)$$

The kinetic term for the vev of the Higgs is the modulus of this, i.e.

$$D_\mu \langle H \rangle^\dagger D^\mu \langle H \rangle = \frac{v^2}{2} \left(\frac{g^2}{4} |W_\mu^1 - iW_\mu^2|^2 + \left(\frac{g'}{2} B_\mu - \frac{g}{2} W_\mu^3 \right)^2 \right). \quad (10.4)$$

The gauge fields W^i, B do not themselves have mass terms, but from the above, we can introduce linear combinations of them which will:

$$W_\mu^\pm = \frac{1}{\sqrt{2}} (W_\mu^1 \mp iW_\mu^2) \quad \frac{g}{2} W_\mu^3 - \frac{g'}{2} B_\mu = \frac{\sqrt{g^2 + g'^2}}{2} Z_\mu, \quad (10.5)$$

so we now have the W^\pm, Z fields corresponding to the real observable bosons, where the massless photon field A_μ comes from the relation

$$\begin{pmatrix} Z_\mu \\ A_\mu \end{pmatrix} = \begin{pmatrix} \cos \theta_w & -\sin \theta_w \\ \sin \theta_w & \cos \theta_w \end{pmatrix} \begin{pmatrix} W_\mu^3 \\ B_\mu \end{pmatrix}, \quad \cos \theta_w = \frac{g}{\sqrt{g^2 + g'^2}}. \quad (10.6)$$

We can feed these fields back into Eq. (10.4) as

$$D_\mu \langle H \rangle^\dagger D^\mu \langle H \rangle = \frac{v^2}{2} \left(\frac{g^2}{2} W_\mu^+ W^{-\mu} + \frac{g^2}{4 \cos^2 \theta_w} Z_\mu Z^\mu \right), \quad (10.7)$$

which produce mass terms in the Lagrangian appearing as

$$\mathcal{L}_M = M_W^2 W_\mu^+ W^{-\mu} + \frac{1}{2} M_Z^2 Z_\mu Z^\mu. \quad (10.8)$$

We can read the masses out from this, yielding

$$M_W = \frac{gv}{2} = 80 \text{ GeV}, \quad M_Z = \frac{gv}{2 \cos \theta_w} = 91 \text{ GeV}. \quad (10.9)$$

From all this, we can then write our lengthy descriptions of D_μ to see the full self-interactions of these bosons where we will see three- and four-point vertices emerges. It is then convenient to address the coupling of electroweak bosons to fermions. The electromagnetic coupling is the $U(1)$ symmetry left over from SSB, and we define its coupling strength as

$$e = g \sin \theta_w, \quad (10.10)$$

where the only gauge invariant combination of the weak isospin and hypercharge charges we had previously is now the electric charge, given by

$$Q_{em}^L = \frac{\sigma_3}{2} + Q_Y^L, \quad Q_{em}^R = Q_Y^R \quad (10.11)$$

$$Q_{em} = \left(\frac{\sigma_3}{2} + Q_Y^L \right) P_L + Q_Y^R P_R, \quad (10.12)$$

where L, R denotes left- and right-handed fermions. It is worth noting that electromagnetism is not chiral, i.e. $Q_{em}^L = Q_{em}^R$ and there is no γ_5 term in the coupling. Chirality does however remain in the couplings of the W^\pm, Z bosons, where W^\pm bosons still only couple to left-handed fields.

Lecture 11 Electroweak Boson Properties

W^\pm, Z bosons theorised in the 60s then discovered in the 80s. We perform electron-positron collisions to produce the Z boson, with a matrix element for the reaction $e^+e^- \rightarrow Z \rightarrow \mu^+\mu^-$,

$$-i\mathcal{M} = -\frac{ig}{\cos\theta_w} \bar{v}_e \gamma^\rho \left(-\frac{P_L}{2} + \sin^2\theta_w \right) u_e \frac{ig_{\rho\nu} + i\frac{p_\rho p_\nu}{M_Z^2}}{s - m_Z^2 + i\epsilon} \left(-\frac{ig}{\cos\theta_w} \right) \bar{u}_{\mu^-} \gamma^\nu \left(-\frac{P_L}{2} + \sin^2\theta_w \right) v_{\mu^+}, \quad (11.1)$$

with $s = (p_{e^+} + p_{e^-})^2$. Initially, this was run with $s = 90 \text{ GeV}$, where the Z propagator seems to blow up. When the particle is produced on resonance, i.e. $s = M_Z^2$, we have to reconsider what's going on. In this regime, the Z boson is no longer a virtual short-distance mediator, but must be considered a possible final state itself, if the particle is stable. If the Z boson is an unstable particle, with a short lifetime, we need to modify the particle propagator to say how it evolves.

If we modify the propagator's denominator as $M_Z \rightarrow M_Z - \frac{i}{2}\Gamma_Z$ with Γ_Z the total decay width of the Z boson. This extreme imaginary part in the action for the particle gives a time evolution, and hence an exponential decay for its probability. The resulting propagator and cross-section scales as

$$d\sigma \propto \frac{1}{|s - M_Z^2 + i\Gamma_Z M_Z - \Gamma_Z^2/4|^2} \approx \frac{1}{(s - M_Z^2)^2 + \Gamma_Z^2 M_Z^2}. \quad (11.2)$$

This is called a Breit-Wigner distribution and looks like a peak at $s = M_Z^2$, which is sharper for smaller Γ_Z/M_Z . We call a small (large) Γ_Z/M_Z a narrow (broad) resonance. In the case of a well-defined peak, the Narrow Width Approximation applies and we can compute the cross-section as the exchange of an on-shell Z which implies production and decay are factorised which reads

$$\sigma_{N.W.A} = \frac{12\pi s}{M_Z^2} \frac{\Gamma(Z \rightarrow e^+e^-)\Gamma(Z \rightarrow \mu^+\mu^-)}{(s - M_Z^2)^2 + M_Z^2\Gamma_Z^2}. \quad (11.3)$$

We can use this to break down the calculation into smaller pieces and look for different decays and reconstruct couplings of the Z boson. Let's focus on one decay in particular: $e^+e^- \rightarrow Z \rightarrow \bar{\nu}\nu$. The interaction term can be derived from the kinetic term, reading

$$\mathcal{L}_{int} = i(\bar{l}_L \gamma^\mu D_\mu l_L) = i\bar{\nu} \frac{igZ^\mu}{\cos\theta_w} \gamma_\mu \left(\frac{(\sigma_3)_{11}}{2} P_L - \sin^2\theta_w Q_{em}^\nu \right) \nu + \dots, \quad (11.4)$$

$$= -\frac{gZ_\mu}{2\cos\theta_w} \bar{\nu} \gamma^\nu P_L \nu + \dots, \quad (11.5)$$

$$-i\mathcal{M}_{Z \rightarrow \bar{\nu}\nu} = \epsilon^\mu(p_Z, \lambda) \bar{u}_\nu(p_\nu, s_\nu) \frac{-ig}{2\cos\theta_w} \gamma_\mu P_L v_\nu(p_{\bar{\nu}}, s_{\bar{\nu}}). \quad (11.6)$$

For computing the rate, we average over the initial states for the polarisations $\lambda = \pm 1, 0$, and we sum over all possible final states, i.e.

$$\frac{1}{3} \sum_\lambda \sum_{s_\nu s_{\bar{\nu}}} \mathcal{M} \mathcal{M}^* = \frac{1}{3} \frac{g^2}{4\cos^2\theta_w} \sum_\lambda \sum_{s_\nu s_{\bar{\nu}}} \epsilon_\mu \epsilon_\rho^* \bar{u} \gamma^\mu P_L v v^\dagger P_L^\dagger (\gamma^\rho)^\dagger (\gamma^0)^\dagger u, \quad (11.7)$$

$$= \frac{1}{3} \frac{g^2}{4\cos^2\theta_w} \sum_\lambda \sum_{s_\nu s_{\bar{\nu}}} \epsilon_\mu \epsilon_\rho^* \bar{u} \gamma^\mu v \bar{v} \gamma^\rho P_L u \quad (11.8)$$

$$= \frac{1}{3} \frac{g^2}{4\cos^2\theta_w} \left(\frac{p_Z^\mu p_Z^\rho}{M_Z^2} - \eta^{\mu\rho} \right) \text{Tr}(\gamma_\mu P_L \not{p}_{\bar{\nu}} \gamma_\rho P_L \not{p}_\nu). \quad (11.9)$$

Now using the fact that we can bring one P_L to the other and $P_L^2 = P_L$, with the relation

$$\text{Tr}(\gamma_\mu \gamma_\alpha \gamma_\rho \gamma_\beta P_R) = 2 \left(\eta^{\mu\alpha} \eta^{\rho\beta} + \eta^{\mu\beta} \eta^{\rho\alpha} - \eta^{\rho\mu} \eta^{\alpha\beta} + i\epsilon^{\mu\alpha\rho\beta} \right), \quad (11.10)$$

we can find that

$$\begin{aligned}
& \frac{1}{3} \frac{g^2}{4 \cos^2 \theta_w} \left(\frac{p_Z^\mu p_Z^\rho}{M_Z^2} - \eta^{\mu\rho} \right) \text{Tr}(\gamma_\mu P_L \not{p}_{\bar{\nu}} \gamma_\rho P_L \not{p}_\nu) \\
&= \frac{g^2}{6 \cos^2 \theta_w} \left(\frac{p_Z^\mu p_Z^\rho}{M_Z^2} - \eta^{\mu\rho} \right) \left((p_{\bar{\nu}})_\mu (p_\nu)_\rho + (p_{\bar{\nu}})_\rho (p_\nu)_\mu - \eta^{\rho\mu} p_{\bar{\nu}} \cdot p_\nu + i \epsilon^{\mu\alpha\rho\beta} (p_{\bar{\nu}})_\alpha (p_\nu)_\beta \right) \\
&= \frac{g^2}{6 \cos^2 \theta_w} \left(2 \frac{p_Z \cdot p_\nu p_Z \cdot p_{\bar{\nu}}}{M_Z^2} + p_\nu \cdot p_{\bar{\nu}} \right),
\end{aligned} \tag{11.11}$$

where given that $\epsilon^{\mu\nu\rho\sigma}$ is fully antisymmetric, the contraction with the averaged $\epsilon\epsilon^*$ cancels. Now working in phase space for the CoM frame, we get

$$\frac{d^3 \underline{p}_\nu d^3 \underline{p}_{\bar{\nu}}}{2|\underline{p}_\nu| 2|\underline{p}_{\bar{\nu}}| (2\pi)^6} (2\pi)^4 \delta(p_Z - p_\nu - p_{\bar{\nu}}) = \frac{d^3 \underline{p}_\nu}{4|\underline{p}_\nu|^2 (2\pi)^2} \delta(M_Z - |\underline{p}_\nu| - |\underline{p}_{\bar{\nu}}|) \tag{11.12}$$

$$= \frac{\sin \theta d\theta d\phi}{4(2\pi)^2} \delta(M_Z - 2|\underline{p}_\nu|) d|\underline{p}_\nu| \tag{11.13}$$

$$= \frac{\sin \theta, d\theta d\phi}{8(2\pi)^2}. \tag{11.14}$$

The product of the momenta p_i in the matrix element squared then read

$$p_\nu \cdot p_{\bar{\nu}} = |\underline{p}_\nu| |\underline{p}_{\bar{\nu}}| - \underline{p}_\nu \cdot \underline{p}_{\bar{\nu}} = 2|\underline{p}_\nu|^2 = \frac{M_Z^2}{2}, \quad p_\nu \cdot p_Z = M_Z |\underline{p}_\nu| = \frac{M_Z^2}{2}, \tag{11.15}$$

where we have used four-momentum conservation and in that the neutrinos share the Z mass. Finally, overall for the decay width, we get

$$\Gamma_{Z \rightarrow \nu \bar{\nu}} = \frac{1}{2M_Z} \int \frac{d^3 \underline{p}_\nu d^3 \underline{p}_{\bar{\nu}}}{2|\underline{p}_\nu| 2|\underline{p}_{\bar{\nu}}| (2\pi)^6} (2\pi)^4 \delta(p_Z - p_\nu - p_{\bar{\nu}}) \frac{1}{3} \sum_\lambda \sum_{s_\nu s_{\bar{\nu}}} \mathcal{M} \mathcal{M}^* \tag{11.16}$$

$$= \frac{1}{2M_Z} \frac{1}{8\pi} \frac{g^2}{6 \cos^2 \theta_w} M_Z^2 = \frac{g^2 M_Z}{96\pi \cos^2 \theta_w}. \tag{11.17}$$

How many neutrino flavours are there though? If we say there are N_ν , then

$$\Gamma_{Z \rightarrow \sum_i \bar{\nu}_i \nu_i} = \frac{g^2 N_\nu M_Z}{96\pi \cos^2 \theta_w}. \tag{11.18}$$

We can compare this to experiment to find N_ν . This isn't the easiest thing in experiment to pick up as neutrinos escape detection, but we can extract this from the total width of the Z boson, and subtracting all known decays. What is leftover, is the decay to neutrinos. Comparing this to Eq. (11.18), we find that

$$N_\nu = 2.9840 \pm 0.0082, \tag{11.19}$$

which is a pretty clear indication that there are 3 neutrino flavours.

The W boson cannot be produced like the Z that is 'in the s channel', but we can produce \pm pairs via, e.g., $e^+ e^- \rightarrow \gamma/Z \rightarrow W^+ W^-$. The condition for this is, however, stricter than for the Z boson. We are now producing two W bosons where before we only had to produce the one Z boson, so we must have a CoM energy $s > 2M_W$. It is also worth nothing that we can study the chiral structure of the W^\pm, Z couplings through the angular dependence of their decays. Another prediction from the SM is the mass ratio of the W^\pm, Z bosons. These masses are directly related through the weak-mixing $\cos \theta_w$. Experimentally, we can find this ratio to be

$$\frac{M_W^2}{\cos^2 \theta_w M_Z^2} = 1.0010 \pm 0.0050, \tag{11.20}$$

where the SM predicts this to be exactly one. We have another confirmation of the validity of the SM.

Lecture 12 The Higgs Boson and Flavour Physics

12.1 The Higgs Boson

The Higgs boson corresponds to the radial component of its potential. As opposed to the angular momentum along which we can move at no energy cost, the radial direction has curvature. This means that when we expand around the vacuum $v + h$, the potential has

$$H = \begin{pmatrix} 0 \\ \frac{v+h}{\sqrt{2}} \end{pmatrix}, \quad \begin{aligned} V(H) &= -m_H^2(H^\dagger H) + \lambda(H^\dagger H)^2 \\ &= -m_H^2 \frac{(v+h)^2}{2} + \lambda \frac{(v+h)^4}{4}, \end{aligned} \quad (12.1)$$

where given that $v^2 = \frac{m_H^2}{\lambda}$, the term linear in h cancels. The next term, h^2 , associated with the curvature at the minimum, will produce a mass for the Higgs. We now know this mass to be $m_h = 125 \text{ GeV}$. To find how this boson couples to matter, we do the same as we did to observe the electroweak-symmetry breaking and substitute H in our Lagrangian. Instead of doing this all over again, a shortcut is simply to take the formulae and substitute $v \rightarrow v + h$. This means that the Higgs will couple proportionally to elementary particle masses, with proportionality constants $\frac{1}{v}$. Let us then write the linear couplings of the Higgs at tree level:

$$\begin{aligned} \mathcal{L}_{hXX} &= M_W^2 2 \frac{h}{v} W_\mu^+ W^{\mu-} + M_Z^2 \frac{h}{v} Z_\mu Z^\mu - \sum_\psi m_\psi \frac{h}{v} \bar{\psi} \psi \\ &= g M_W h W_\mu^+ W^{\mu-} + \frac{g}{2 \cos \theta_w} M_Z h Z_\mu Z^\mu - \sum_\psi \frac{y_\psi}{\sqrt{2}} h \bar{\psi} \psi, \end{aligned} \quad (12.2)$$

where we omit higher powers of h . We can translate this into the Feynman rules for the vertices as:

$$\begin{aligned} \text{---} h^0 \text{---} & \begin{array}{c} Z \\ \text{wavy} \\ Z \end{array} = \frac{ig}{\cos \theta_w} M_Z, & \text{---} h^0 \text{---} & \begin{array}{c} W^+ \\ \text{wavy} \\ W^- \end{array} = ig M_W, & \text{---} h^0 \text{---} & \begin{array}{c} \psi \\ \text{solid} \\ \psi \end{array} = -\frac{im_\psi}{v} \end{aligned}$$

So how did the discovery of the Higgs boson come about in terms of Feynman diagrams. The LHC collides protons with protons, which in terms of the initial elementary particles means we have quarks, antiquarks, and gluons at our disposal. So the problem we lay out first is how to produce a Higgs particle from these states. There might be different ways to produce a Higgs and it might come with extra particles, but among all these possibilities, we are interested in those which are the most likely. For this we should focus on what the Higgs couples more strongly to. The processes need not even be a tree-level process - one-loop level processes have an extra power of coupling suppression. One final consideration is how much of each initial state is there in the proton - information contained in the parton distribution functions.

12.1.1 Higgs Production

Although there are quarks and antiquarks in the proton, they are predominantly the first few generations and they couple very weakly to the Higgs due to their light masses, e.g. $y_u, y_d \approx 10^{-5}$.

- What can happen is that a quark-antiquark pair annihilate into a W^\pm, Z vector boson, to which they couple with strength g and then this electroweak boson emits a Higgs; this is called **Higgstrahlung** or **vector boson associative production**.
- We can also have, using the same vertices, two vector bosons emitted from quarks or antiquarks, which increases the number of contributing initial states, annihilating into a Higgs. This process has one more coupling g w.r.t. the previous, but this is made up for in density of initial states so that this is a more probable production mechanism. This is called **vector boson fusion**.

- Another initial state available in abundance are gluons, which are however massless and do not couple directly to the Higgs. They do couple to the top however, and this is the particle that couples to the Higgs the strongest, with $y_t \approx 1$. One can then have two gluons producing a top-antitop pair out of which a Higgs is emitted. This comes at a higher energy cost since we have to produce not only the Higgs which ‘costs’ m_h but also the top pair which requires an extra $2m_t \approx 350$ GeV. This is called **associative $t\bar{t}$ production**.
- Finally, we can avoid having tops in our final state if we have them annihilate after they emit the Higgs. This implies a closed loop process, compared to the previous giving an extra factor of $\frac{1}{16\pi^2}$. This nonetheless is made up for in phase space and pdfs and this process is called **gluon fusion**.

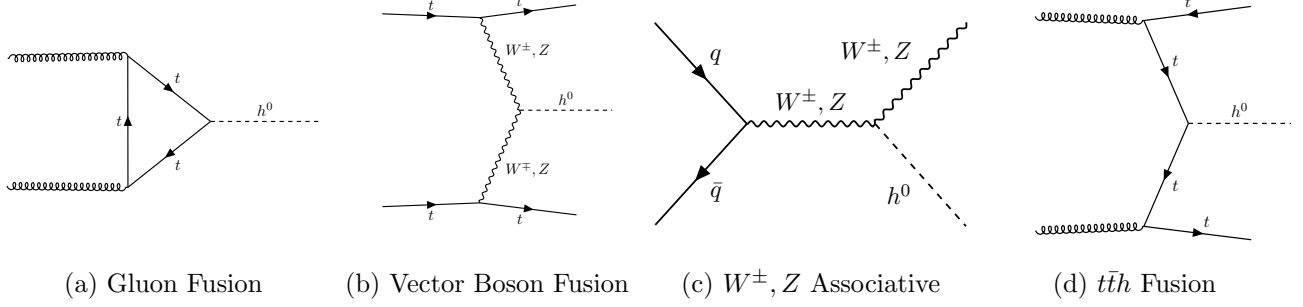
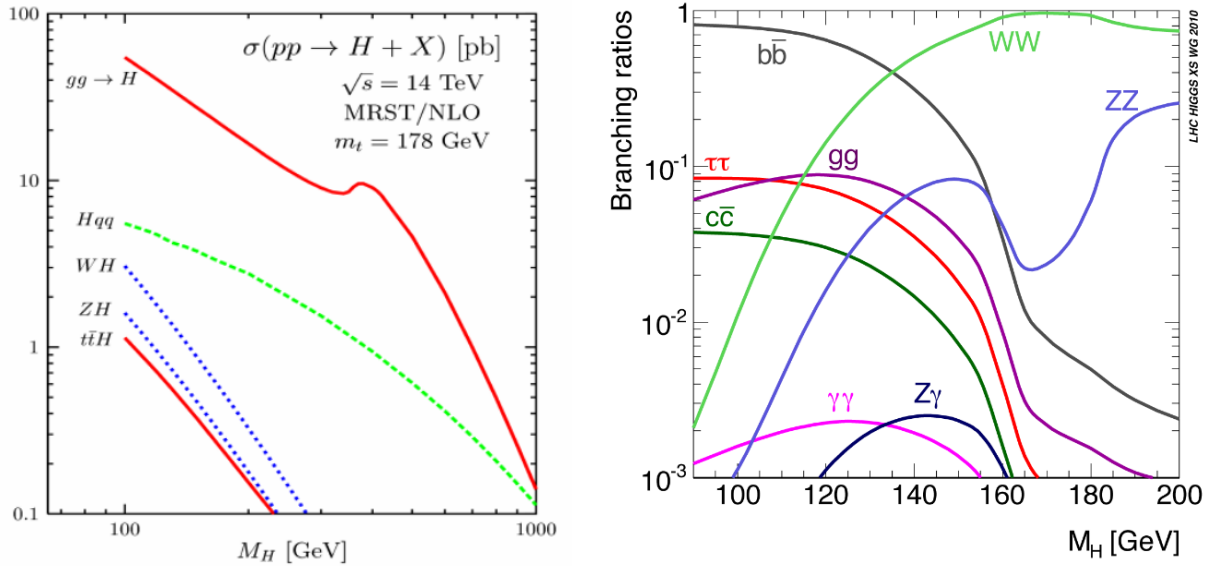


Figure 12.1: Primary Higgs Production Methods

We plot these cross-sections for Higgs production in Figure 12.2 as functions of the Higgs mass m_h . These show how the relative magnitudes of Higgs production, indicating which channels are most favourable.

Figure 12.2: **Left:** Cross-section in (pb) vs m_h . **Right:** Higgs branching ratios.

12.1.2 Higgs Decays

The diagrams for Higgs production do actually give a good idea of how it could decay by just turning back time. The main difference, however, is that for the Higgs to decay to a given state, there must be enough phase space, or in simpler terms, enough energy.

- This precludes decays to the particles that couple the strongest to the Higgs: $h \rightarrow t\bar{t}, W^+W^-, ZZ$ which roughly require respectively 350, 160, 180 GeV.
- Next in line therefore are b quarks, whose coupling is considerably smaller, $y_b = \frac{4.2}{174} \approx \frac{1}{40}$ but given the Higgs mass of 125 GeV, this is the main decay mode.
- It is followed by the decay to two W s, but given the strength of the coupling to weak bosons, this second order in g decay is the second source in relevance. This decay is technically $W\bar{f}f$ for

$m_h < 160 \text{ GeV}$, as one W will be virtual and form a fermion-antifermion pair.

- Next is the inverse of gluon fusion, which is $h \rightarrow gg$ and is a loop process with virtual tops which would be observed as two jets in the detector.
- This is followed by $h \rightarrow Z\bar{f}f$, $h \rightarrow \tau\tau$, and $h \rightarrow \bar{c}c$.
- Finally, although much less likely, the Higgs can decay to two photons ($h \rightarrow \gamma\gamma$) via the loop diagram similar to gluon fusion but now with tops and W in the loop (the electromagnetically-charged particles that couple the strongest to h), or $h \rightarrow \gamma Z$.

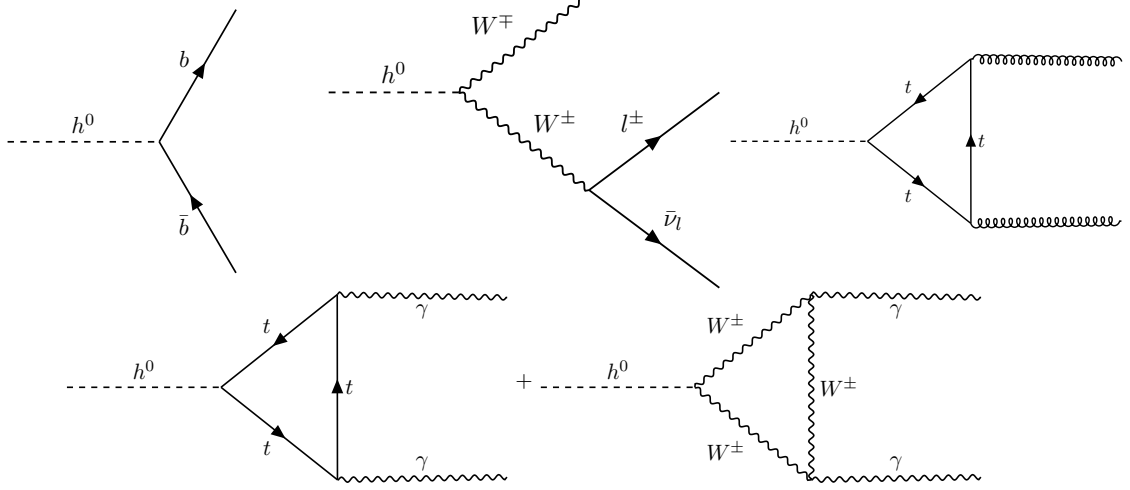


Figure 12.3: Primary Methods of Higgs Decay

These decays leave a clear signal in the detector and were an essential part of the Higgs discovery. The branching ratios are shown on the right of Figure 12.2. Note that given the Higgs mass, we have predictions for all of them and we can test the Standard Model against experiment here again.

12.2 Flavour

Now we move on to flavour physics, and aim to outline the flavour structure and phenomenology of the Standard Model. For a while now, we have been setting the flavour structure aside, either focusing on the first family, or ‘hiding’ flavour indices which are summed over, e.g. when we say the down-type quarks couple to the photon as $\frac{1}{3}A_\mu\bar{d}\gamma_\mu d$, we mean all of them couple the same $\frac{1}{3}A_\mu\bar{d}^i\gamma_\mu d^i$ with a sum on $i = 1, 2, 3$ and $(d^1, d^2, d^3) = (d, s, b)$. Indeed, as far as the photon is concerned, all down-types are the same. The only property that allows us to distinguish between flavours is their mass, and as we have seen, fermion masses come from the coupling to the Higgs in the Yukawa interaction:

$$\begin{aligned}\mathcal{L}_Y &= -\bar{q}_L^i(Y_u)_{ij}\langle\tilde{H}\rangle u_R^j - \bar{q}_L^i(Y_d)_{ij}\langle H\rangle d_R^j - \bar{l}_L^i(Y_e)_{ij}\langle H\rangle e_R^j + h.c. \\ &= -\frac{v}{\sqrt{2}}\bar{u}_L Y_u u_R - \frac{v}{\sqrt{2}}\bar{d}_L Y_d d_R - \frac{v}{\sqrt{2}}\bar{e}_L Y_e e_R + h.c.\end{aligned}\quad (12.3)$$

We have restored matrix notation in the second line above. In this language, the Yukawa couplings are represented by a 3×3 matrix for each up, down, and lepton type. Any complex matrix can be diagonalised by a unitary rotation from the left and from the right. That means

$$Y_u = U_L^u \mathbf{y}_u (U_R^u)^\dagger, \quad Y_d = U_L^d \mathbf{y}_d (U_R^d)^\dagger, \quad Y_e = U_L^e \mathbf{y}_e (U_R^e)^\dagger, \quad (12.4)$$

$$\frac{v}{\sqrt{2}}\mathbf{y}_u = \text{diag}(m_u, m_c, m_t), \quad \frac{v}{\sqrt{2}}\mathbf{y}_d = \text{diag}(m_d, m_s, m_b), \quad \frac{v}{\sqrt{2}}\mathbf{y}_e = \text{diag}(m_e, m_\mu, m_\tau), \quad (12.5)$$

with $U_{L,R}^f$ unitary $U^\dagger U = 1$ and \mathbf{y}_f and diag meaning a diagonal matrix. The masses of the flavours vary over several orders of magnitude, meaning the entries of this diagonal matrix must have a strong relative hierarchy. Just like we did for electroweak gauge bosons, we can rotate into the mass bases:

$$u_L = U_L^u u'_L, \quad d_L = U_L^d d'_L, \quad e_L = U_L^e e'_L, \quad (12.6)$$

and equivalently for the right-handed fields, so that the Yukawa interactions read, e.g.

$$\bar{u}_L Y_u u_R = \bar{u}_L U_L^u \mathbf{Y}_u (U_R)^\dagger u_R = \bar{u}'_L (U_L^u)^\dagger U_L^u \mathbf{Y}_u (U_R^u)^\dagger U_R^u u'_R = \bar{u}'_L \mathbf{Y}_u u'_R. \quad (12.7)$$

What is important to realise now is which parts of our action ‘care’ about this rotation. As we said, the only couplings that had flavour structure are the Yukawas which we diagonalised above. The Higgs couples proportional to mass, so this means that the Higgs couplings will also be diagonalised. The remaining couplings of fermion are then to the gauge bosons. In matrix notation, the couplings, for example, to the photon are proportional to the identity in flavour space $\bar{d}^i \gamma_\mu d^i$ which means that a unitary rotation of $d = U d'$ (and so $\bar{d} = \bar{d}' U^\dagger$) leaves the couplings the same: $\bar{d}' U^\dagger U \gamma_\mu d' = \bar{d}' \gamma_\mu d'$. The rotations, however, are chiral (different for left- and right-handed), so does this still hold? Let’s take a general fermion current and prove that it only couples left(right)-handed to left(right)-handed:

$$\begin{aligned} \bar{\psi} \gamma_\mu (v + a \gamma_5) \psi &= (\psi^\dagger \gamma^0 \gamma_\mu (v + a \gamma_5) (P_L + P_R) \psi \\ &= (\psi)^\dagger \gamma^0 \gamma_\mu (v + a \gamma_5) P_R \psi_R + (\psi)^\dagger \gamma^0 \gamma_\mu (v + a \gamma_5) P_L \psi_L \\ &= (\psi)^\dagger \gamma^0 P_L \gamma_\mu (v + a \gamma_5) \psi_R + (\psi)^\dagger \gamma^0 P_R \gamma_\mu (v + a \gamma_5) \psi_L \\ &= (\psi)^\dagger P_R \gamma^0 \gamma_\mu (v + a \gamma_5) \psi_R + (\psi)^\dagger P_L \gamma^0 \gamma_\mu (v + a \gamma_5) \psi_L \\ &= (P_R \psi)^\dagger \gamma^0 \gamma_\mu (v + a \gamma_5) \psi_R + (P_L \psi)^\dagger \gamma^0 \gamma_\mu (v + a \gamma_5) \psi_L \\ &= \bar{\psi}_R \gamma_\mu (v + a \gamma_5) \psi_R + \bar{\psi}_L \gamma_\mu (v + a \gamma_5) \psi_L, \end{aligned} \quad (12.8)$$

where in the second line we used $P_{L/R}^2 = P_{L/R}$. All of the gauge boson couplings are of the form above, so it looks like the unitary rotations might cancel out. Just to make sure, we look at the Z couplings and do it carefully:

$$\begin{aligned} & -\frac{g Z_\mu}{\cos \theta_w} \left(\bar{u} \gamma_\mu \frac{P_L}{2} u - \frac{2}{3} \bar{u} \sin^2(\theta_w) u - \bar{d} \gamma_\mu \frac{P_L}{2} d + \frac{1}{3} \sin^2(\theta_w) \bar{d} \gamma_\mu d \right) \\ &= -\frac{g Z_\mu}{\cos \theta_w} \left(\frac{1}{2} \bar{u}_L \gamma^\mu u_L - \frac{2}{3} \sin^2(\theta_w) (\bar{u}_L \gamma_\mu u_L + \bar{u}_R \gamma_\mu u_R) - \frac{1}{2} \bar{d}_L \gamma_\mu d_L + \frac{1}{3} \sin^2(\theta_w) (\bar{d}_L \gamma_\mu d_L + \bar{d}_R \gamma_\mu d_R) \right) \\ &= -\frac{g Z_\mu}{\cos \theta_w} \left[\frac{1}{2} \bar{u}'_L (U_L^u)^\dagger \gamma^\mu U_L^u u'_L - \frac{2}{3} \sin^2(\theta_w) \left(\bar{u}'_L (U_L^u)^\dagger \gamma_\mu U_L^u u'_L + \bar{u}'_R (U_R^u)^\dagger \gamma_\mu U_R^u u'_R \right) \right. \\ &\quad \left. - \frac{1}{2} \bar{d}'_L (U_L^d)^\dagger \gamma_\mu U_L^d d'_L + \frac{1}{3} \sin^2(\theta_w) \left(\bar{d}'_L (U_L^d)^\dagger \gamma_\mu U_L^d d'_L + \bar{d}'_R (U_R^d)^\dagger \gamma_\mu U_R^d d'_R \right) \right] \\ &= -\frac{g Z_\mu}{\cos \theta_w} \left(\bar{u}' \gamma_\mu \frac{P_L}{2} u' - \frac{2}{3} \bar{u}' \sin^2(\theta_w) u' - \bar{d}' \gamma_\mu \frac{P_L}{2} d' + \frac{1}{3} \sin^2(\theta_w) \bar{d}' \gamma_\mu d' \right). \end{aligned} \quad (12.9)$$

Indeed the unitary rotations disappear. This would happen as well for the photon couplings. In fact, at tree level, there are no **Flavour Changing Neutral Currents**. However, if we look at the W^\pm coupling, we see that there is a difference now, as it mediates currents between different-charge fermions:

$$\begin{aligned} & -\frac{g W_\mu^+}{\sqrt{2}} \bar{u}_L \gamma^\mu d_L - \frac{g W_\mu^+}{\sqrt{2}} \bar{\nu}_L \gamma^\mu e_L = -\frac{g W_\mu^+}{\sqrt{2}} \bar{u}'_L (U_L^u)^\dagger \gamma^\mu U_L^d d'_L - \frac{g W_\mu^+}{\sqrt{2}} \bar{\nu}'_L (U_L^\nu)^\dagger \gamma^\mu U_L^e e'_L \\ &\equiv -\frac{g W_\mu^+}{\sqrt{2}} \bar{u}'_L \gamma^\mu V_{CKM} d'_L - \frac{g W_\mu^+}{\sqrt{2}} \bar{\nu}'_L \gamma^\mu (U_{PMNS})^\dagger e'_L. \end{aligned} \quad (12.10)$$

We define the **Cabibbo-Kobayashi-Maskawa** and **Pontecorvo-Maki-Nakagawa-Sakata** unitary mixing matrices. For leptons, we have not defined a mass term in the neutrino sector, but we assume they have a mass and get rotated to the mass basis as well. If we were to stick strictly to the Standard Model, neutrinos would be massless and we can choose $U_L^\nu = U_L^e$ to eliminate the mixing. We know experimentally that neutrinos do have mass, which could be Dirac-like and have a mass term $\bar{l}_L^j (Y_\nu)_{ij} \tilde{H} \nu_R^j$, or Majorana and instead have a mass term $(\bar{l}_L^j \tilde{H}) C_{ij} (\bar{l}_L^j \tilde{H})$; in both cases, we would have to rotate the neutrinos ν_L by U_L^ν .

These couplings to the W^\pm , if the mixing matrices have off-diagonal elements, are the only to ‘jump’ between generations. Indeed the ‘charged currents’ (or couplings to the W^\pm) are the source of decay

of heavier generations to lighter ones. The shape of these mixing matrices have been determined experimentally, although not in full yet for the leptons. The mixing matrix for quarks, the CKM matrix, is close to the identity, and we can parameterise it with 4 variables with allow us to more easily see the hierarchy of the quark mixing:

$$V_{\text{CKM}} = \begin{pmatrix} 1 - \frac{\lambda_c^2}{2} & \lambda_c & A\lambda_c^3(\rho - i\eta) \\ -\lambda_c & 1 - \lambda_c^2 & A\lambda_c^2 \\ A\lambda_c^3(1 - \rho - i\eta) & -A\lambda_c^2 & 1 \end{pmatrix} + \mathcal{O}(\lambda_c^4), \quad \begin{aligned} \lambda_c &\approx 0.23 \\ A &\approx 0.84 \\ \rho &\approx 0.12 \\ \eta &\approx 0.36 \end{aligned} \quad (12.11)$$

This parameterisation is known as the **Wolfenstein parameterisation**, and is an approximation. For example, we now measure experimentally $V_{13}(=V_{ub})$ closer to of order λ_c^4 rather than then λ_c^3 we wrote above. On the other side of things, the PMNS mixing matrix for leptons has larger angles and it is not close to the identity. In this case, it is conventional to use the **Standard parameterisation** of the mixing matrices, which uses Euler angles:

$$U_{\text{PMNS}} = \begin{pmatrix} c_{\theta_{12}}c_{\theta_{13}} & s_{\theta_{12}}c_{\theta_{13}} & s_{\theta_{13}}e^{-i\delta} \\ -s_{\theta_{12}}c_{\theta_{23}} - c_{\theta_{12}}s_{\theta_{23}}s_{\theta_{13}}e^{i\delta} & c_{\theta_{12}}c_{\theta_{23}} - s_{\theta_{12}}s_{\theta_{23}}s_{\theta_{13}}e^{i\delta} & s_{\theta_{23}}c_{\theta_{13}} \\ s_{\theta_{12}}c_{\theta_{23}} - c_{\theta_{12}}c_{\theta_{23}}s_{\theta_{13}}e^{i\delta} & -c_{\theta_{12}}c_{\theta_{23}} - s_{\theta_{12}}c_{\theta_{23}}s_{\theta_{13}}e^{i\delta} & c_{\theta_{23}}c_{\theta_{13}} \end{pmatrix}, \quad (12.12)$$

$$s_{\theta_{12}}^2 \approx 0.30, \quad s_{\theta_{23}}^2 \approx 0.44, \quad s_{\theta_{13}}^2 \approx 0.020.$$

The presence of complex coefficients in these matrices signals CP violation, which has been observed in quarks ($\eta \neq 0$) but not yet in leptons ($\delta = 0$). In addition, if neutrinos are Majorana particles, two extra Majorana phases appear, but this also is not yet known. The relative sizes of these matrix elements, along with those of the flavour masses gives the flavour structure for elementary particles. As to why this is the way it is, we do not know. The fact that the only source of flavour (or possible generational) transitions appears in couplings to the W^\pm bosons is referred to as no FCNC at tree level. This has consequences for phenomenology since it means that certain decays are not allowed at tree level. For example, $D^+(c\bar{d}) \rightarrow \pi^0(d\bar{d})\mu^+\nu_\mu$ occurs at tree level mediated by the charged current $c \rightarrow W^+d \rightarrow (\mu^+\nu_\mu)d$. On the other hand, $D^+ \rightarrow \pi^+\mu^+\mu^-$ cannot occur at tree level and the same goes for, for example, $K^0 \rightarrow \bar{\nu}\nu, \mu \rightarrow e\gamma$. These processes occur at the one loop level and are mediated by the W^\pm couplings and the mixing elements. This means that the invariant matrix elements for each process will scale with the mixing and masses of the internal particles, respectively as:

$$\frac{\mathcal{M}_{\text{FCNC}}}{\mathcal{M}_{\text{CC}}} \approx \quad \text{(a)} \frac{g^2 V_{dj}^\dagger m_{uj}^2 V_{js}}{(4\pi)^2 M_W^2} \quad \text{(b)} \frac{g^2 V_{uj} m_{dj}^2 V_{jc}^\dagger}{(4\pi)^2 M_W^2} \quad \text{(c)} \frac{g^2 U_{ej} m_{\nu_j}^2 U_{ju}^\dagger}{(4\pi)^2 M_W^2}. \quad (12.13)$$

We will not go into the specifics of the above, but these are to demonstrate that because of the $\frac{1}{16\pi^2}$ loop suppression factor and small mixing elements (for quarks) and/or small mass ratio (quarks and leptons), these effects are much more rare. For clarity, **these do still occur in the Standard Model**, as opposed to e.g. baryon number violation, only rarely. The rarity of these processes, and the large errors we have for them, mean that these can be good places for exploring physics beyond the Standard Model.

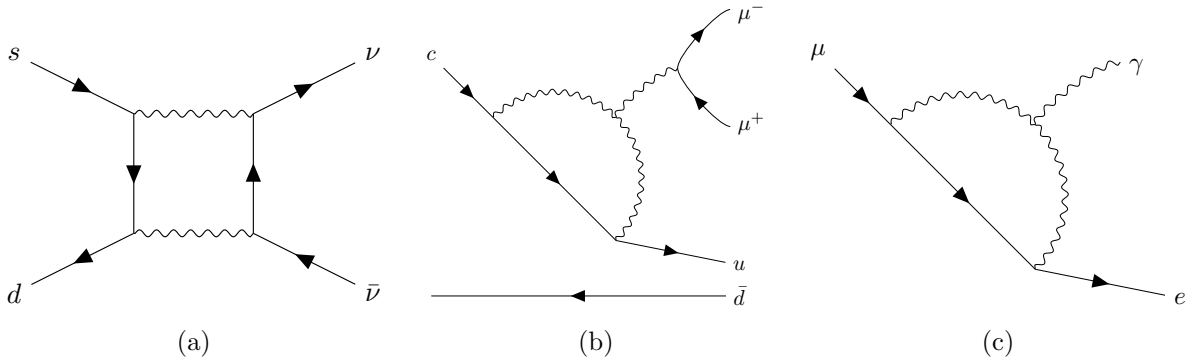


Figure 12.4: One Loop Flavour Changing Neutral Currents