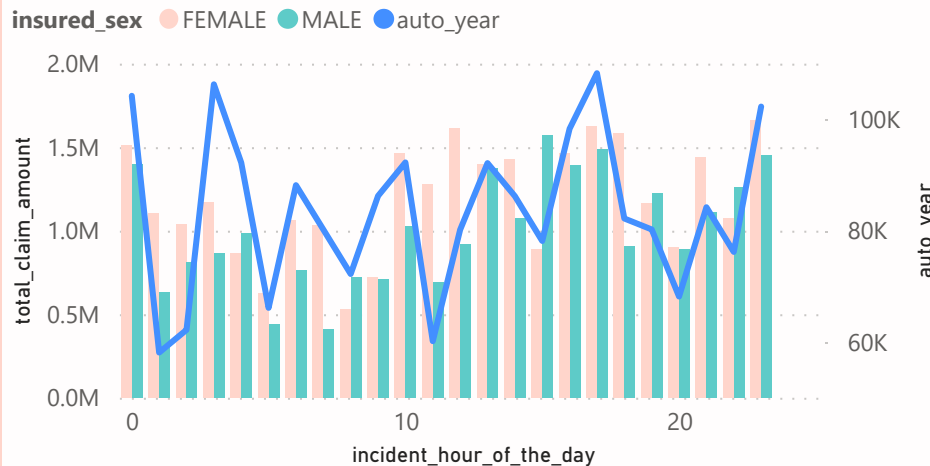


# VISUALIZATION OF INSURANCE ANALYSIS

auto_year	incident_date	incident_state	insured_sex	total_claim_amount
12049	2/2/2015 0:00	NY	FEMALE	339800
10035	1/3/2015 0:00	WV	MALE	303790
8041	1/17/2015 0:00	NY	FEMALE	220080
8028	1/15/2015 0:00	SC	FEMALE	143330
8013	1/20/2015 0:00	SC	MALE	287880
8012	2/17/2015 0:00	NY	MALE	167590
8010	1/24/2015 0:00	SC	FEMALE	173990
8008	2/6/2015 0:00	NY	FEMALE	277050
8005	1/7/2015 0:00	NY	MALE	270590
6035	1/7/2015 0:00	SC	FEMALE	170120
6033	2/11/2015 0:00	SC	MALE	210720
2005103				52761940

total\_claim\_amount and auto\_year by incident\_hour\_of\_the\_day and insured\_sex



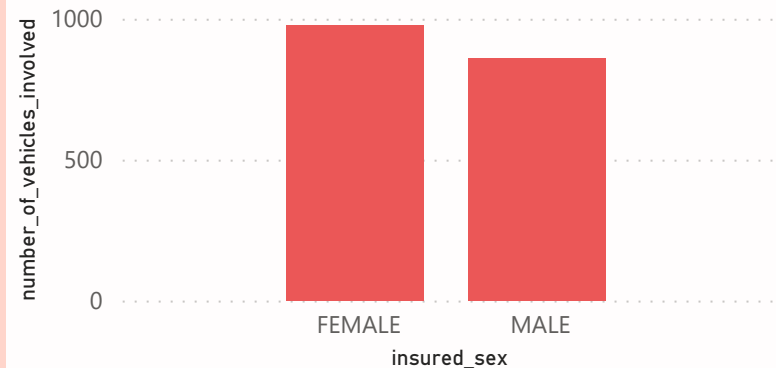
7.40K

Average of property\_clai...

52.76K

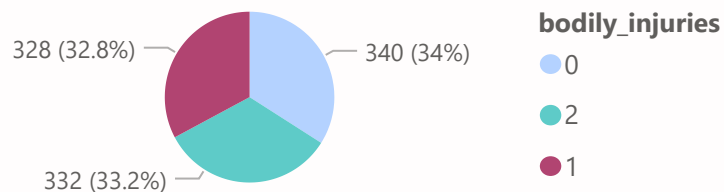
Average of total\_claim\_a...

number\_of\_vehicles\_involved by insured\_sex



206	FEMALE	357
bodily_injuries	insured_sex	number_of_vehi...
OH		
policy_state		
176	FEMALE	329

Count of policy\_state by bodily\_injuries



total\_claim\_amount by policy\_state

