

Furnishing Shop

Login>>Production Module>>Furnishing Shop



- Shell Defect Log Entry
- Receipt Shell at Furnishing
- Shell Available at Furnishing
- Receipt Bogie at Furnishing
- Bogie Available at Furnishing
- Furnishing Shop Production
- Coach Dispatch from Furnishing Shop
- List of Furnishing
- Furnishing Stage Clearance
- Reports

The above functionalities are available only for admin user.

1) Shell Defect Log Entry

Functionalities:

1. Shell Defects Log Book Entry List: A Shell Defects Log Book Entry table with following properties are displayed.

- SNo
- Shell No
- Defect Type

- Detailed Description
- Occurrence
- Action Taken
- Remarks
- Status

Modern Coach Factory, Raebareli
Production Monitoring System

Shell Defect Reported

SNo	Shell No	Defect Type	Detailed Description	Occurrence	Action Taken	Remarks	Status
1	93085	shell defect 2	disgnofthugf	08-04-2020	rg	25	Under Progress

2. Add new record: Add new record for Shell Defects.

Click on Add new record on toolbar.

Modern Coach Factory, Raebareli
Production Monitoring System

Shell Defect Reported

SNo	Shell No	Defect Type	Detailed Description	Occurrence	Action Taken	Remarks	Status
1	93085	shell defect 2	disgnofthugf	08-04-2020	rg	25	Under Progress

A form will open. Enter all the data.

Modern Coach Factory, Raebareli
Production Monitoring System

Shell Defect Reported

SNo	Shell No	Defect Type	Detailed Description	Occurrence	Action Taken	Remarks	Status
1	93085	shell defect 2	disgnofthugf	08-04-2020	rg	25	Under Progress
2	93088	shell defect 2	hp				Under Progress

Add new record

Shell No: 93085

Defect Type: shell component defect

Detailed Description:

Occurrence date:

Cancel Save

There are four fields

- Shell No
- Defect Type
- Detailed Description
- Occurance date

Click on Save.

Data has been entered successfully.

The screenshot shows the 'Modern Coach Factory, Raebareli' Production Monitoring System interface. A 'Shell Defect Reported' dialog box is open, allowing a user to add a new record. The dialog box contains the following fields:

- Shell No: 93065
- Defect Type: shell defect 2
- Detailed Description: m
- Occurance date: 02-04-2020

The 'Save' button is highlighted with a yellow circle.

3. Perform Action: Action that needs to be performed on the defected shell is entered here.

Select a row for which you want to do the entry and Click on Perform Action on toolbar.

The screenshot shows the 'Modern Coach Factory, Raebareli' Production Monitoring System interface. The 'Shell Defect Reported' dialog box is closed, and the 'Shell Defects Log Book Entry' table is visible. The 'Perform Action' button is highlighted with a yellow circle.

Sl No	Shell No	Defect Type	Detailed Description	Occurance	Action Taken	Remarks	Status
1	93065	shell defect 2	daugdofshxgff	02-04-2020	rg	06	Under Progress
2	93065	shell defect 2	no	02-04-2020			Indetected

Note: If the action for selected row is already performed then it will give a popup.

So user need to select the row whose action is not performed yet.

Eg. Yellow highlight shows the row whose action is performed.

Red highlight shows the row whose action is not performed.

localhost:8080 says
Action is already submitted for the selected Shell Defect

CRIS

Modern Coach Factory, Raebareilly
Production Monitoring System

Shell Defect Reported

Sl No.	Shell No	Defect Type	Detailed Description	Occurrence Date	Action Taken	Status
1	10005	shell defect 2	disagreement	08-04-2020	Completed	Under Progress
2	10006	shell defect 2	no	08-04-2020	Not Completed	Not Started

A form will open. Enter all the data.

There are three fields

- Action to be Performed
- Remarks
- Status

Modern Coach Factory, Raebareilly
Production Monitoring System

Shell Defect Reported

Action taken for shell defect 2

Enter Action To be Performed:

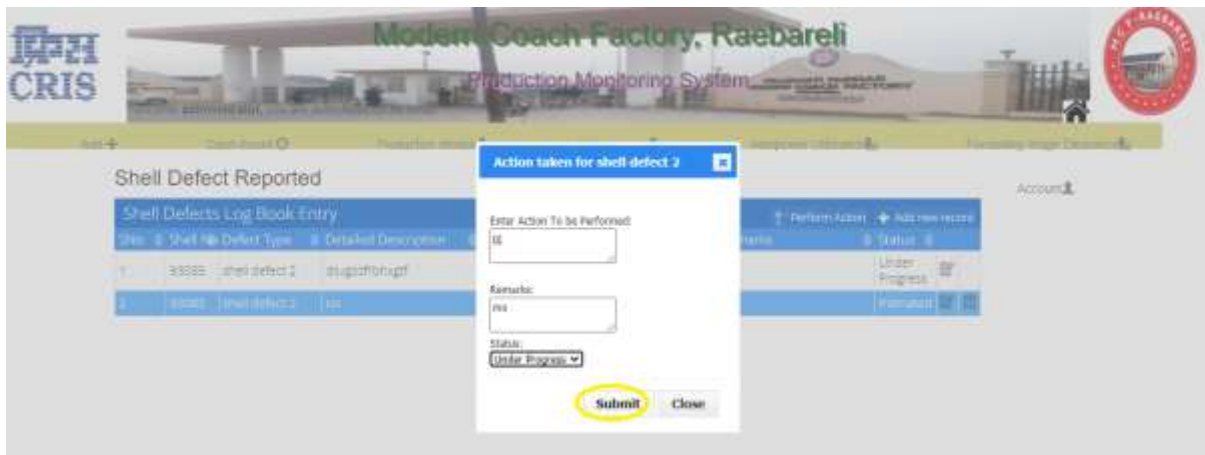
Remarks:

Status:

Not Started
Under Progress
Completed

Submit Close

Click on Submit. Action has been performed successfully.



2) Receipt Shell at Furnishing

Functionalities:

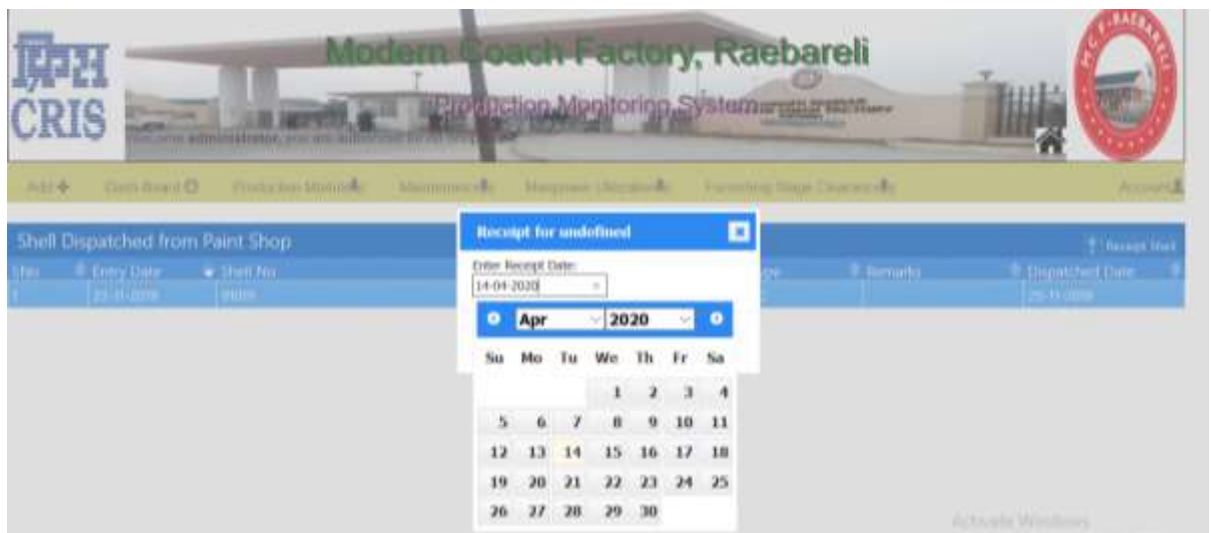
1. Shell Dispatch from Paint Shop: A Shell Dispatch from Paint Shop table with properties are displayed
 - SNo
 - Entry Date
 - Shell No
 - Shell Type
 - Coach Type
 - Remarks
 - Dispatched Date



2. Receipt Shell: Shell from Shell Shop is received.
Select a row and click on Receipt Shell in toolbar.

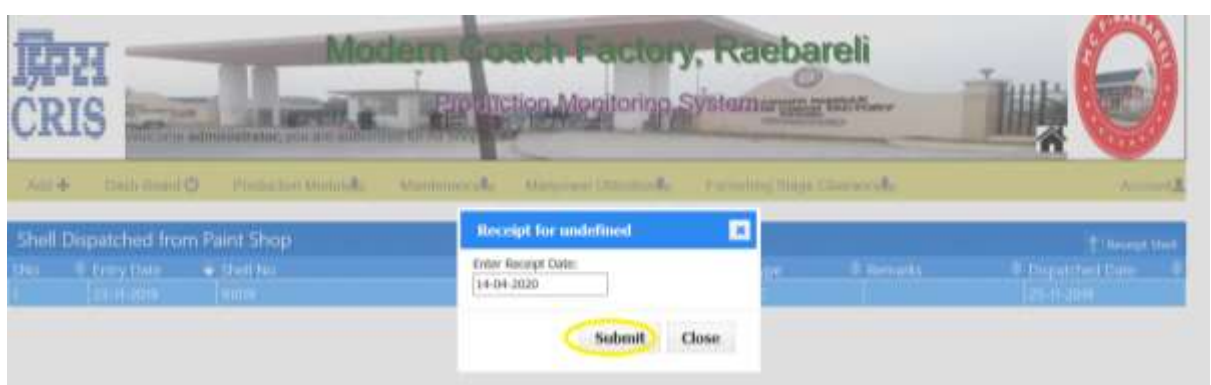


Enter the date on which the shell has to be received.



Click on Submit.

Date has been saved.



Note: The shell that you received will not be in that list anymore.

3) Shell Available at Furnishing Functionalities:

1. Furnishing Shop Production List: A Furnishing Shop Production table with following properties is displayed.

- SNo
- Shell No
- Shell Type
- Dispatched from Shell
- Assembly Date

This table shows all the shells available at furnishing shop.



SNo	Shell No	Shell Type	Dispatched from Shell	Assembly Date
1	99017	LSDD	19-04-2019	29-04-2019
2	99152	LWACCV	25-04-2019	29-04-2019
3	99153	LWACCV	19-04-2019	06-05-2019
4	99072	LWRRM	25-04-2019	29-05-2019
5	97089	LWSEN	26-04-2019	07-05-2019
6	97027	LWSEN	23-04-2019	27-04-2019
7	97082	LWSEN	23-04-2019	27-04-2019
8	92006	LWACCV	25-04-2019	01-05-2019
9	93041	LWACCV	23-04-2019	09-05-2019
10	95003	Others	18-04-2019	29-04-2019

4) Receipt Bogie at Furnishing

Functionalities:

1. Bogieset Dispatched from Bogie Shop: A Bogieset Dispatched from Bogie Shop table with following properties are displayed

- SNo
- Frame No
- Bolster No
- Remarks
- Dispatched Date
- Bogie No
- Bogie Type

2. Receipt Bogieset: Enter date on which the bogieset is receipt by furnishing shop.

Select a row which bogieset is to be received. Click receipt Bogieset on toolbar.

Modern Coach Factory, Raebareli
Production Monitoring System

Bogieset Dispatched from Bogie Shop

SNo	Frame No	Bogie No	Remarks	Dispatched Date	Bogie No	Bogie Type
1	AVL-008	AMT-210	120 KN	03-04-2018	180106	AIR SPRING
2	AVL-002	AMT-305		03-04-2018	180108	AIR SPRING
3	AVL-108	AMT-307		03-04-2018	180107	AIR SPRING
4	AVL-109	AMT-312		03-04-2018	180109	AIR SPRING
5	AVL-111	AMT-304		03-04-2018	180110	AIR SPRING
6	ECBT-1467	REL-3485		03-04-2018	180003	COIL SPRING
7	ECBT-1608	REL-2901		03-04-2018	180004	COIL SPRING
8	AVL-118	AMT-303		03-04-2018	180108	AIR SPRING
9	AVL-008	AMT-302		04-04-2018	180117	AIR SPRING
10	AVL-008	AMT-308	120 KN	04-04-2018	180118	AIR SPRING

A form will open.

Enter the date on which bogieset is received.

Modern Coach Factory, Raebareli
Production Monitoring System

Bogieset Dispatched from Bogie Shop

Receipt for 180105

Enter Receipt Date:

03-04-2020

Apr 2020

Submit

Click on Submit. Bogieset is received successfully.

Modern Coach Factory, Raebareli
Production Monitoring System

Bogieset Dispatched from Bogie Shop

Receipt for 180105

Enter Receipt Date:

02-04-2020

Submit

Note: Once a Bogieset is received, it will not be available in this list.

It then goes to Bogieset available at furnishing Shop.

5) Bogie Available at Furnishing

Functionalities:

1. Bogieset Available at Furnishing Shop List: A Bogieset Available at Furnishing Shop table with following properties is displayed.

- SNo
- Frame No
- Bolster No
- Dispatched Date
- Receipt Date
- Bogie No
- Bogie Type
- Remarks

This table shows all the Bogieset available at furnishing shop.



SNo	Frame No	Bolster No	Dispatched Date	Receipt Date	Bogie No	Bogie Type	Remarks
1	SC12345	AMT11E9	03-04-2019	10-04-2020	180104	AIR SPRING	
2	WIL-039	AMT-310	03-04-2019	02-04-2020	180105	AIR SPRING	120HV
3	RBL-1943	RBL-2331	06-04-2019	06-04-2019	180312	COIL SPRING	
4	VS-1875	VS-494	06-04-2019	10-04-2019	180317	COIL SPRING	
5	VS-1871	VS-906	06-04-2019	10-04-2019	180318	COIL SPRING	
6	WIL-124	AMT-171	10-04-2019	13-04-2019	180138	AIR SPRING	120HV
7	ECST-1389	VS-533	11-04-2019	20-04-2019	180333	COIL SPRING	
8	RBL-1508	RBL-2717	11-04-2019	11-04-2019	180329	COIL SPRING	
9	WIL-161	AMT-160	10-04-2019	13-04-2019	180134	AIR SPRING	120HV
10	WIL-182	AMT-320	10-04-2019	13-04-2019	180136	AIR SPRING	120HV


5) Furnishing Shop Production

Functionalities:

1. Furnishing Shop Production: A Furnishing Shop Production table with following properties is displayed

- SNo

- Furnishing AssetId
- Shell No
- Shell Type
- Coach Type
- Dispatched from Shell
- Assembly Start Date
- Alloted Vendor
- Alloted Date
- PP side Bogie No
- NPP side Bogie No.
- Expected Exit Date
- Production By
- Remarks



Modern Coach Factory, Raebareli
Production Monitoring System

CRIS

Furnishing Shop Production

Sl	Furnishing AssetId	Shell No	Shell Type	Coach Type	Dispatched from Shell	Assembly Start Date	Alloted Vendor	Alloted Date	PP side Bogie No	NPP side Bogie No	Expected Production Exit Date	Remarks
1	85	95001	Others		04-04-2019	08-04-2019						
2	6	93005	LSOD	LWACCN	03-04-2019	08-04-2019						
3	79	93103	LWACCN		03-04-2019	08-04-2019						
4	84	96009	LSOD		04-04-2019	09-04-2019						
5	90	93009	LWACCN		05-04-2019	10-04-2019						
6	92	93046	LWACCN		05-04-2019	10-04-2019						
7	77	93085	LWACCN		05-04-2019	10-04-2019						
8	8	93004	LWACCN		03-04-2019	10-04-2019		190107	190108			
9	88	97042	LWACCN		08-04-2019	11-04-2019						

Note: Any row which does not have PP side Bogie No and NPP side Bogie No can not be selected for any function.

Eg. Yello highlight shows the row which does not have entry for have PP side Bogie No and NPP side Bogie No. ;When it is selected it gives a warning pop-up

Then Red highlighted row have entry for PP side Bogie No and NPP side Bogie No; it will not give any warning.

Modern Coach Factory, Raebareilly
Production Monitoring System

Shop: Administration, you are authorized for this shop.

Shop Board | Production Monitoring | Maintenance | Maintenance Alerts | Furnishing Shop Dashboard

Furnishing Shop Production

[Add Activity for Furnishing Shop](#) [Add Component for Furnishing](#) [Send for Quality Check](#)

Shop	Furnishing Asset	Shell No.	Shell Type	Coach Type	Dispatched From Shell	Assembly Start Date	Allocated Vendor	Allocated Date	PF side	Side	Side No.	Expected Production Exit Date	Remarks
1	85	98001	Others		04-04-2019	08-04-2019							
2	6	98005	LSDD	LWACON	03-04-2019	08-04-2019							
3	79	98103	LWACON		03-04-2019	08-04-2019							
4	84	98009	LSDD		04-04-2019	08-04-2019							
5	80	98009	LWACON		05-04-2019	10-04-2019							
6	92	98048	LWACON		05-04-2019	10-04-2019							
7	77	98088	LWACON		03-04-2019	10-04-2019							
8	6	98004	LWACON		03-04-2019	10-04-2019			180707	180708			
8	89	97042	LWACON		05-04-2019	11-04-2019							
10	91	98010	LWACON		08-04-2019	11-04-2019							

Add Activity for Furnishing Shop

Kindly provide list of all major activities under this shop. For any information please contact pmu@moderncoach.com

Furnishing Shop

Shop: Administration, you are authorized for this shop.

Shop Board | Production Monitoring | Maintenance | Maintenance Alerts | Furnishing Shop Dashboard

Furnishing Shop Production

[Add Activity for Furnishing Shop](#) [Add Component for Furnishing](#) [Send for Quality Check](#)

Shop	Furnishing Asset	Shell No.	Shell Type	Coach Type	Dispatched From Shell	Assembly Start Date	Allocated Vendor	Allocated Date	PF side	Side	Side No.	Expected Production Exit Date	Remarks
1	85	98001	Others		04-04-2019	08-04-2019							
2	6	98005	LSDD	LWACON	03-04-2019	08-04-2019							
3	79	98103	LWACON		03-04-2019	08-04-2019							
4	84	98009	LSDD		04-04-2019	08-04-2019							
5	80	98009	LWACON		05-04-2019	10-04-2019							
6	92	98048	LWACON		05-04-2019	10-04-2019							
7	77	98088	LWACON		03-04-2019	10-04-2019							
8	6	98004	LWACON		03-04-2019	10-04-2019			180707	180708			
8	89	97042	LWACON		05-04-2019	11-04-2019							
10	91	98010	LWACON		08-04-2019	11-04-2019							

3. Add Component for Furnishing: Entry to add component for furnishing shop.
Select a row and click on Add Component for Furnishing in toolbar.

Modern Coach Factory, Raebareilly
Production Monitoring System

Navigation Bar: Add, Dashboard, Production Status, Maintenance, Maintenance (Reports), Furnishing Shop Checkmate

Furnishing Shop Production

Buttons: Add Activity for Furnishing Shop, **Add Component for Furnishing**, Sent for Quality Check

Sr No	Furnishing Asset	Shell No	Shell Type	Coach Type	Dispatched from Shell	Assembly Start Date	Allocated Vendor	Allocated Date	PP side Bugle No	NPP side Bugle No	Expected Production Exit Date By	Remarks
1	85	93001	OTHERS		04-04-2019	08-04-2019						
2	6	93005	LSDD	LWACCv	05-04-2019	08-04-2019						
3	84	93009	LSDD		04-04-2019	05-04-2019						
4	79	93103	LWACCv		03-04-2019	09-04-2019						
5	92	93049	LWACCv		05-04-2019	10-04-2019						
6	77	93086	LWACCv		03-04-2019	10-04-2019						
7	90	93009	LWACCv		05-04-2019	10-04-2019						
8	89	97042	LWACCv		05-04-2019	11-04-2019						
9	91	93010	LWACCv		05-04-2019	11-04-2019						

Modal Window: Add Component for Shell No - 93004

Sr No	Item Description	Allocated Supplier	Serial No
-------	------------------	--------------------	-----------

4. Sent for Quality Check: Enter data which are sent to Quality Shop for Quality Check.
Select a row and click on Sent for Quality Check

Modern Coach Factory, Raebareilly
Production Monitoring System

Navigation Bar: Add, Dashboard, Production Status, Maintenance, Maintenance (Reports), Furnishing Shop Checkmate

Furnishing Shop Production

Buttons: Add Activity for Furnishing Shop, Add Component for Furnishing, **Sent for Quality Check**

Sr No	Furnishing Asset	Shell No	Shell Type	Coach Type	Dispatched from Shell	Assembly Start Date	Allocated Vendor	Allocated Date	PP side Bugle No	NPP side Bugle No	Expected Production Exit Date By	Remarks
1	135	98007	LSDD		17-04-2019	23-04-2019						
2	132	92112	LWACCv		15-04-2019	23-04-2019						
3	113	93021	LWACCv		12-04-2019	23-04-2019						
4	127	93113	LWACCv		16-04-2019	23-04-2019						
5	121	91001	OTHERS		16-04-2019	24-04-2019						
6	129	97056	LWACCv		19-04-2019	24-04-2019						
7	128	98005	LWACCv		17-04-2019	24-04-2019						
8	136	93115	LWACCv		17-04-2019	24-04-2019						
9	133	93116	LWACCv		17-04-2019	24-04-2019						
10	138	98012	LSDD		19-04-2019	24-04-2019						

A form will open.

Enter the data and click on Submit.

Modern Coach Factory, Raebareli
Production Monitoring System

Exit for undefined from Stage: 3

Enter Completion Date:
18-04-2020

Enter Dispatch Date for Quality Check:
18-04-2020

Remarks:
No

Date, if any:
No

Coach No.:
No

Submit Close

Sl. No.	Coach No.	Coach Type	Coach Status	Coach Date	Coach Time	Coach Remarks
1	85	95001	Others	18-04	18-04	
2	8	95002	UACCV	18-04	18-04	
3	79	95103	UACCV	18-04	18-04	
4	84	95009	UACCV	18-04	18-04	
5	90	95009	UACCV	18-04	18-04	
6	92	95048	UACCV	18-04	18-04	
7	77	95085	UACCV	18-04	18-04	
8	16	95094	UACCV	18-04-2019	18-04-2019	
9	89	95042	UACCV	18-04-2019	18-04-2019	
10	91	95010	UACCV	18-04-2019	18-04-2019	

A pop up box for confirming the entry of data will come.

Click OK if you want to enter the same data.

Data has been Saved successfully.

localhost:8080 eyes

Verify data before dispatch, you can not edit after dispatch

OK Cancel

Exit for undefined from Stage: 3

Enter Completion Date:
18-04-2020

Enter Dispatch Date for Quality Check:
18-04-2020

Remarks:
No

Date, if any:
No

Coach No.:
No

Submit Close

Sl. No.	Coach No.	Coach Type	Coach Status	Coach Date	Coach Time	Coach Remarks
1	85	95001	Others	18-04	18-04	
2	8	95002	UACCV	18-04	18-04	
3	79	95103	UACCV	18-04	18-04	
4	84	95009	UACCV	18-04	18-04	
5	90	95009	UACCV	18-04	18-04	
6	92	95048	UACCV	18-04	18-04	
7	77	95085	UACCV	18-04	18-04	
8	16	95094	UACCV	18-04-2019	18-04-2019	
9	89	95042	UACCV	18-04-2019	18-04-2019	
10	91	95010	UACCV	18-04-2019	18-04-2019	

7)Coach Dispatch from Furnishing Shop

Functionalities:

1. Semi Coach Dispatched from Furnishing Shop: A Semi Coach Dispatched from Furnishing Shop table with following properties is displayed

- SNo
- Shell No
- PP side Bogie No
- NPP side Bogie No
- Coach Number
- Remarks
- Dispatched date


List of semi coached dispatched to furnishing shop.



SNo	Shell No	PP side Bogie No	N-PP side Bogie No	Coach Number	Remarks	Dispatched Date
1	93007	190001	190008	456701	exit from furnishing	18-02-2019
2	93086	190908	190157	12345	exit from shell shop	18-02-2019
3	93002	190775	190773	23456789	ch	11-05-2019
4	93103	190105	190104	345623	right	04-04-2019
5	93006			193791		21-08-2019
6	93007	190123	190326	rtjh		30-04-2019
7	97026			194347		10-06-2019
8	93117			194662		19-06-2019

8)List of Furnishing

List of all the Available things in Furnishing Shop



Shell No	Shell Type	Dispatched From Shell	Assembly Date	PP side Bogie No	N-PP side Bogie No	Expected Exit Date	Protocol
91007	LWACCH	1 Apr 2019	17 Feb 2019	190001	190008	12 Aug 23	Inflosure
91003	LWACCH	1 Apr 2019	17 Feb 2019	190103	190117	12 Aug 23	Inflosure
91002	LWACCH	1 Apr 2019	7 Mar 2019	190775	190773	8 Sep 12	Inflosure
91103	LWACCH	1 Apr 2019	7 Mar 2019	190105	190104	18 Oct 7	Inflosure
91004	LWACCH	1 Apr 2019	10 Apr 2019	190107	190106		Inflosure
91007	LWACCH	1 Apr 2019	10 Apr 2019	190123	190126	11 Oct 19	Inflosure
91002	LWACCH	1 Apr 2019	6 Apr 2019	190111	190112	18 Sep 6	Inflosure
91944	LWACCH	4 Apr 2019	6 Apr 2019	190110	190010	18 Oct 12	Inflosure
91002	OWers	4 Apr 2019	6 Apr 2019	190114	190113	18 Oct 12	Inflosure
91971	LWACCH	17 Apr 2019	22 Apr 2019	190114	190247	11 Oct 19	Inflosure
99000	OWers	18 Apr 2019	27 Apr 2019	190124	190343	18 Oct 12	Inflosure
94001	LWACCH	22 Apr 2019	29 Apr 2019	190907	190111	11 Oct 14	Inflosure
91555	LWACCH	23 May 2019	24 Jul 2019	190304	190344	11 Oct 19	Inflosure
99072	PC	23 Sep 2019	19 Nov 2019	190315	190343	11 Oct 19	Inflosure

9)Furnishing Stage Clearance

Functionalities:

A form with following functionalities open.

- Coach
- Furnishing Number
- Stages
- Remarks
- Status

Enter Remarks and Status of a Coach.

Coach	Furnishing Number	Stages	Remark	Status
LWSON SUBMIT	G-252	CBC TESTING	failed	<input type="radio"/> Completed <input type="radio"/> Running <input checked="" type="radio"/> Failed
LWSON SUBMIT	G-252	ELECTRICAL TESTING	no	<input type="radio"/> Completed <input checked="" type="radio"/> Running <input type="radio"/> Failed
HUMSAFAR SUBMIT	384	SHOWER TESTING	start remark	<input type="radio"/> Completed <input type="radio"/> Running <input type="radio"/> Failed

1. Position of Coach: Report to find the position of a particular Coach.

Click on Position of Coach on toolbar.

Coach	Furnishing Number	Stages	Remark	Status
LWSON SUBMIT	G-252	CBC TESTING	failed	<input type="radio"/> Completed <input type="radio"/> Running <input checked="" type="radio"/> Failed
LWSON SUBMIT	G-252	ELECTRICAL TESTING	no	<input type="radio"/> Completed <input checked="" type="radio"/> Running <input type="radio"/> Failed
HUMSAFAR SUBMIT	384	SHOWER TESTING	start remark	<input type="radio"/> Completed <input type="radio"/> Running <input type="radio"/> Failed

Enter first two digits of the Furnishing number of the coach whose position you have to find.



When you enter first two digits, all available furnishing number comes in a drop-down list.

Select the furnishing number.



Click on Confirm.



You can see the position of Coach.

Modern Coach Factory, Raebareli
Production Monitoring System

Add + Dashboard Production Module Maintenance Management Utilization

Furnishing Stage Clearance

Select the Furnishing number: Confirm Account

SubstageDescription	TestingStartDate	TestingEndDate	Remarks
FLOORING	2019-06-29	2019-06-28	

Back

2. Failed Shells: Report for the shells failed.

Click on Failed Shells in toolbar.




Modern Coach Factory, Raebareli

Production Monitoring System

Account

Position of Coach

Failed Shells

Completed stage in interval

Shells in a Stage

Coach	Furnishing Number	Stages	Remark	Status
LWSCN	G-252	CBC TESTING	Failed	<input type="radio"/> Completed <input type="radio"/> Running <input checked="" type="radio"/> Failed
SUBMIT				
LWSCN	G-252	ELECTRICAL TESTING	Nil	<input type="radio"/> Completed <input checked="" type="radio"/> Running <input type="radio"/> Failed
SUBMIT				
HUMSAFAR	384	SHOWER TESTING	Error Occured	<input type="radio"/> Completed <input type="radio"/> Running <input type="radio"/> Failed
SUBMIT				

List of failed shells.

Modern Coach Factory, Raebareli
Production Monitoring System

Add + Dashboard Production Module Maintenance Management Utilization Furnishing Stage Clearance

Account

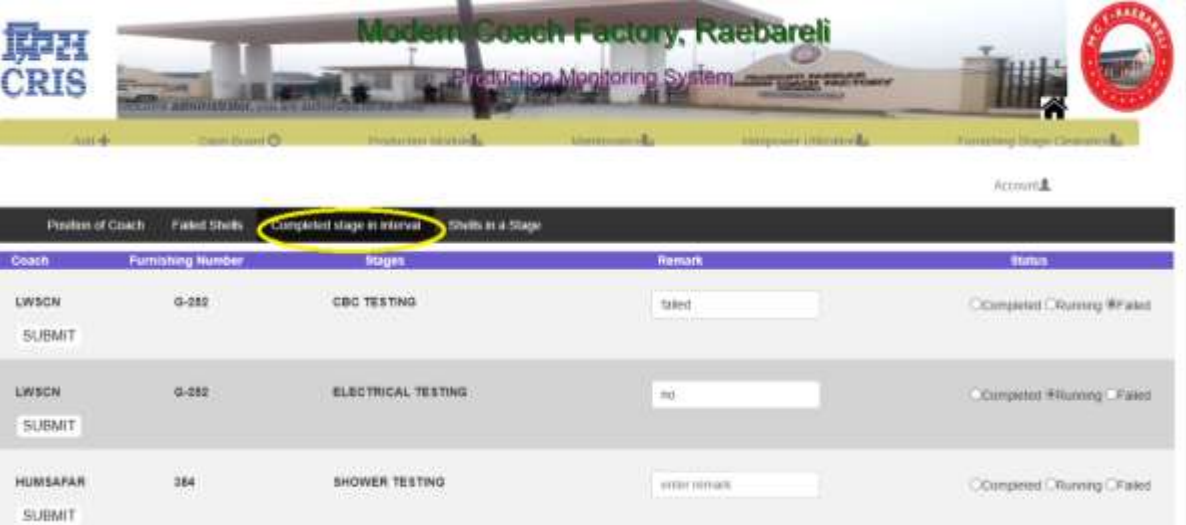
All the shells in failed stage:

Shell Number	Furnishing Number	Coach Type	Remark	Failure causing Stage	Current Stage
97216	G-252	LWSCN	Failed	PLUMBING	CBC TESTING
97204	1129	LWSCN	Failed due to broken rod	FLOORING	PVC
99026	1178	LWACW	error occurred	FLOORING	PVC

Back

3. Completed Stage in interval: Report of Stages completed in a given interval of days.

Click on Completed Stages in Interval in toolbar.



Coach	Furnishing Number	Stages	Remark	Status
LWSON	G-252	CBC TESTING	failed	<input type="radio"/> Completed <input type="radio"/> Running <input checked="" type="radio"/> Failed
LWSON	G-252	ELECTRICAL TESTING	nd	<input type="radio"/> Completed <input checked="" type="radio"/> Running <input type="radio"/> Failed
HUMSAFAR	364	SHOWER TESTING	enter remark	<input type="radio"/> Completed <input type="radio"/> Running <input type="radio"/> Failed

Enter the From and To date.

Note: to date can not be less than from Date.



Click on Submit.



You can see the report.



Modern Coach Factory, Raebareli
Production Monitoring System

Select the Furnishing number:


From Date: 09-04-2020 To Date: 30-04-2020

[SUBMIT](#) [Back](#)

Furnishing Number	Substage Description	Testing status	Testing Start Date	Testing End Date	Remarks
No Data	No Data	No Data	No Data	No Data	No Data

4. Shells in a Stage: Report of Shell that is in a particular stage.

Click on Shells in a Stage in toolbar.



Modern Coach Factory, Raebareli
Production Monitoring System

[Add](#) [Coach Board](#) [Production History](#) [Maintenance](#) [Materpower \(Reports\)](#) [Furnishing Stage Overview](#)

[Account](#)

Position of Coach Filed filters Completed stage in interval **Shells in a Stage**

Coach	Furnishing Number	Stages	Remark	Status
LWSON SUBMIT	G-282	CBC TESTING	<input type="text" value="failed"/>	<input type="radio"/> Completed <input checked="" type="radio"/> Running <input type="radio"/> Failed
LWSON SUBMIT	G-282	ELECTRICAL TESTING	<input type="text" value="no"/>	<input type="radio"/> Completed <input checked="" type="radio"/> Running <input type="radio"/> Failed
HUMSAFAR SUBMIT	084	SHOWER TESTING	<input type="text" value="enter remark"/>	<input type="radio"/> Completed <input type="radio"/> Running <input type="radio"/> Failed

Select the Stage.

Modern Coach Factory, Raebareli
Production Monitoring System

Enter Stage :

ALARM LEAKAGE CLEARANCE

Confirm Back

Click on Submit.

Modern Coach Factory, Raebareli
Production Monitoring System

Enter Stage :

ALARM LEAKAGE CLEARANCE

Confirm Back

You can see the Report.

Modern Coach Factory, Raebareli
Production Monitoring System

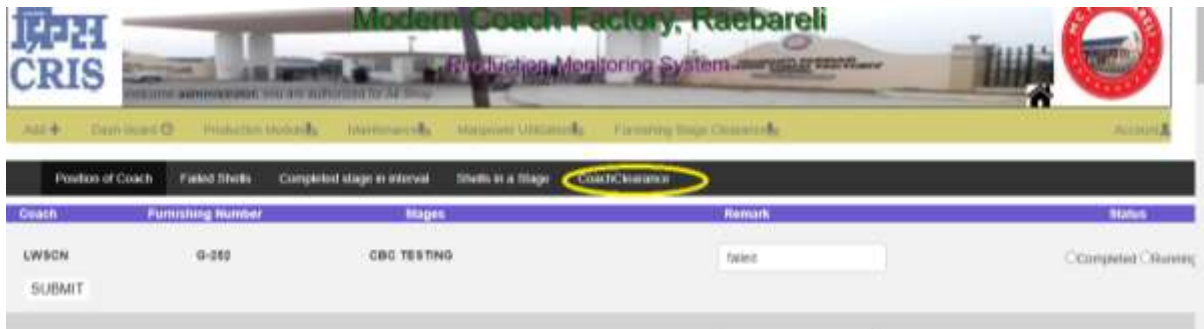
Enter Stage :

ALARM LEAKAGE CLEARANCE

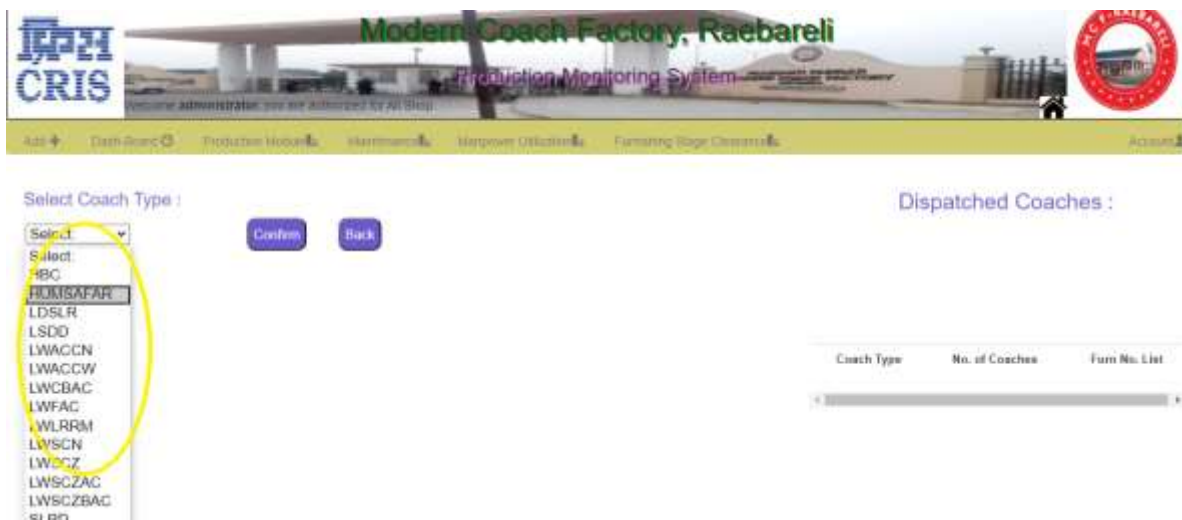
Confirm Back

Furnishing Asset Id	Shell Number	Furnishing Number	Coach Type	Substage Description
420	97216	K-258	LWSCN	ALARM LEAKAGE CLEARANCE
421	90065	DB4	HUMSAFAR	ALARM LEAKAGE CLEARANCE

5. Coach Clearance: Report of the properties that has been cleared /approved by Furnishing.
- Click on Coach Clearance in toolbar.



Select the Coach Type for which you want to see the Report.



Click on Confirm.



You can see the report.

Modern Coach Factory, Raebareli
Production Monitoring System

Navigation Links: Add, Dash Board, Production Monitor, Maintenance, Wagoner Utilization, Furnishing Shop Overview, Account

Select Coach Type : HUMSAFAR [Confirm] [Back]

Dispatched Coaches :

Furn No.	FLOOR	PVC	ALARM LEAKAGE	ELEC. IB	PARTITION	PANEL CUL	ELEC. FIT	RMPU	PP DRESS	S A B	PLUMB	LOWER	SHOWER TEST	ELE IX
384	Y	Y	Y	Y	Y	Y	Y	Y	Y	Y	Y	Y	N	N
376	N	N	N	N	N	N	N	N	N	N	N	N	N	N
385	N	N	N	N	N	N	N	N	N	N	N	N	N	N

Coach Type No. of Coaches Furn No. List

10) Reports

- Production Dispatch
 - Coach Production Status Report
 - Furnishing Monthly Production
 - Furnishing Quaterly Production
 - Coach Dispatch as on
 - Coach Waiting to dispatch monthly
 - Coach dispatch monthly
 - Coach holding position monthly
 - Coach awaiting to dispatch yearly
 - Coach dispatched yearly
- Traceability item of furnishing shop
- Missing data entry furnishing
- List of Coach Dispatch to railway
- Staff position at Furnishing Shop as on
- Variant wise avg duration of Coach in furnishing shop
- Coach holding position yearly
- CRE LHB POWERCAR REPORT
- Safety Parameter DA SET report