

The background of the image shows the lower legs and yellow shorts of three basketball players. Each short has a large purple letter 'M' on the side. The players are wearing black socks and black sneakers. The overall lighting is dark, with the players' legs and shorts being the primary light source.

The FAB5 HOUSING

PRESENTED BY: SEOBIN YOON, MARK CHUA, FAHAR ZAHEER, STEPHANIE NICKERSON, & THOMAS JOHNSON

Median Housing Price & Income in 2017 - 2019



01

Background

04

Data Analysis

02

Data Integration

05

Future Prospects

03

Data Visualization

06

Q&A



Background & Objectives

Background:

- The top 10 metropolitan statistical cities:
New York, Los Angeles, Chicago, Dallas, Houston, Washington DC, Miami, Philadelphia, Atlanta, Phoenix.
- Data Sources:
 - US median household incomes (Census Bureau)
 - US Median Housing Price (Zillow)

Project Objectives:

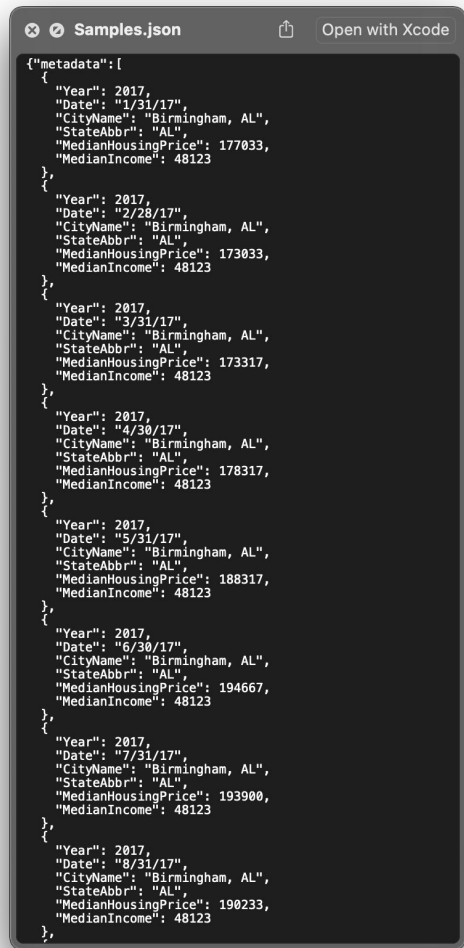
- Observe the trends of housing price & income for 2017 - 2019
- Compare the US top 10 metropolitan cities'
- Provide information for those who are interested in relocation or investing



Data Integration

Data Cleaning (Extract & Transform):

- Pivot & join tables in PostgreSQL
- Connect Postgres database to flask
- Query data using SQLAlchemy and output the data as a JSON file



```

Samples.json
Open with Xcode

{"metadata": [
  {
    "Year": 2017,
    "Date": "1/31/17",
    "CityName": "Birmingham, AL",
    "StateAbbr": "AL",
    "MedianHousingPrice": 177033,
    "MedianIncome": 48123
  },
  {
    "Year": 2017,
    "Date": "2/28/17",
    "CityName": "Birmingham, AL",
    "StateAbbr": "AL",
    "MedianHousingPrice": 173033,
    "MedianIncome": 48123
  },
  {
    "Year": 2017,
    "Date": "3/31/17",
    "CityName": "Birmingham, AL",
    "StateAbbr": "AL",
    "MedianHousingPrice": 173317,
    "MedianIncome": 48123
  },
  {
    "Year": 2017,
    "Date": "4/30/17",
    "CityName": "Birmingham, AL",
    "StateAbbr": "AL",
    "MedianHousingPrice": 178317,
    "MedianIncome": 48123
  },
  {
    "Year": 2017,
    "Date": "5/31/17",
    "CityName": "Birmingham, AL",
    "StateAbbr": "AL",
    "MedianHousingPrice": 188317,
    "MedianIncome": 48123
  },
  {
    "Year": 2017,
    "Date": "6/30/17",
    "CityName": "Birmingham, AL",
    "StateAbbr": "AL",
    "MedianHousingPrice": 194667,
    "MedianIncome": 48123
  },
  {
    "Year": 2017,
    "Date": "7/31/17",
    "CityName": "Birmingham, AL",
    "StateAbbr": "AL",
    "MedianHousingPrice": 193900,
    "MedianIncome": 48123
  },
  {
    "Year": 2017,
    "Date": "8/31/17",
    "CityName": "Birmingham, AL",
    "StateAbbr": "AL",
    "MedianHousingPrice": 190233,
    "MedianIncome": 48123
  },
  {
    "Year": 2017,
    "Date": "9/30/17",
    "CityName": "Birmingham, AL",
    "StateAbbr": "AL",
    "MedianHousingPrice": 188317,
    "MedianIncome": 48123
  },
  {
    "Year": 2017,
    "Date": "10/31/17",
    "CityName": "Birmingham, AL",
    "StateAbbr": "AL",
    "MedianHousingPrice": 177033,
    "MedianIncome": 48123
  },
  {
    "Year": 2017,
    "Date": "11/30/17",
    "CityName": "Birmingham, AL",
    "StateAbbr": "AL",
    "MedianHousingPrice": 173033,
    "MedianIncome": 48123
  },
  {
    "Year": 2017,
    "Date": "12/31/17",
    "CityName": "Birmingham, AL",
    "StateAbbr": "AL",
    "MedianHousingPrice": 177033,
    "MedianIncome": 48123
  }
]
```

Data Visualization

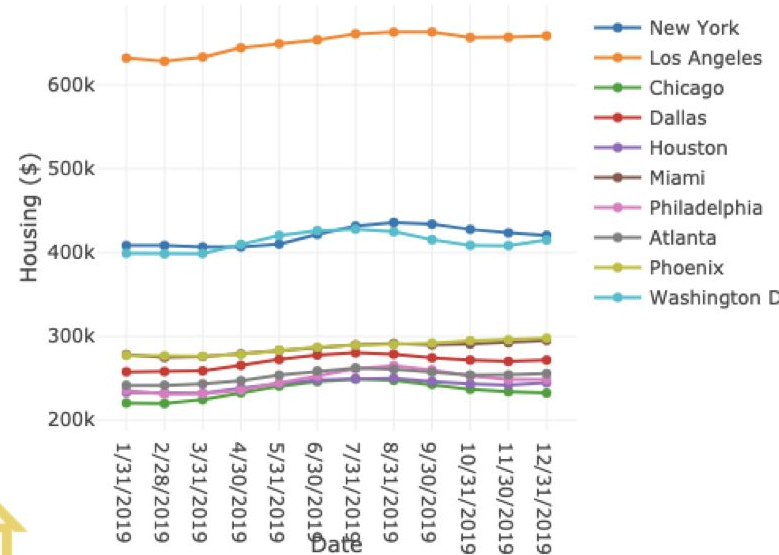
INTERACTIVE DEMO



Who's making the BIG BUCKS?

Between 2017 and 2019 Los Angeles have had the highest median income of all the 10 cities.

That high income also comes with the highest median housing prices.



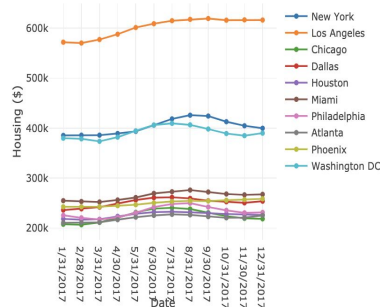
Data Analysis

- Miami consistently has the **lowest** median income but not the lowest median house price.
- Chicago had the **lowest** median **house price** each year between 2017 and 2019.
- In many ways the Atlanta is nondescript. Median income was middle of the road all three years and so was the median house price.

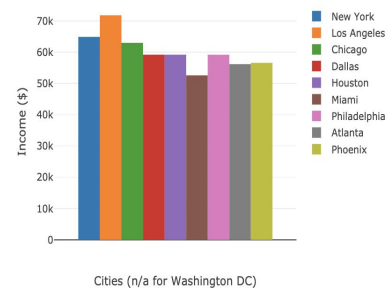
See by Year:

2017 ▾

Median Housing Price of Top 10 Metro cities in the US



Median Income of Top 10 Metro cities in the US



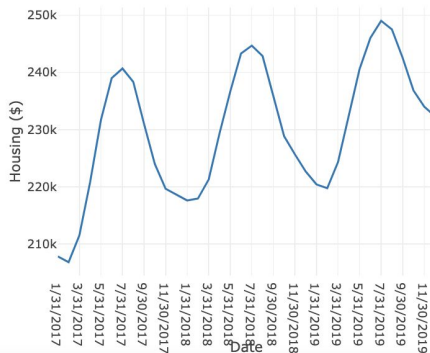
Data Analysis

- General Increase over the year
- Housing prices typically increase during summer and decrease in winter except the cities where have less impact on winter

See by City:

Chicago, IL

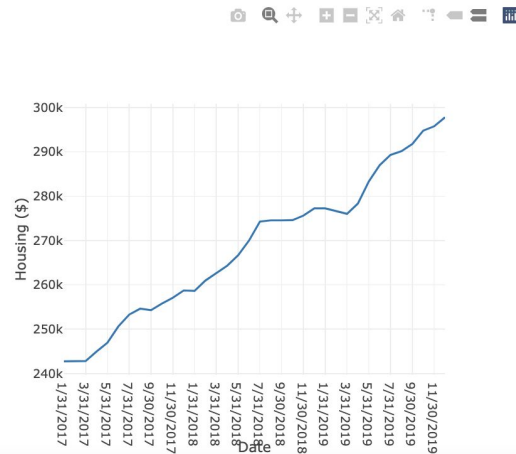
Median Housing Price of the Selected City



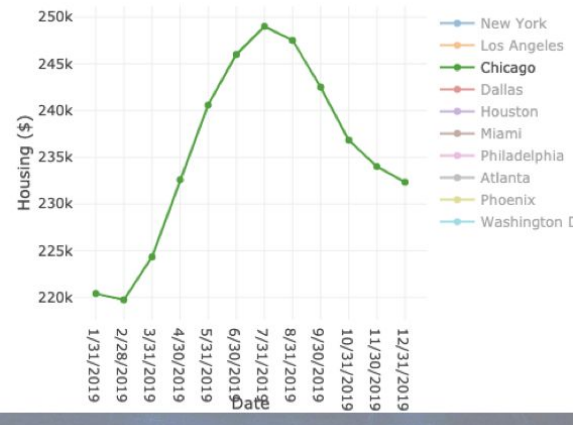
See by City:

Phoenix, AZ

Median Housing Price of the Selected City



If beautiful summers and cold winters are appealing to you, look no further than the Chicago, Illinois. With the lowest median home prices but the third highest incomes, your money goes further in the Windy City.



Future Prospects

- Our project provides insights for those who are interested in housing prices of big cities
- Our project may potentially provide the impact of Covid-19 pandemic to housing price and income as the data becomes available.





Thank you!
Any Questions...?

