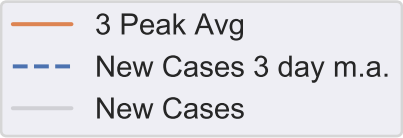


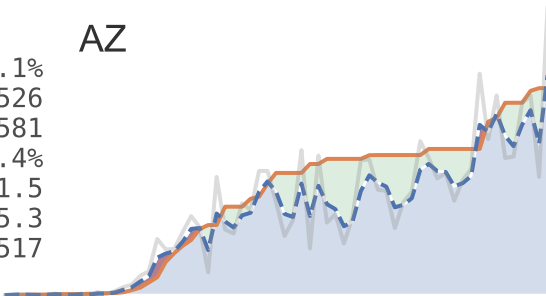
State's New Cases vs Peak Cases
Hot Zone (>80%), 20 States / Terr's

Data Source: The COVID Tracking Project
As-Of Date: 08-May-2020



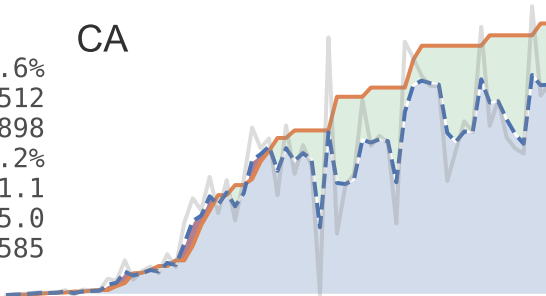
AZ

Peak Cover: 86.1%
Cases: 10,526
New Cases: 581
DGR 4d m.a.: 4.4%
GF 4d m.a.: 1.5
GF4d 14d sum: 15.3
Fatalities: 517



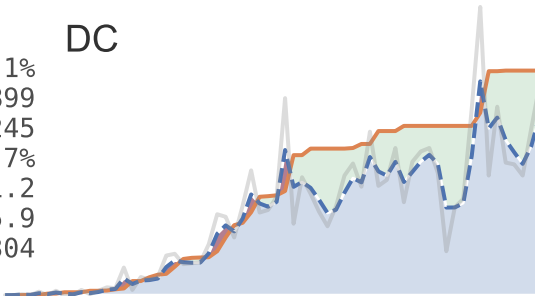
CA

Peak Cover: 80.6%
Cases: 62,512
New Cases: 1,898
DGR 4d m.a.: 3.2%
GF 4d m.a.: 1.1
GF4d 14d sum: 15.0
Fatalities: 2,585



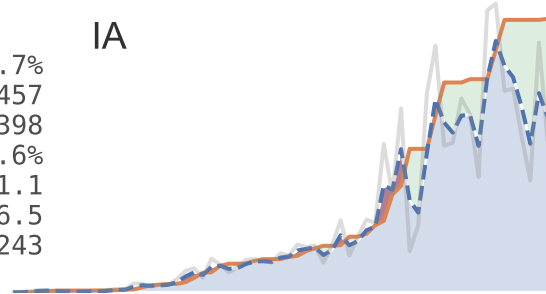
DC

Peak Cover: 81.1%
Cases: 5,899
New Cases: 245
DGR 4d m.a.: 3.7%
GF 4d m.a.: 1.2
GF4d 14d sum: 15.9
Fatalities: 304



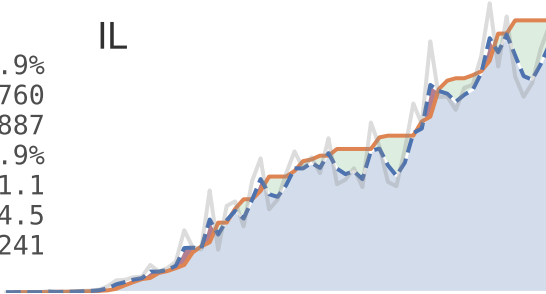
IA

Peak Cover: 91.7%
Cases: 11,457
New Cases: 398
DGR 4d m.a.: 4.6%
GF 4d m.a.: 1.1
GF4d 14d sum: 16.5
Fatalities: 243



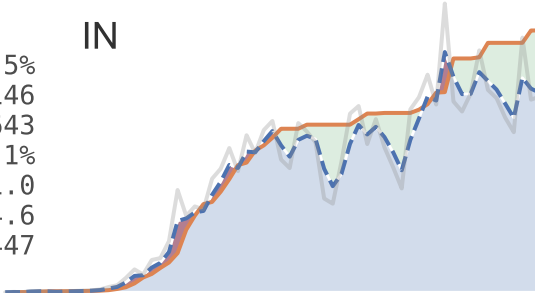
IL

Peak Cover: 96.9%
Cases: 73,760
New Cases: 2,887
DGR 4d m.a.: 3.9%
GF 4d m.a.: 1.1
GF4d 14d sum: 14.5
Fatalities: 3,241



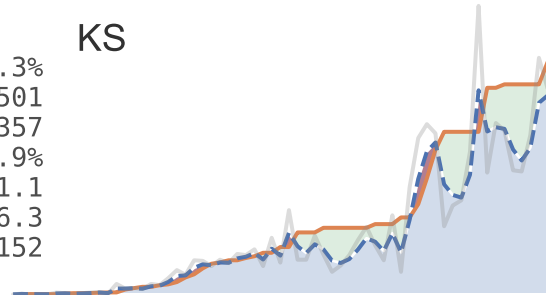
IN

Peak Cover: 93.5%
Cases: 23,146
New Cases: 643
DGR 4d m.a.: 3.1%
GF 4d m.a.: 1.0
GF4d 14d sum: 14.6
Fatalities: 1,447



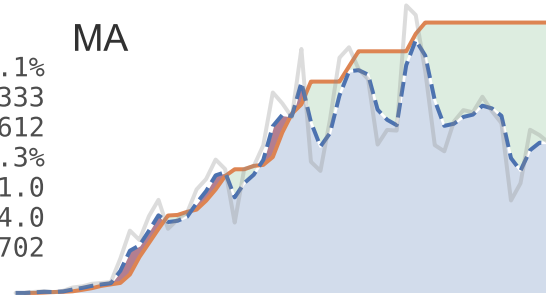
KS

Peak Cover: 86.3%
Cases: 6,501
New Cases: 357
DGR 4d m.a.: 5.9%
GF 4d m.a.: 1.1
GF4d 14d sum: 16.3
Fatalities: 152



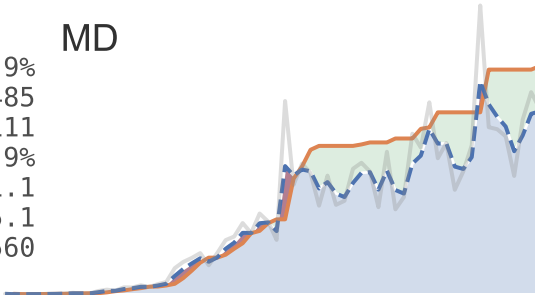
MA

Peak Cover: 83.1%
Cases: 75,333
New Cases: 1,612
DGR 4d m.a.: 2.3%
GF 4d m.a.: 1.0
GF4d 14d sum: 14.0
Fatalities: 4,702



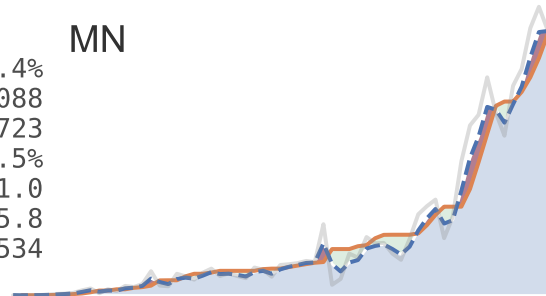
MD

Peak Cover: 86.9%
Cases: 30,485
New Cases: 1,111
DGR 4d m.a.: 3.9%
GF 4d m.a.: 1.1
GF4d 14d sum: 15.1
Fatalities: 1,560



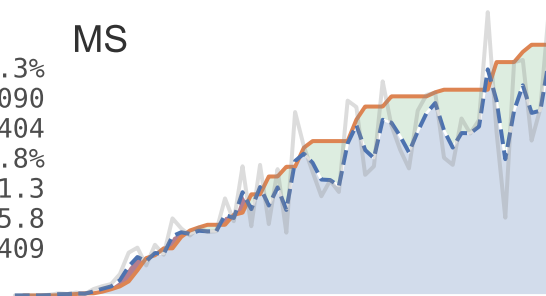
MN

Peak Cover: 107.4%
Cases: 10,088
New Cases: 723
DGR 4d m.a.: 8.5%
GF 4d m.a.: 1.0
GF4d 14d sum: 15.8
Fatalities: 534



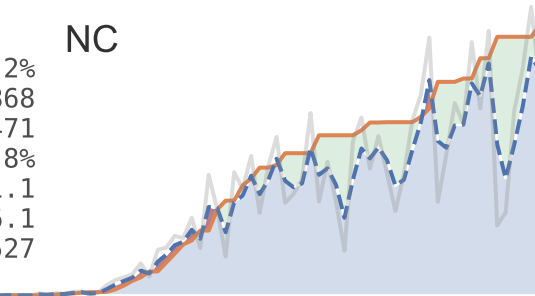
MS

Peak Cover: 89.3%
Cases: 9,090
New Cases: 404
DGR 4d m.a.: 3.8%
GF 4d m.a.: 1.3
GF4d 14d sum: 15.8
Fatalities: 409



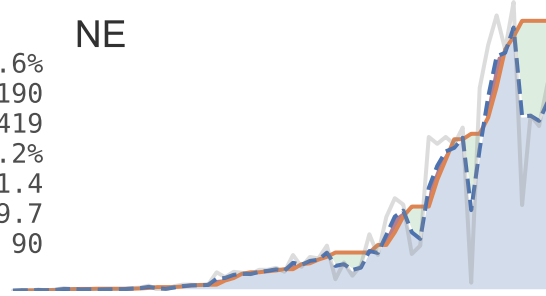
NC

Peak Cover: 85.2%
Cases: 13,868
New Cases: 471
DGR 4d m.a.: 3.8%
GF 4d m.a.: 1.1
GF4d 14d sum: 16.1
Fatalities: 527



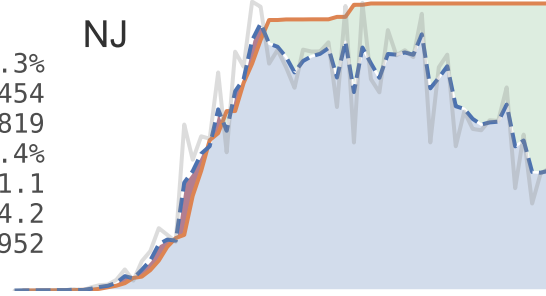
NE

Peak Cover: 94.6%
Cases: 7,190
New Cases: 419
DGR 4d m.a.: 6.2%
GF 4d m.a.: 1.4
GF4d 14d sum: 39.7
Fatalities: 90



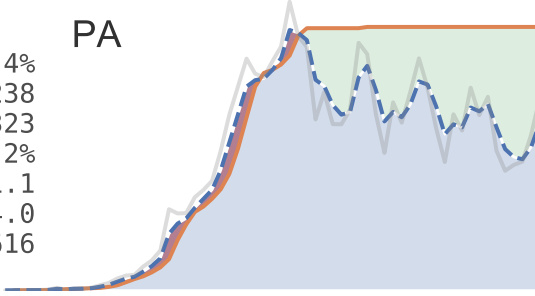
NJ

Peak Cover: 81.3%
Cases: 135,454
New Cases: 1,819
DGR 4d m.a.: 1.4%
GF 4d m.a.: 1.1
GF4d 14d sum: 14.2
Fatalities: 8,952



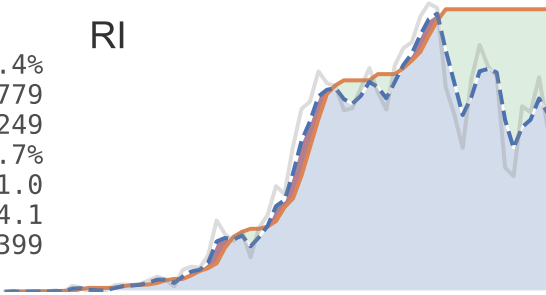
PA

Peak Cover: 81.4%
Cases: 54,238
New Cases: 1,323
DGR 4d m.a.: 2.2%
GF 4d m.a.: 1.1
GF4d 14d sum: 14.0
Fatalities: 3,616



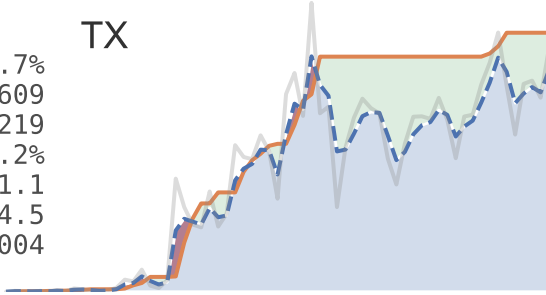
RI

Peak Cover: 90.4%
Cases: 10,779
New Cases: 249
DGR 4d m.a.: 2.7%
GF 4d m.a.: 1.0
GF4d 14d sum: 14.1
Fatalities: 399



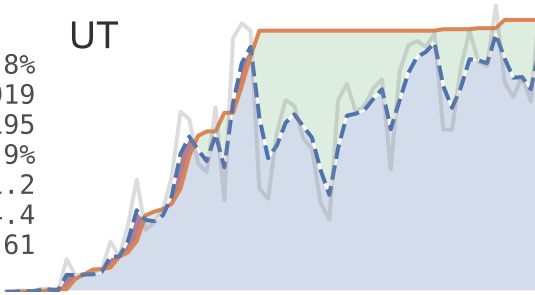
TX

Peak Cover: 82.7%
Cases: 36,609
New Cases: 1,219
DGR 4d m.a.: 3.2%
GF 4d m.a.: 1.1
GF4d 14d sum: 14.5
Fatalities: 1,004



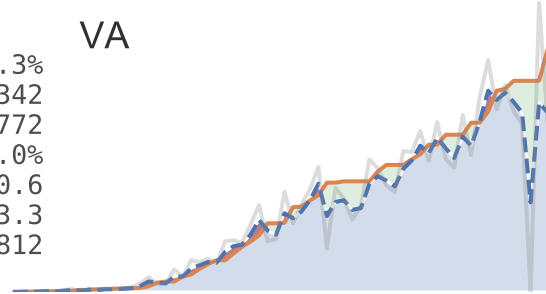
UT

Peak Cover: 80.8%
Cases: 5,919
New Cases: 195
DGR 4d m.a.: 2.9%
GF 4d m.a.: 1.2
GF4d 14d sum: 14.4
Fatalities: 61



VA

Peak Cover: 97.3%
Cases: 22,342
New Cases: 772
DGR 4d m.a.: 4.0%
GF 4d m.a.: 0.6
GF4d 14d sum: 13.3
Fatalities: 812



WI

Peak Cover: 91.7%
Cases: 9,590
New Cases: 375
DGR 4d m.a.: 3.9%
GF 4d m.a.: 1.1
GF4d 14d sum: 14.9
Fatalities: 384

