

16K

Units Sold

1.22bn

Sales

1bn

Gross Sales

285.62M

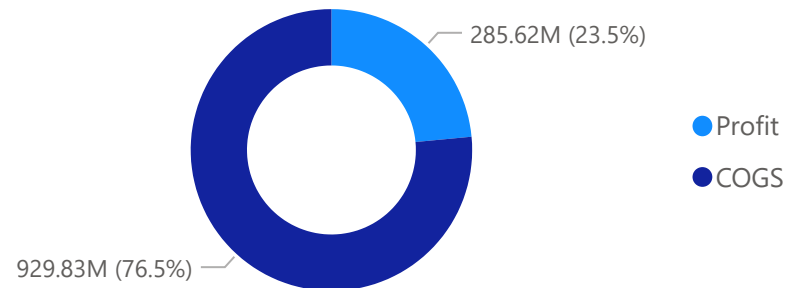
Profit

Country	Units Sold	Car Model	Units Sold	Sales	Profit
Canada	3167	Honda City	1947	107,809,447.65	25,202,131.65
France	3010	Mahindra Thar	2723	203,829,401.05	47,861,951.65
Germany	3452	Maruti Suzuki Ertiga	4385	364,909,854.33	85,839,684.32
Japan	694	Skoda Octavla	2203	201,577,301.44	47,353,642.84
Mexico	2564	TATA PUNCH	2696	164,566,563.94	38,742,087.14
United States of America	2899	Tata Tiago	1832	172,762,876.07	40,625,112.87
Total	15786	Total	15786	1,215,455,444.47	285,624,610.47

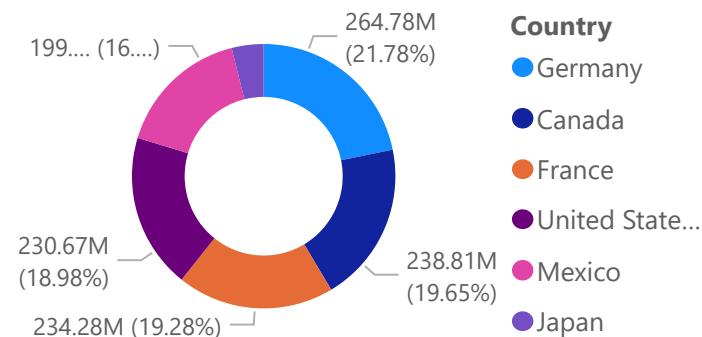
Segment	Units Sold	Profit
Dealer	1992	35,381,529.46
Enterprise	2112	40,080,204.28
Government	7242	132,256,330.58
Local market	2059	37,738,528.15
Small Business	2381	40,168,018.00
Total	15786	285,624,610.47

Year	Profit
2020	76,766,134.77
2021	208,858,475.70
Total	285,624,610.47

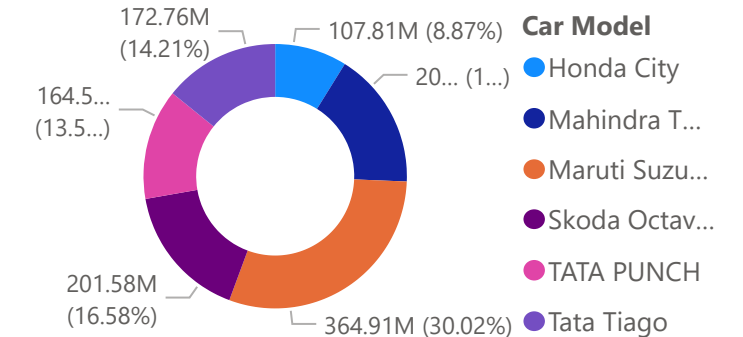
Profit and COGS



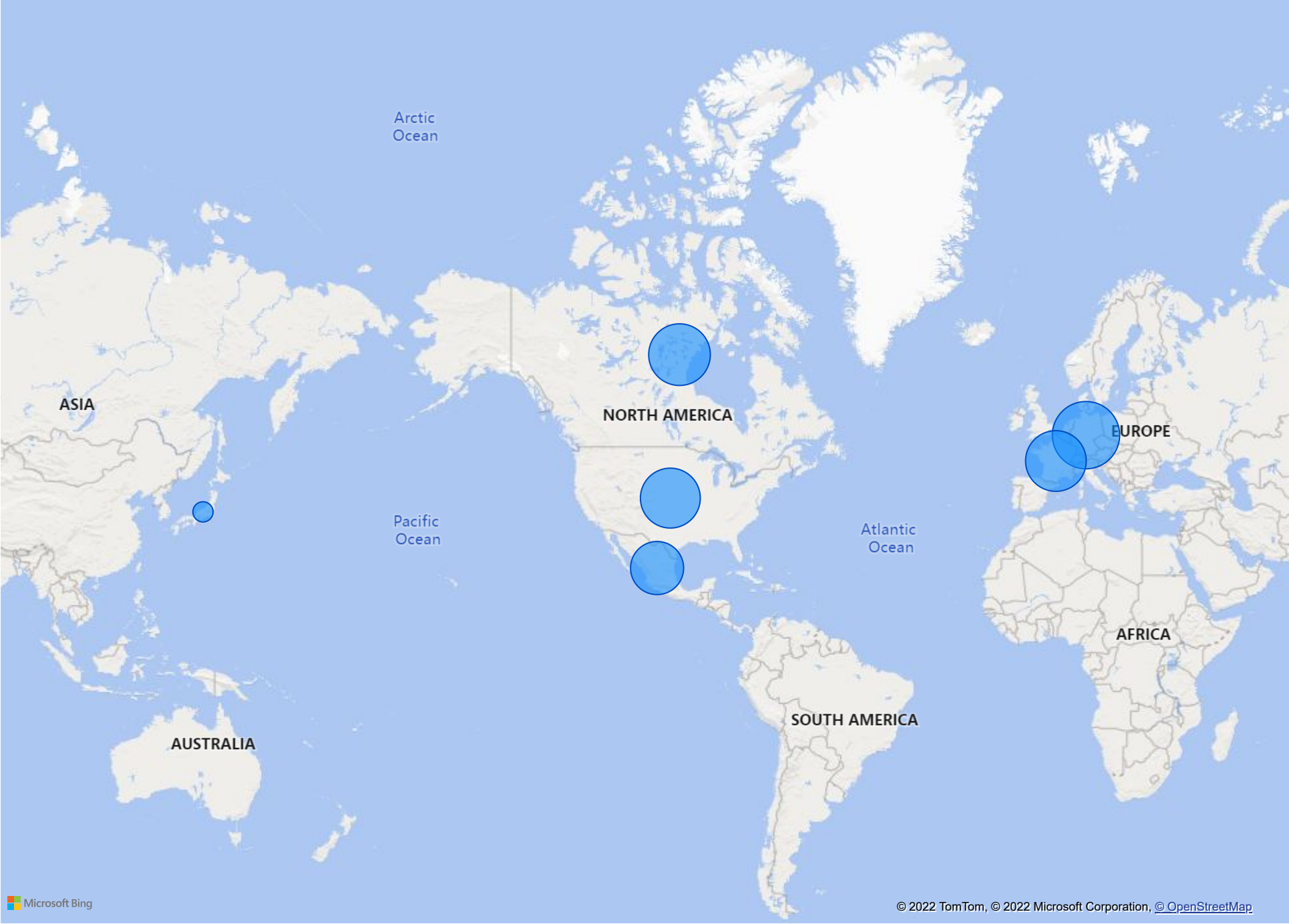
Sales by Country



Sales by Car Model



Sales by Country



Units Sold by Country and Car Model

