

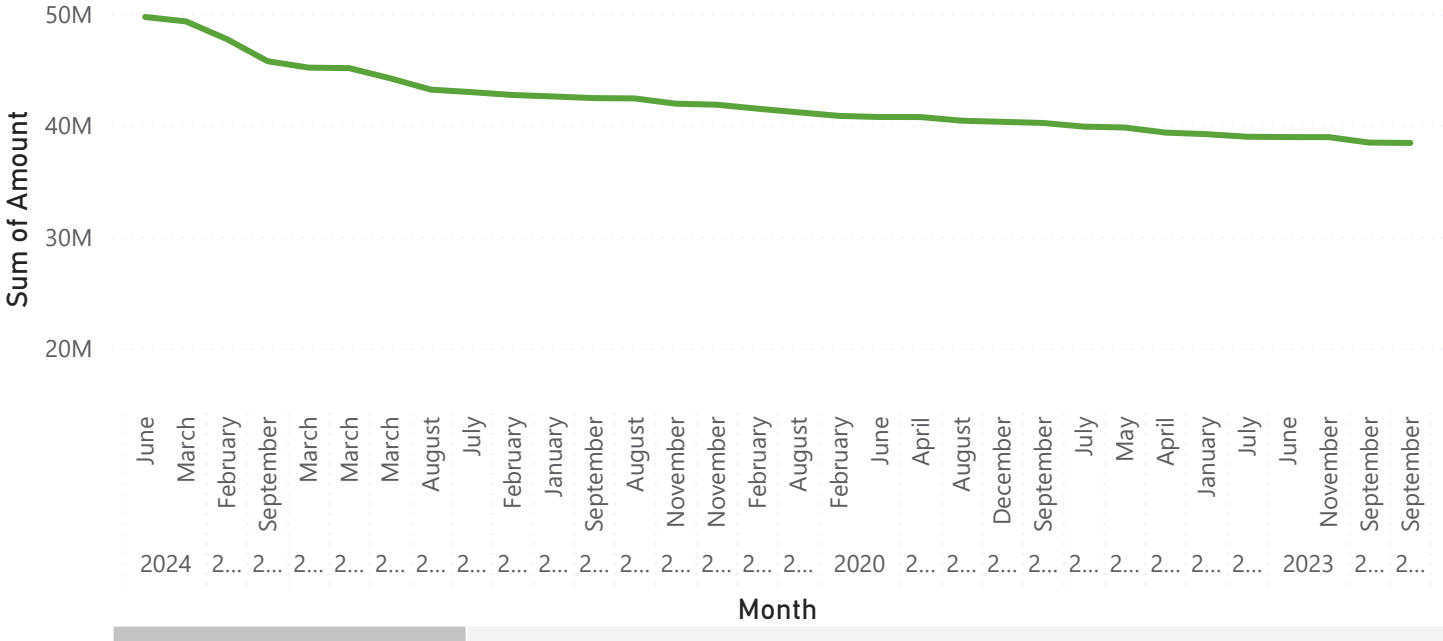
**4bn**

Sum of Amount

**3M**

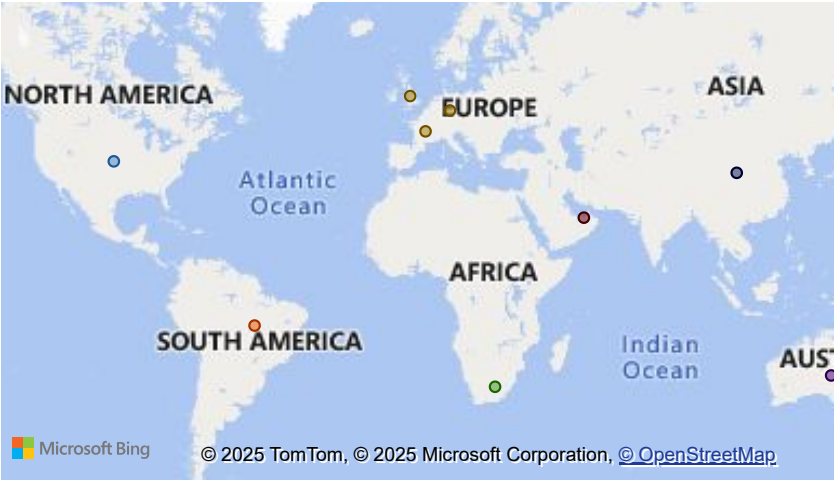
Sum of Quantity

Sum of Amount by Year and Month

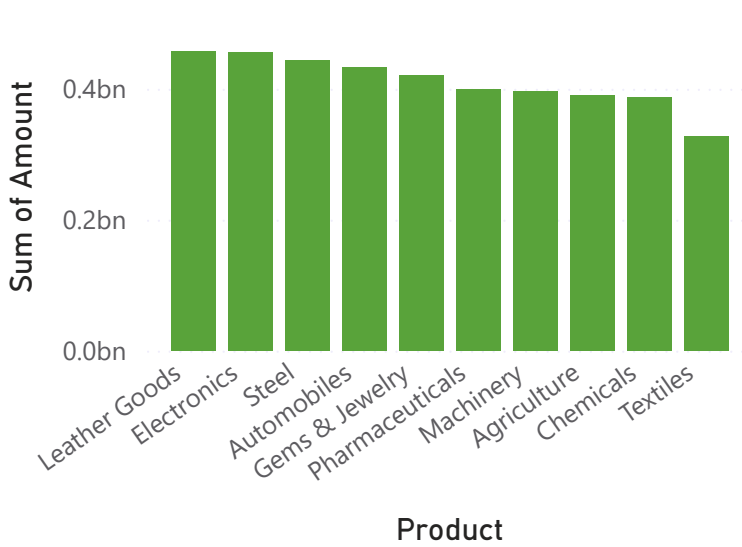


Country and Region

Region ● Africa ● Asia ● Europe ● Middle East ● North Am... ▶



Sum of Amount by Product



Year

- ☐ 2015
- ☐ 2016
- ☐ 2017
- ☐ 2018
- ☐ 2019
- ☐ 2020
- ☐ 2021
- ☐ 2022

Region

- ☐ Africa
- ☐ Asia
- ☐ Europe
- ☐ Middle East
- ☐ North America
- ☐ Oceania
- ☐ South America

Subcategory

- ☐ Bags & Shoes
- ☐ Cotton Fabrics
- ☐ Electric Cars
- ☐ Gold Jewelry
- ☐ Industrial Equi...
- ☐ Iron Sheets
- ☐ Organic Chemi...
- ☐ Smartphones

Country

- ☐ Australia
- ☐ Brazil
- ☐ China
- ☐ France
- ☐ Germany
- ☐ Japan
- ☐ South Africa
- ☐ UAE
- ☐ UK

Product

- ☐ Agriculture
- ☐ Automobiles
- ☐ Chemicals
- ☐ Electronics
- ☐ Gems & Jewelry
- ☐ Leather Goods
- ☐ Machinery
- ☐ Pharmaceuticals
- ☐ Steel