

Presence Insight

91.82%

9.44%

1.18%

presence %

WHF %

SL %

Employee code	presence %	present Days	WHF %
Atq -374	84.62%	11	45.45%
Atq -398	92.31%	12	41.67%
Atq -453	92.31%	12	33.33%
Atq -405	96.15%	25	24.00%
Atq -348	94.44%	17	23.53%
Atq -418	100.00%	26	23.08%
Atq -419	96.15%	25	20.00%
Atq -343	100.00%	13	15.38%
Atq -408	80.77%	11	14.29%
Ata -459	100.00%	15	13.33%
Total	91.82%	938	9.44%

Name	22	3 June, 2022	6 June, 2022	7 June, 2022	8 Jun
Zaiden Wheeler					
Xiomara Ruiz	P	SL	P	P	P
Will Mahoney	P	P	P	P	P
Weston Horton	P	P	P	P	P
Tucker Austin	P	P	P	P	P
Trystan Ortega	LWP	P	P	P	LWP
Tori Shannon	P	P	P	P	P
Titus Andersen	P	P	P	P	P
Thanos Thakur	P	P	P	P	P
Sofia Solis	P	P	P	P	P
Samuel Murray	P	P	P	P	P
Total	BL	BRL	HLWP	BRL	

Apr 22

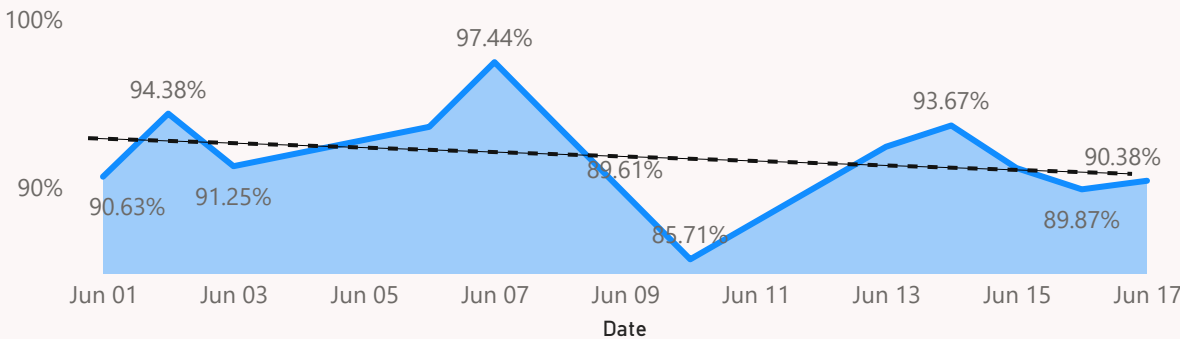
May 22

Jun 22

4/1/2022

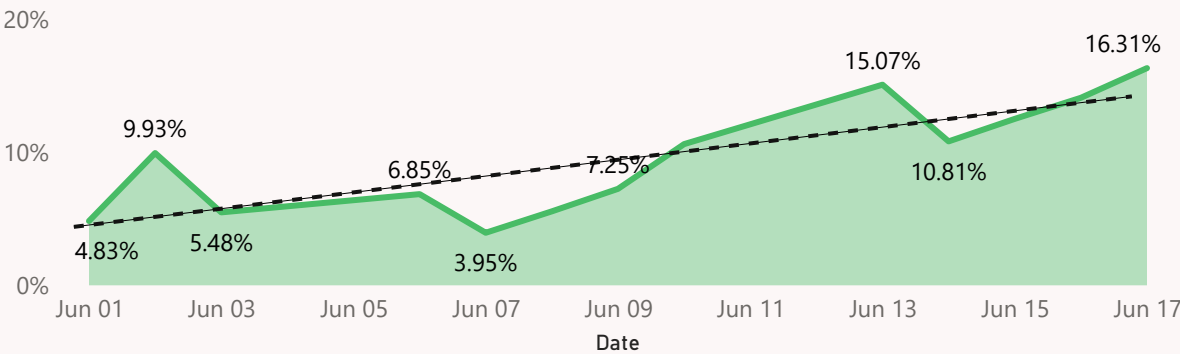
6/17/2022

% of Attendance over time



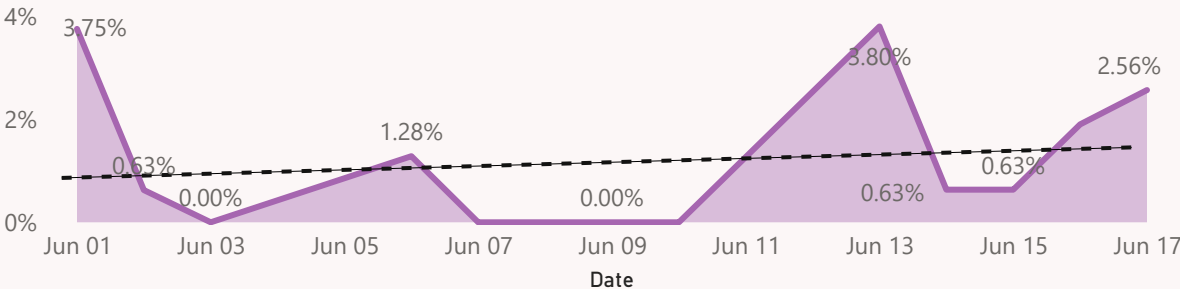
day of week	presence %
Tue	95.54%
Mon	92.99%
Wed	91.74%
Thu	91.31%
Fri	89.15%
Total	91.82%

% of WFH over time



day of week	WHF %
Fri	10.74%
Mon	10.96%
Thu	10.44%
Tue	7.33%
Wed	7.62%
Total	9.44%

% of SL over time



day of week	SL %
Fri	0.85%
Mon	2.55%
Thu	0.85%
Tue	0.32%
Wed	1.48%
Total	1.18%

SL - Sick Leave, WFH - Work From Home