

Group

(2)

Create Group

Name

Peer

search

select

Description

Group

| | |
|----------------------|----------------------|
| <input type="text"/> | <input type="text"/> |
| <input type="text"/> | <input type="text"/> |
| <input type="text"/> | <input type="text"/> |
| <input type="text"/> | <input type="text"/> |

Green - accepted

Red - Rejected

Yellow - pending

or table form

Save

Cancel

| Peer | Status |
|------|--------|
| | |
| | |
| | |

on save send invitation to Peers

View Group

Create +

| Sr. No | Group | Actions |
|--------|--------|---------------------------------------|
| 1 | AI CSE | <input type="button" value="view"/> |
| 2 | | <input type="button" value="update"/> |
| 3 | | <input type="button" value="delete"/> |
| 4 | | |

view
update
delete

Peer numbers
(Accepted/Invited)

Landing Page

Invitation Page

Group Invitations

Invited by ace@gmail.com - name

| | |
|-------------|-------------------------------------|
| Group Name | <input checked="" type="checkbox"/> |
| Description | <input type="checkbox"/> |

| | |
|----------------------|-------------------------------------|
| <input type="text"/> | <input checked="" type="checkbox"/> |
| <input type="text"/> | <input type="checkbox"/> |

3

Topic

Name

Peers

| | | |
|----------------------|----------------------|----------------------|
| <input type="text"/> | <input type="text"/> | <input type="text"/> |
| <input type="text"/> | <input type="text"/> | <input type="text"/> |

Mentors

| | | |
|----------------------|----------------------|----------------------|
| <input type="text"/> | <input type="text"/> | <input type="text"/> |
| <input type="text"/> | <input type="text"/> | <input type="text"/> |


Description

Purpose / specialize for


Pre-requisite

Status ☐ Done/Completed

Topic Landing Page Two View: 1. Table View 2. Calendar View



Calendar View:



Invitation Page


Tabs:

Group Invitation | Peer Invitation | Mentor Invitation | Topic Invitation

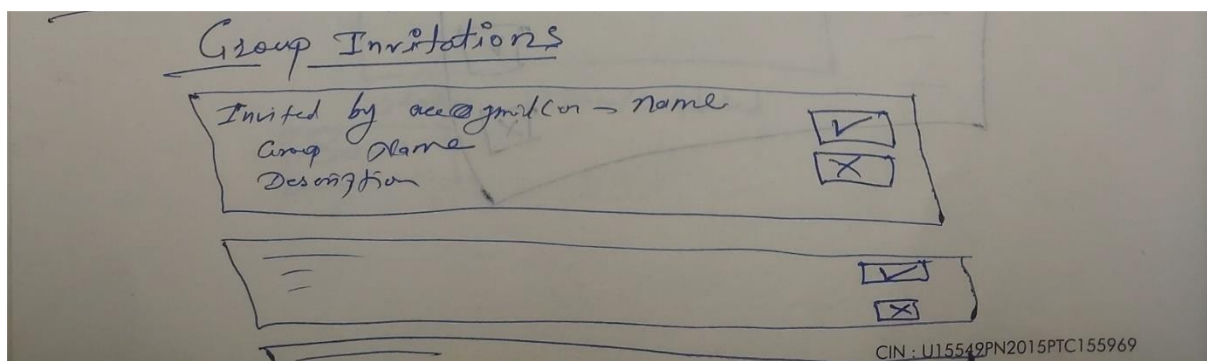
On Each click

Show List of Invitations

For example topic invitation



Group invitation exmaple



Same for Peer and Mentor invitation....

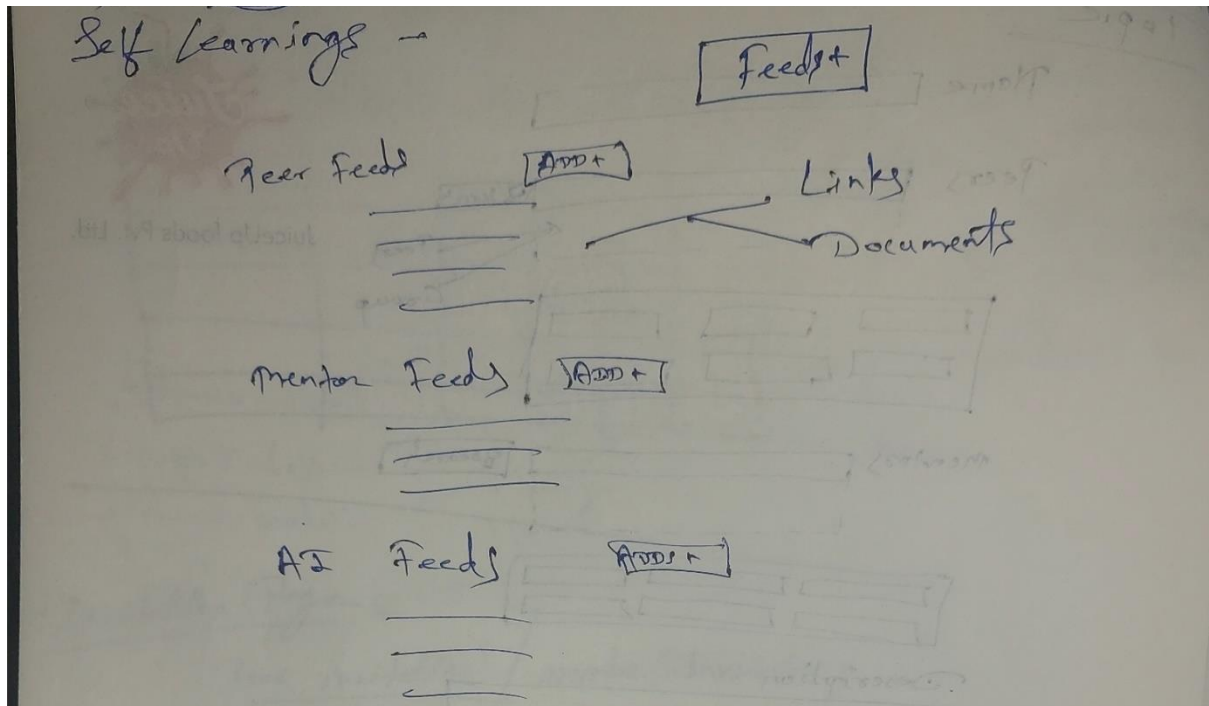
Self-Learning

Feeds(5)

Generate Assessment

Assessment (User Score)

Feeds:



Generate Assessment

Topic Name – Non editable

Name:

Date:

Description:

Question +

Question 1 -----

Option 1

Option 2

Option 3

Question 2 -----

Option 1

Option 2

Option 3

Question 3 -----

Option 1

Option 2

Option 3

Assessment

User Name:

User ID

Assessment Date

Start Assessment ->

Show Question-answer and user will select option and finally submit the test and finally show the score

Book Mentor

Search mentor: Text box with list

Show Paid and Free mentor

If Paid show the Amount / Session

Amount Package like Amount / 5 Session

Amount Package like Amount / 10 Session

User Select the option

And proceed with the payment

Show list of Booked mentor and payment history

Peer 2 Peer Learning

Basic Meeting Details

Select Peers

Select Mentors

List of available date and times

Select Final date and times

If mentor is paid the fianlzaie the meeting

If not paid for mentor pay for mentor session

Successful meeting and notification

Create meetings -

Name

Date — Time

Description

Aim/objective

Action points

Documents

links

Status

- Pending
- in process
- Done
- Rejected

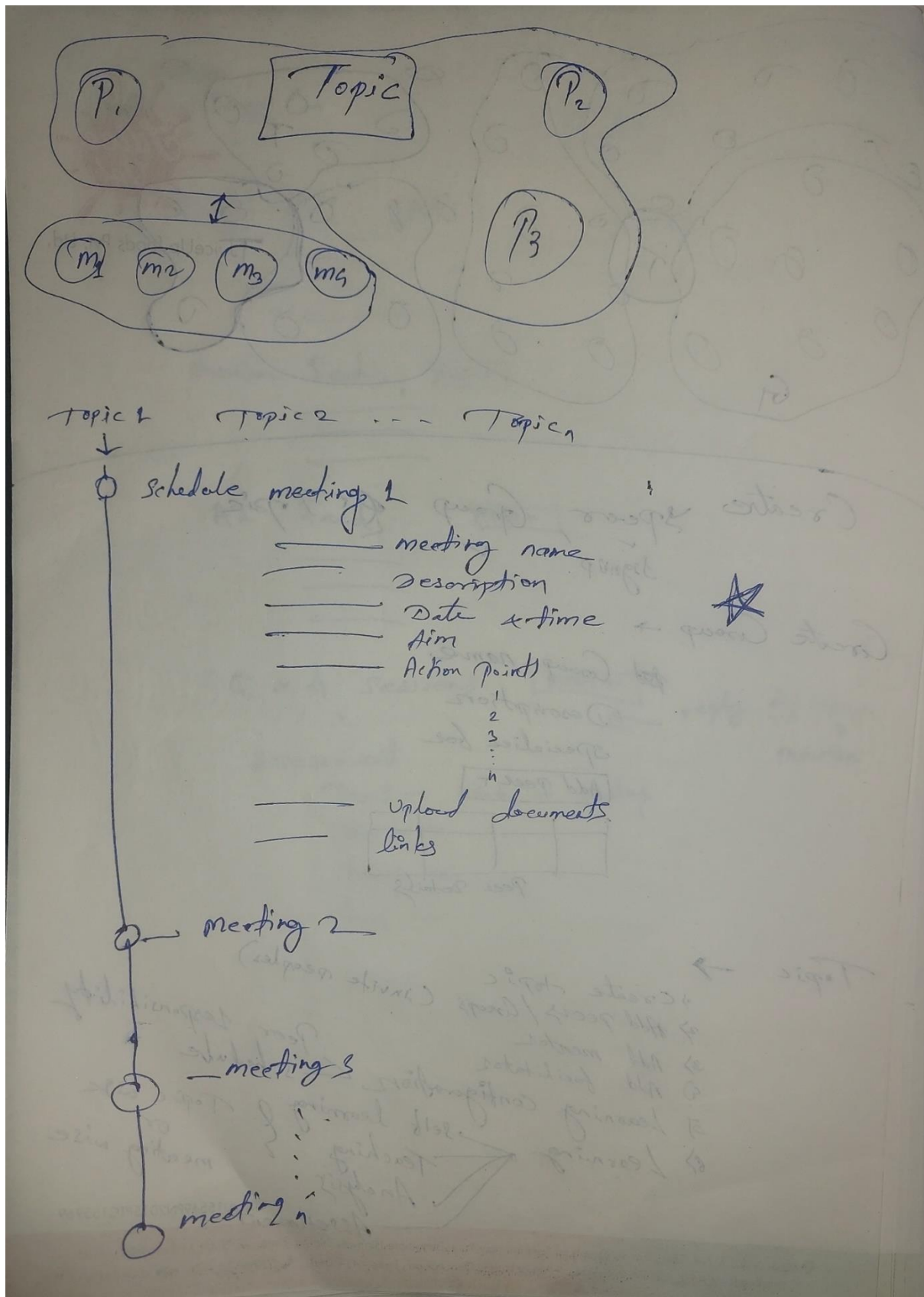
Set for

☐ Resume

☐ Bookmark

Save

List Meetings Topic Wise View 1



List Meetings Topic Wise View 2

⑥

Peer-to-Peer learning

Topic name 1

Rating

mentor peers AI

M1 ▽ M2 ▽ M3 ▽

Topic name 2

M - ★★

P - ★★

A - ★★

M1 ▽ M2 ▽ M3 ▽

Topic name 3

M - ★★

P - ★★

A - ★★

M1 ▽ M2 ▽ M3 ▽ M4 ▽ M5 ▽

Topic name 4

M -

P -

A -

M1 ▽ M2 ▽

CIN : U15549PN2015PTC155969

Also required calendar view