

Total Number of Sale

700.0

⬆️ 300.0%

Total Amount of Sale

\$4.69M

⬆️ 325.2%

Total Profit

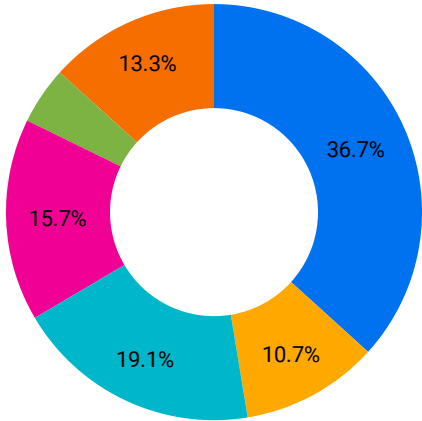
\$2.76M

⬆️ 325.4%

Units Sold

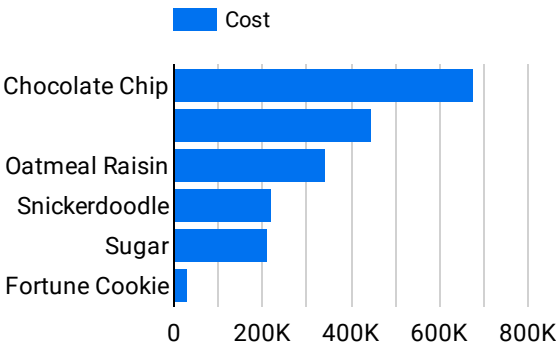
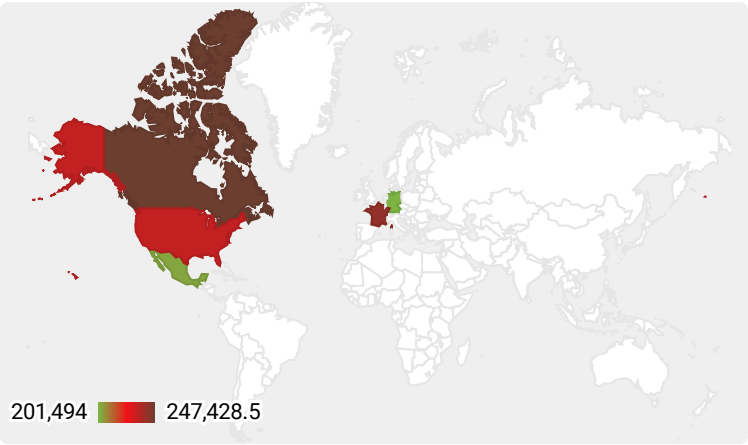
1.1M

⬆️ 325.4%

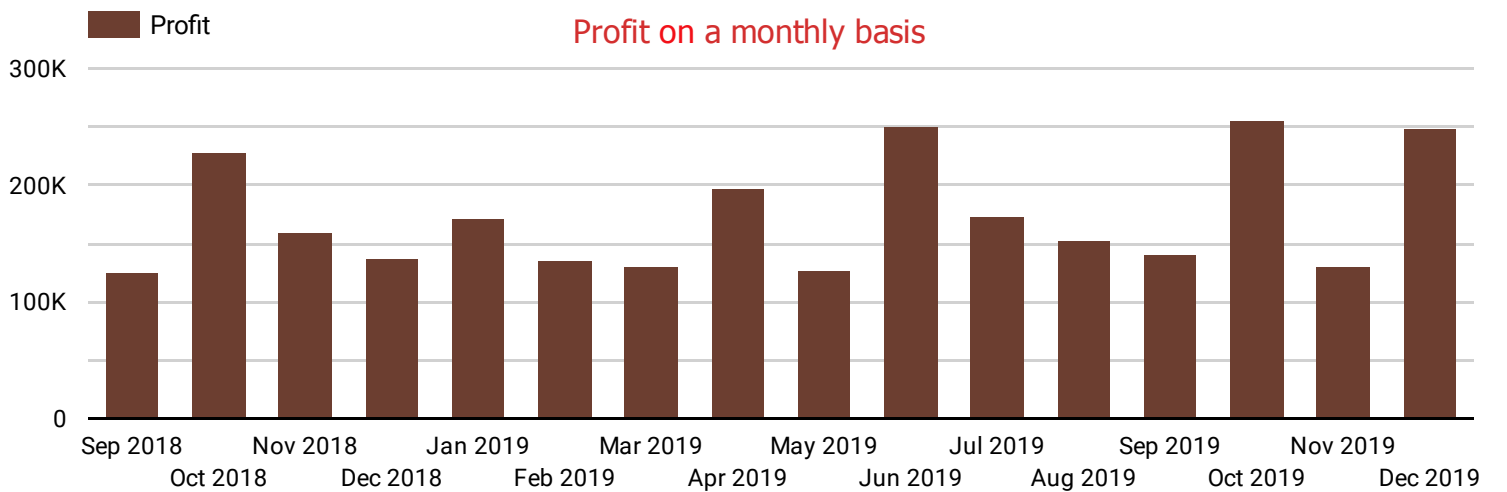
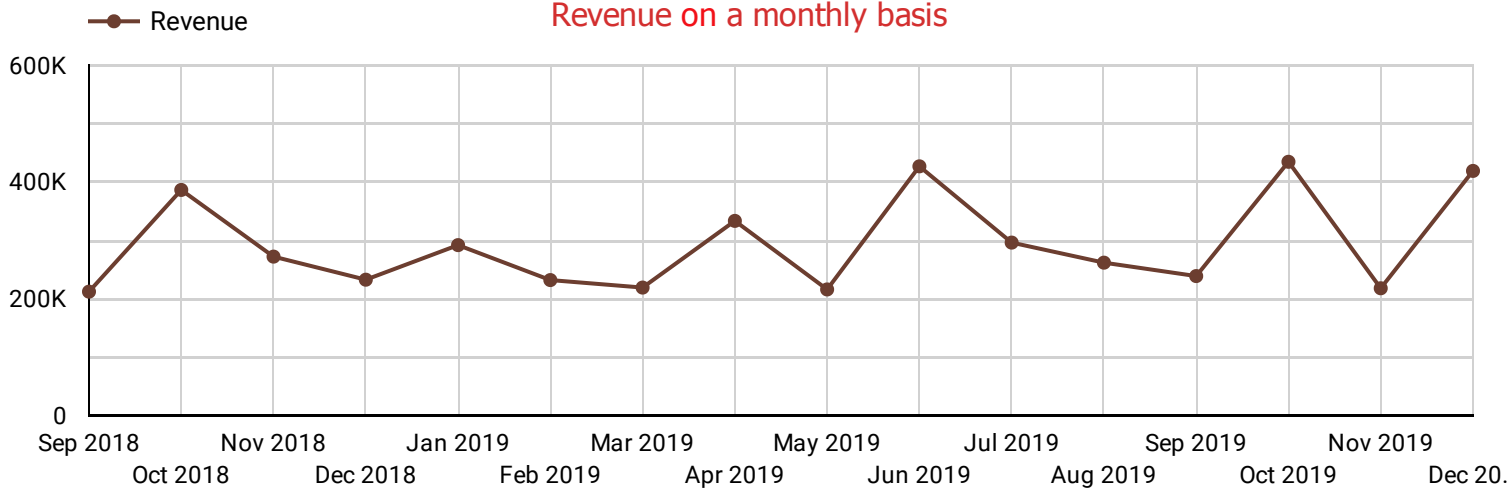


Profit

- Chocolate Chip
- Sugar
- White Chocolate Macadamia Nut
- Oatmeal Raisin
- Fortune Cookie
- Snickerdoodle



	Country	Units Sold ▾	Profit
1.	Canada	247,428.5	<div></div>
2.	France	240,931	<div></div>
3.	United States	232,627.5	<div></div>
4.	Mexico	203,325	<div></div>
5.	Germany	201,494	<div></div>
1 - 5 / 5 < >			



	Product	Units Sold ▲	Profit	Cost	Revenue
1.	Snickerdoodle	146,846	<div></div>	\$220,269	\$587,384
2.	Fortune Cookie	154,198	<div></div>	\$30,839.6	\$154,198
3.	Oatmeal Raisin	155,315	<div></div>	\$341,693	\$776,575
4.	White Chocolate Mac...	162,424.5	<div></div>	\$446,667.39	\$974,547
5.	Sugar	168,783	<div></div>	\$210,978.79	\$506,349
6.	Chocolate Chip	338,239.5	<div></div>	\$676,479	\$1,691,197.5

1. Most profitable country based on profit and unit sales is Canada.
2. Most profitable product is Chocolate Chip.
3. Oct 2019 is the most successful month based on Revenue.