

\$12.32M

Sum of Revenue

Year

2,018.00

2,020.00

Market Segment

All

Customer Type

All

Hotel

All

Country

All

\$78.03K

Special Guest

\$99.71

Average of adr

\$483.56K

Total Nights

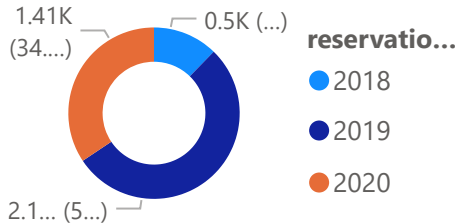
24.07%

Average of Discount

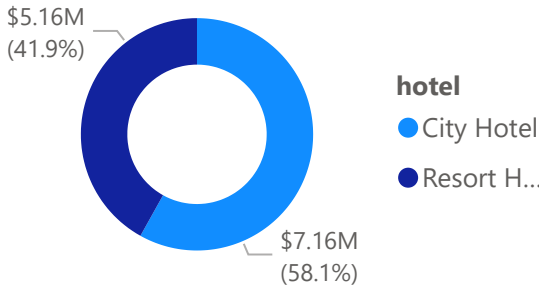
8.82K

Car Spaces

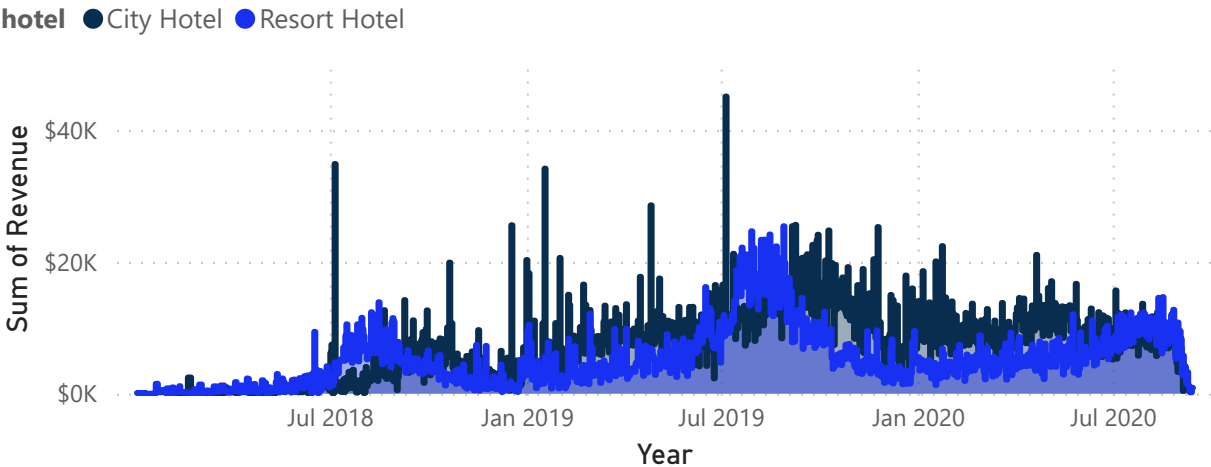
Repeated Guest



Sum of Revenue by hotel

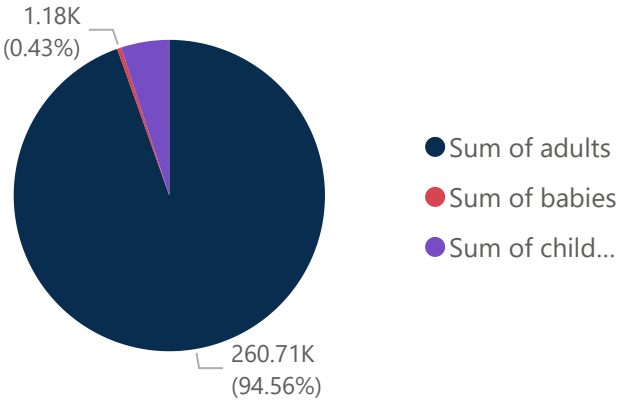


Sum of Revenue by Year, Quarter, Month, Day and hotel

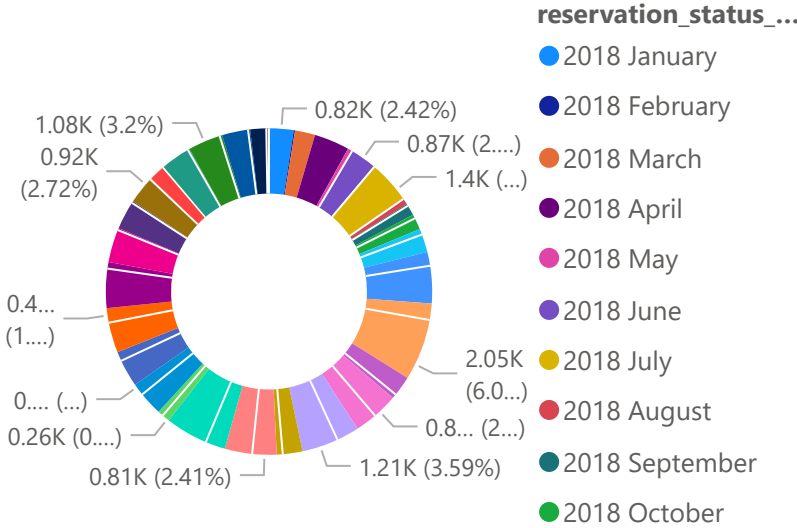


Year	Revenue	Car Spaces
2018	\$1,667,741.95	1303.00
2019	\$6,687,324.48	5238.00
2020	\$3,960,429.51	2278.00
Total	\$12,315,495.94	8819.00

Sum of adults, Sum of babies and Sum of children



Comparison of Cancelled/ Not cancelled Reservation



Reserved Hotel Room Summary By Week/Weekend Night

