



Pizza Sales Report

Jan15 - Dec15

Pizzas Category

All

1/1/2015

12/31/2015



Home

Best Worst Sellers

BUSIEST DAYS & TIMINGS

DAYS

Orders are higher on weekends, **Friday/Saturday** evenings.

MONTHLY

There are maximum orders in months of **July** and **January**.

SALES PERFORMANCE

CATEGORY

Classical category contributes to **Maximum** sales.

SIZE

Large size of Pizzas are at **Maximum** sales.

817.86K

Total Revenue

21350

Total Orders

49574

Total Pizzas Sold

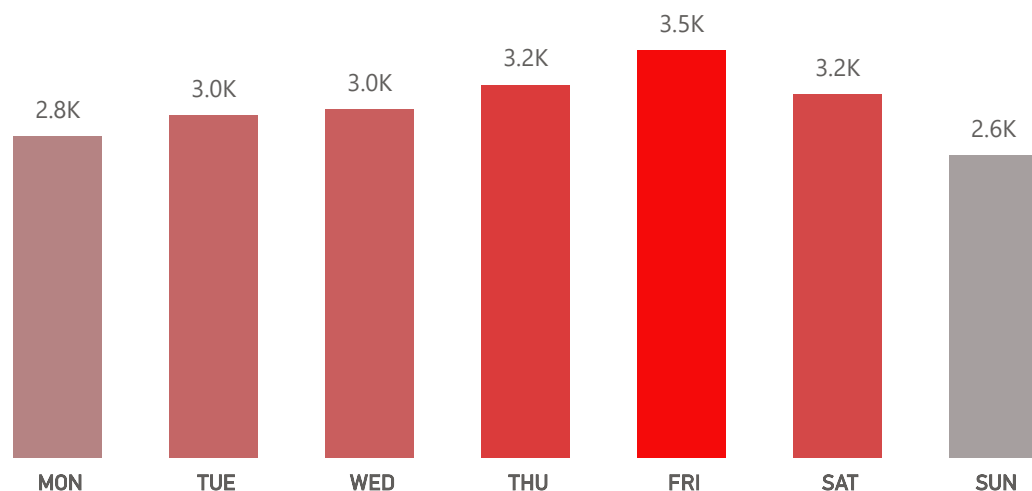
38.31

Average Order Value

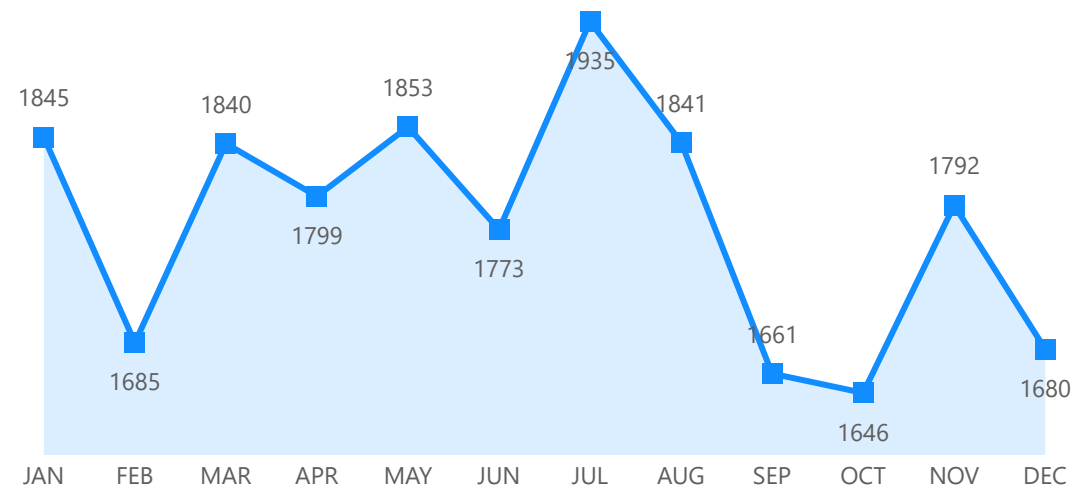
2.32

Average Pizzas Per Order

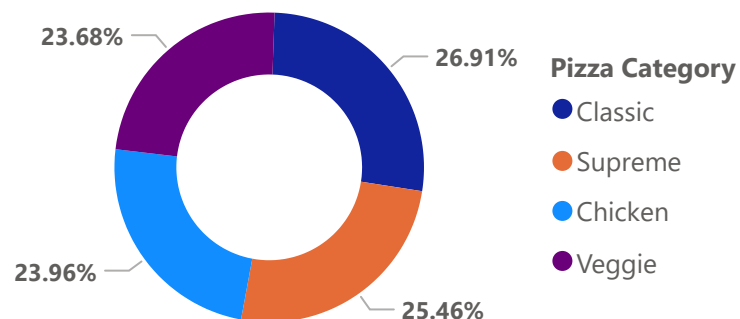
Daily Trend of Total Pizzas Orders



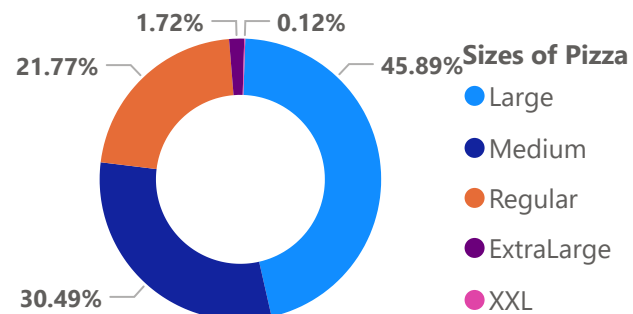
Monthly Trends of Total Pizzas Orders




% of Sales by Pizza Cateogry



% of Sales by Pizza Size



Total Pizzas Sold by Category





Pizza Sales Report

Jan15 - Dec15

Pizzas Category

All

1/1/2015

12/31/2015



Home

Best Worst Sellers

BEST SELLERS

REVENUE

The Thai Chicken Pizza has maximum Revenue.

QUANTITY

The Classical Deluxe Pizza has maximum quantity.

ORDERS

The Classical Deluxe Pizza has maximum orders.

WORST SELLERS

REVENUE

The Brie Carre Pizza has lower Revenue.

QUANTITY

The Brie Caree Pizza has lower quantity.

ORDERS

The Brie Caree Pizza has lower orders.

817.86K

Total Revenue

21350

Total Orders

49574

Total Pizzas Sold

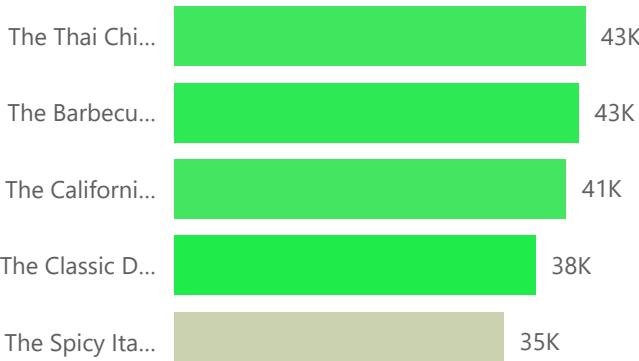
38.31

Average Order Value

2.32

Average Pizzas Per Order

Top 5 Pizzas By Revenue



Top 5 Pizzas By Quantity



Top 5 Pizzas By Orders



Bottom 5 Pizzas By Revenue



Bottom 5 Pizzas By Quantity



Bottom5 Pizzas By Orders

