



SALES DASHBOARD

2019



CITY

City

All



34,492.04K

REVENUE



209.08K

SALES QTY



58.83%

PROFIT MARGIN

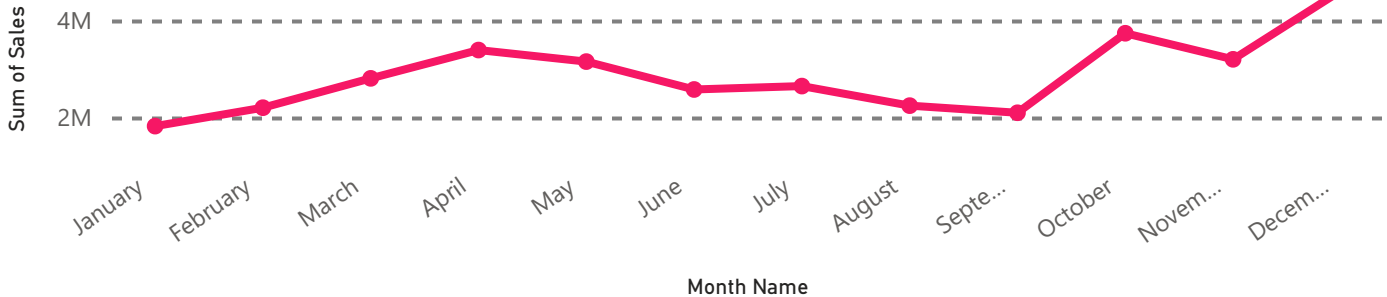
Product

All

MONTH

- ☐ January
- ☐ February
- ☐ March
- ☐ April
- ☐ May
- ☐ June

Sales By Month



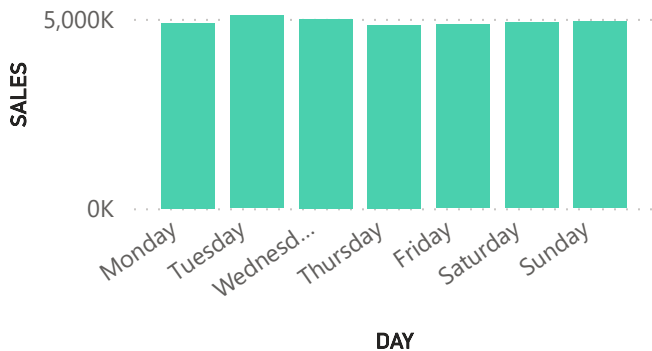
Top 5 City by Sales




DAY

- ☐ Monday
- ☐ Tuesday
- ☐ Wednesday
- ☐ Thursday
- ☐ Friday
- ☐ Saturday

Weekly Sales Distributed by Weekday



Top 5 Products by Sales Count



Top 5 Best Selling Product

