
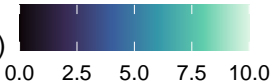



t. Explained (%)



F1 F2 F3 F4 F5 F6 F7 F8

Latent Factors



0 10 20 30 40

Total Var. Explained