

Credit Card Transaction Report

Week_Start_Date

All

Revenue

57M

Trans Counts

667K

Total Interest

8.0M

Trans Amount

46M

Card_Category Sum of Revenue Sum of Total_Trans_Amt Sum of Interest_Earned

Blue	47188612	37840749	6614173
Silver	5659109	4647596	821923
Gold	2533682	2091362	384755
Platinum	1135608	953314	161629

Total 56517011 45533021 7982480

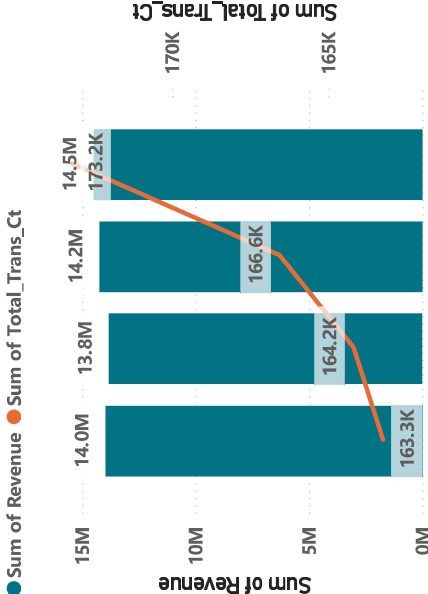
Q4

Q3

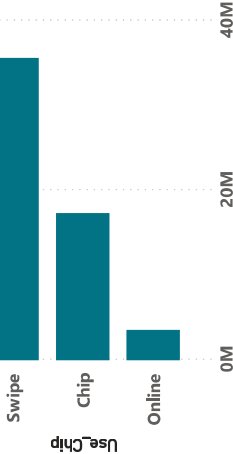
Q2

Q1

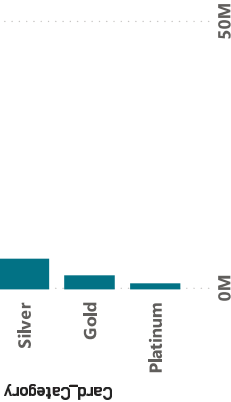
QTR Revenue Total Trans Count



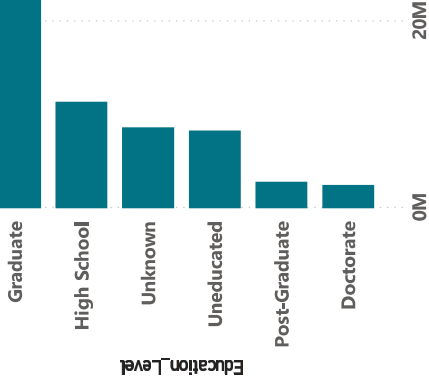
Revenue by Use Chip



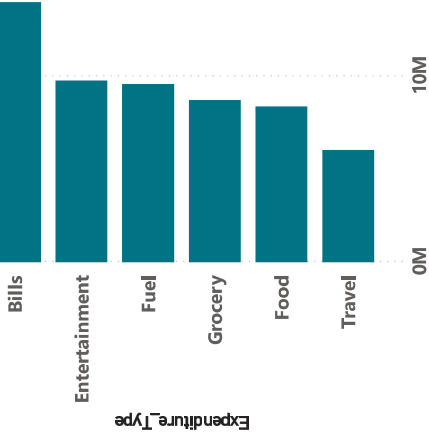
Revenue by Card Category



Revenue by Education



Revenue by Expenditure



Revenue by Customer Job

