



# MOBILE SALES DASHBOARD



Mobile Model

All

Payment Method

All

Brand

All

MTD Report

Same Period...

Total\_Sales  
769M



Total\_Quantity  
19K



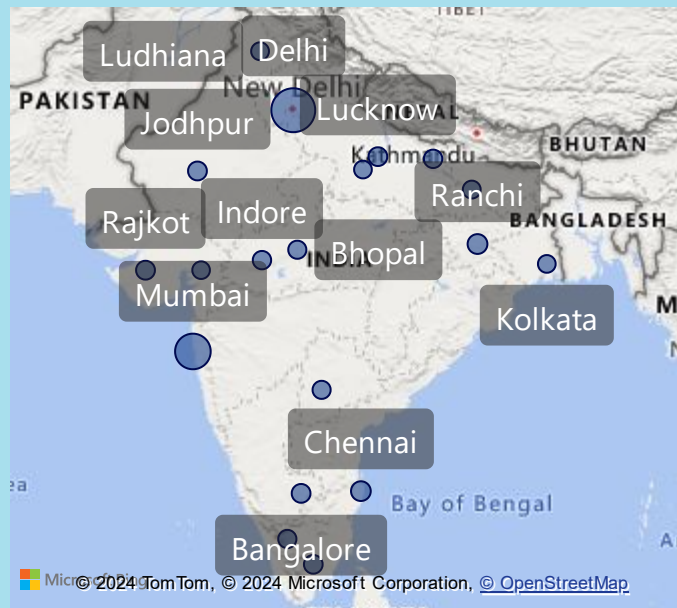
Transaction  
4K




Avg\_Price  
40K



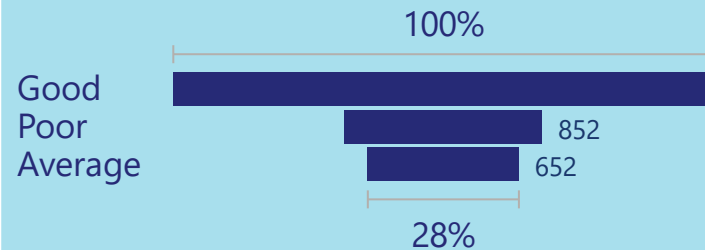
Sum of Sales by City



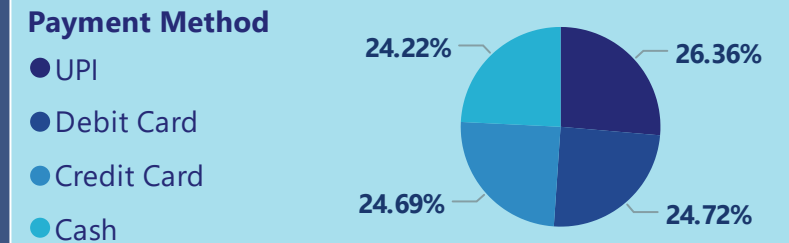
Total Quantity by Month



Ratings by Rating Status



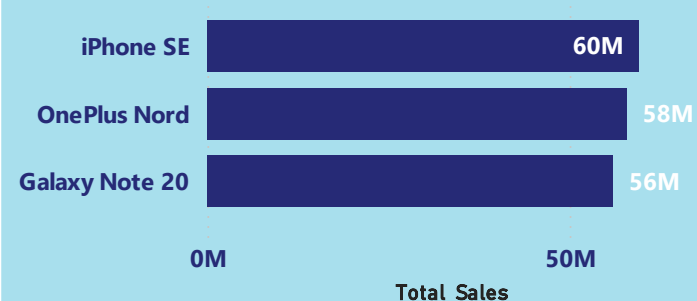
Transaction by Payment Method



Brand Total\_Sales Transaction

Brand	Total_Sales	Transaction
Apple	161615730	783
Samsung	160038055	775
OnePlus	153719439	768
Vivo	150078428	766
Xiaomi	143753337	743
Total	769204988	3835

Total Sales by Mobile Model



Total Sales by Day

