


Credit Card Transaction Report

Revenue
55.3M

Total Interest
7.8M

Total Amount
44.5M

Transaction Count
655.7K



F

M

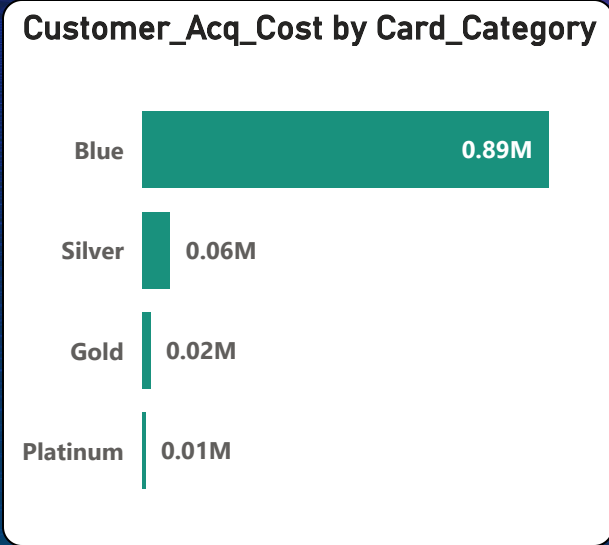
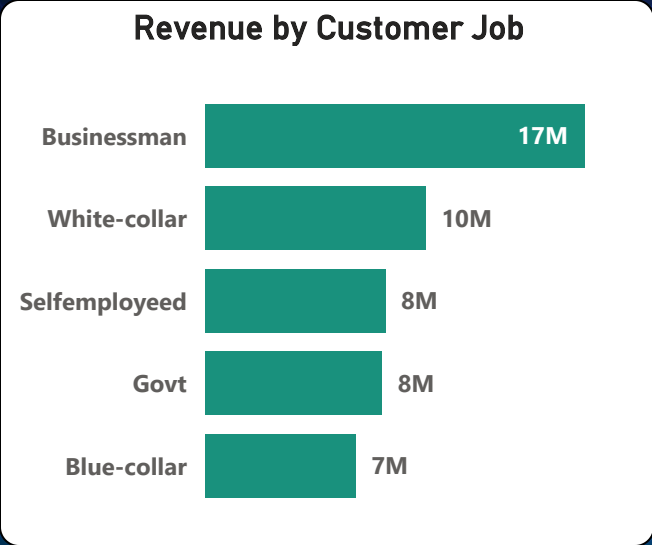
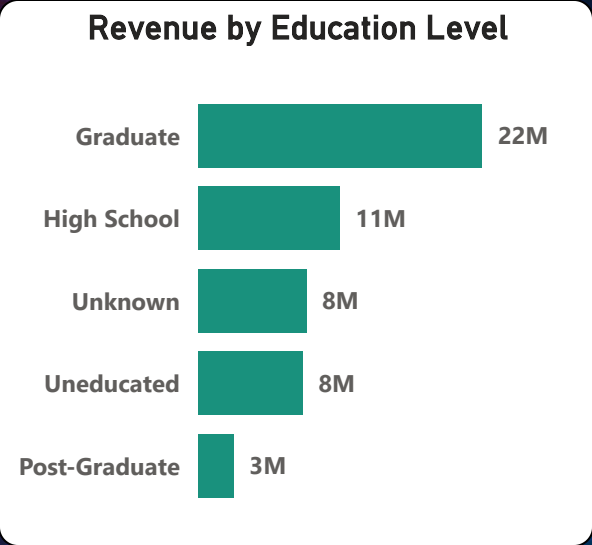
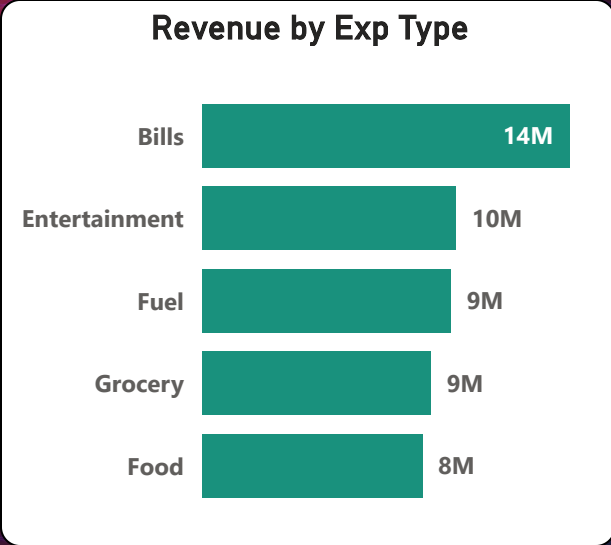
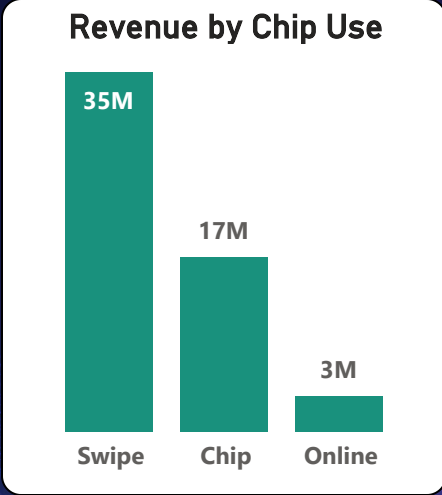
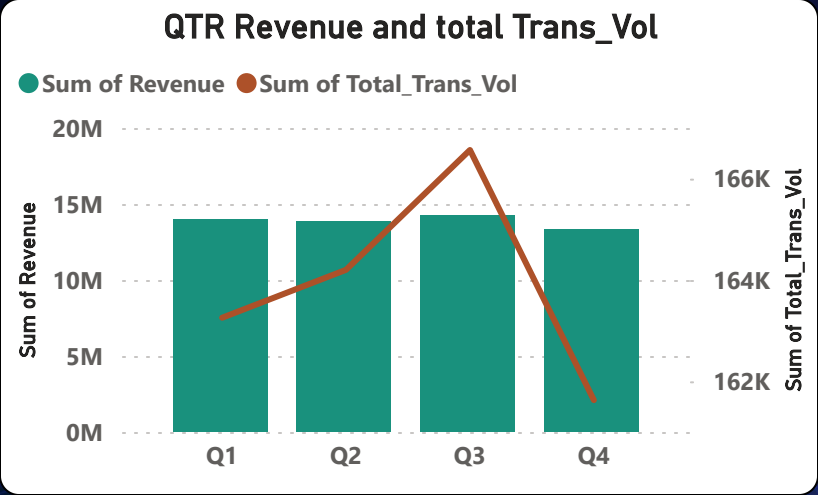
Med

Low

High

Week_Start_Date
All

Revenue by Card Category			
Card_Category	Sum of Revenue	Sum of Total_Trans_Amt	Sum of Interest_Earned
Blue	4,61,39,397.74	36957875	64,95,887.74
Silver	55,86,332.28	4586746	8,12,081.28
Gold	24,54,072.16	2024078	3,73,784.16
Platinum	11,35,608.05	953314	1,61,629.05
Total	5,53,15,410.23	44522013	78,43,382.23



Credit Card Customer Report

Revenue
55.3M

Total Interest
7.8M

Income
575.9M

Satisfaction
3.19

Q4

Q3

Q2

Q1

Silver

Blue

Gold

Platin...

Week_Start_Date

All

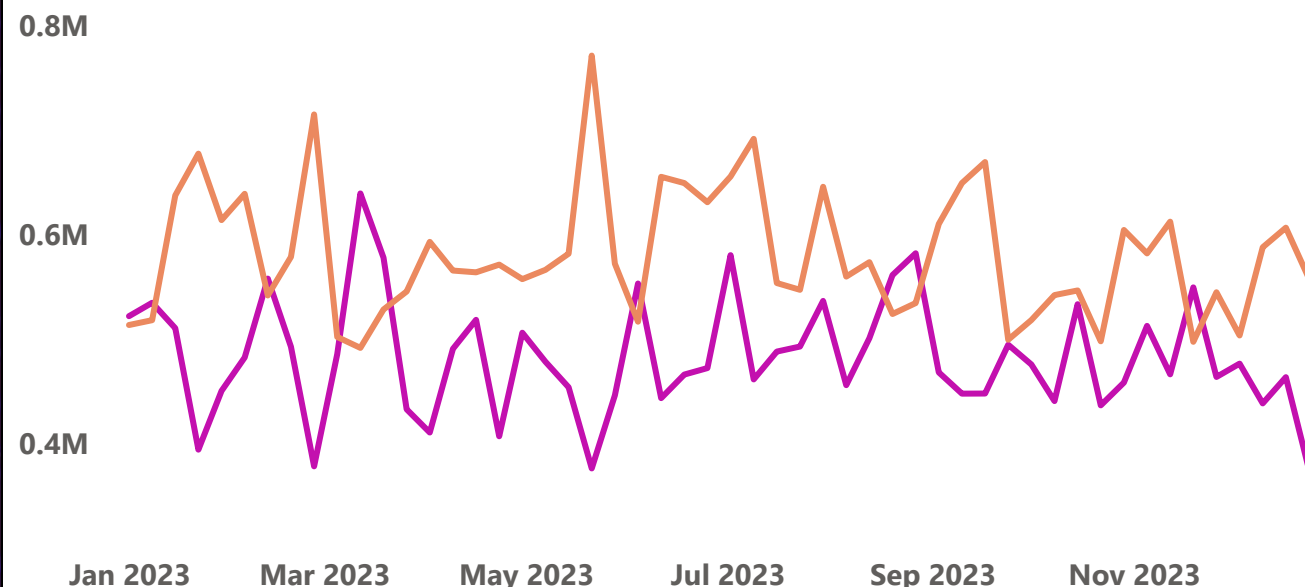
M

30M

F

25M

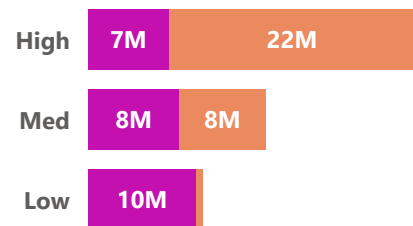
Sum of Revenue by Year, Month, Day and Gender



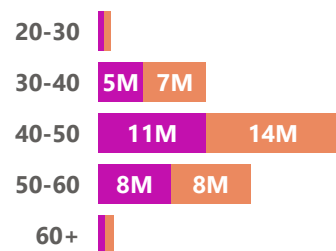
Revenue by Customer Job

Customer_Job	Sum of Revenue	Sum of Interest_Earned	Sum of Income
Businessman	1,73,87,832.31	25,39,390.31	186959919
White-collar	1,01,14,655.93	14,41,073.93	103930055
Selfemployeed	82,61,757.81	11,19,741.81	75313288
Govt	81,11,701.37	11,60,016.37	88773989
Blue-collar	69,04,278.57	9,52,800.57	72262158
Retirees	45,35,184.24	6,30,359.24	48675030
Total	5,53,15,410.23	78,43,382.23	575914439

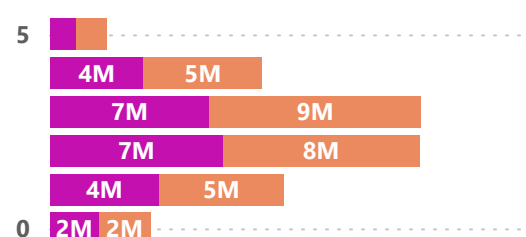
Revenue by Income Group



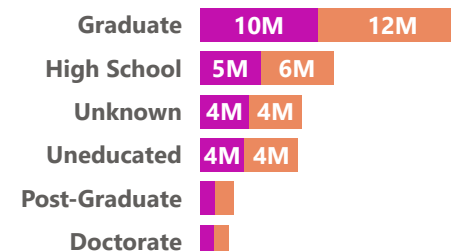
Revenue by Age Group



Revenue by Dependent



Revenue by Education



Revenue by State

