



# Uber

This dashboard provides a comprehensive analysis of Uber ride operations, focusing on demand trends, revenue performance, cancellations, and customer–driver experience to support data-driven decision-making.

[Home](#)[Overview](#)[Vehicle](#)[Revenue](#)[Customer](#)[Location](#)

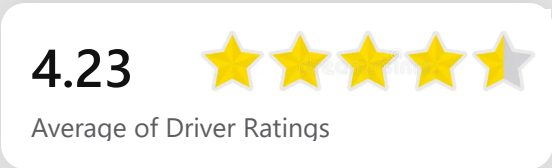

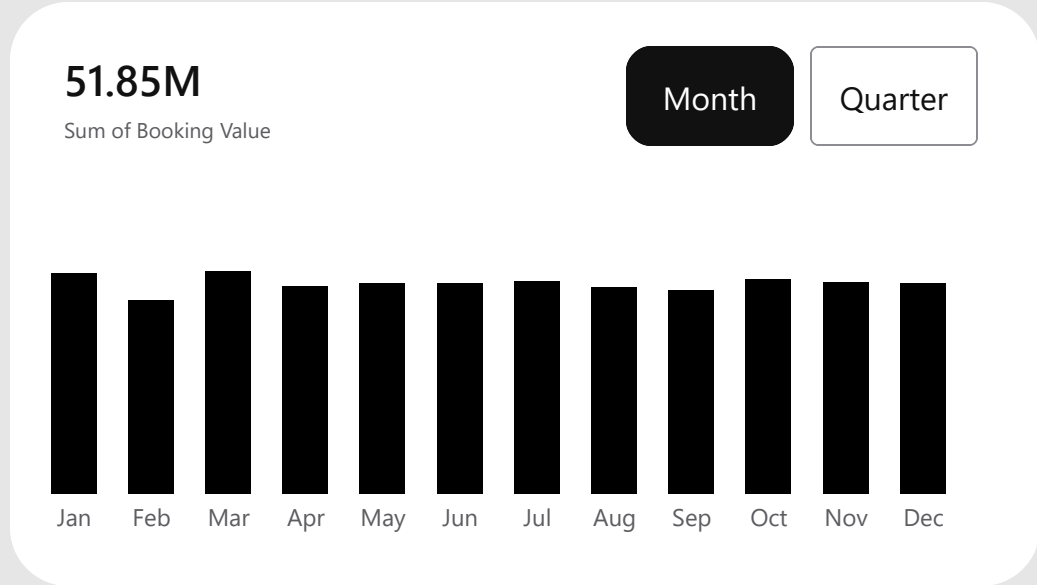
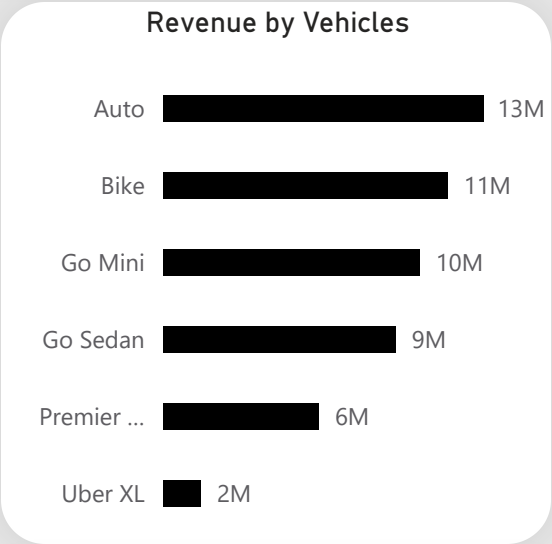
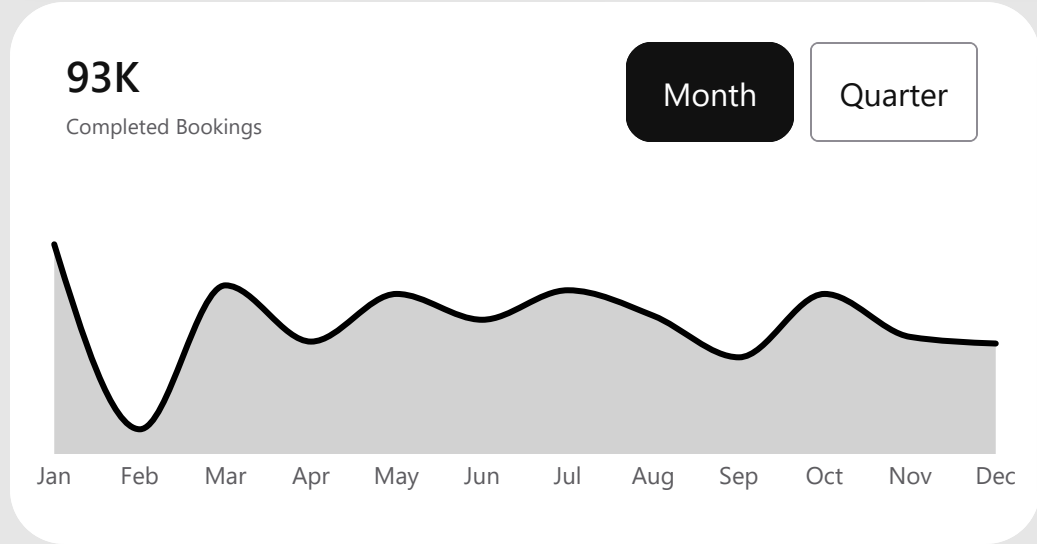
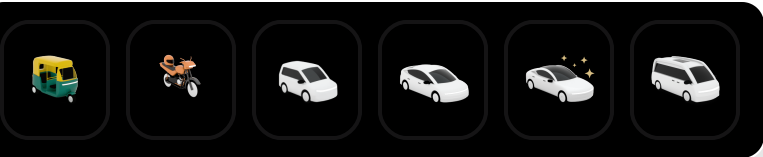


# Uber

Auto



Bookings = Total > Completed > Lost





# Uber

Auto



Bookings = Total > Completed > Lost



52M

Revenue

93K

Completed Bookings

57K

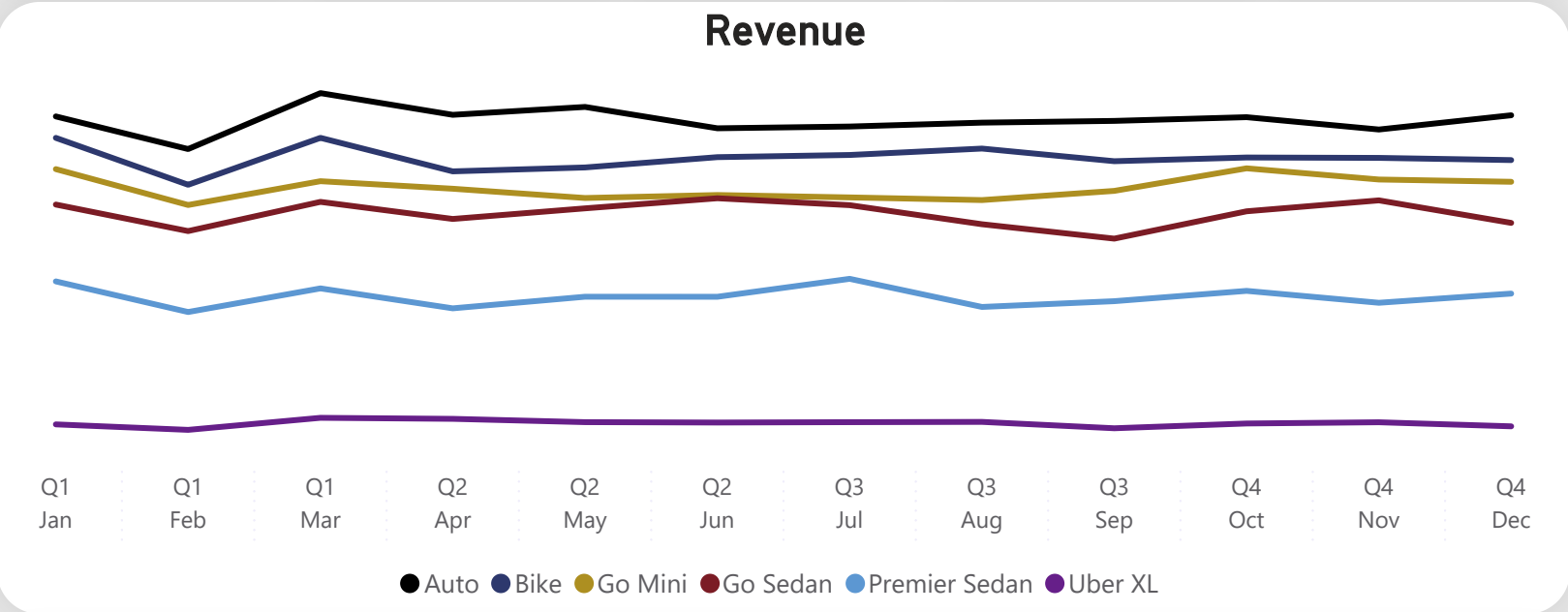
Lost Bookings

2M

Total Distance Covered

26.00

Average Distance



Vehicle Type Merged	costumer_count	Revenue	Contribution %	Total Bookings	Completed Bookings	Lost Bookings
Auto	32948	12878422	25%	37419	23155	14264
Bike	29138	11456182	22%	33074	20585	12489
Go Mini	28358	10338496	20%	29806	18549	11257
Go Sedan	23330	9369719	18%	27141	16676	10465
Premier Sedan	16827	6275332	12%	18111	11252	6859
Uber XL	4447	1528032	3%	4449	2783	1666
Total	104114	51846183	100%	150000	93000	57000




# Uber

Auto



Bookings = Total > Completed > Lost



52M

Revenue

93K

Completed Bookings

57K


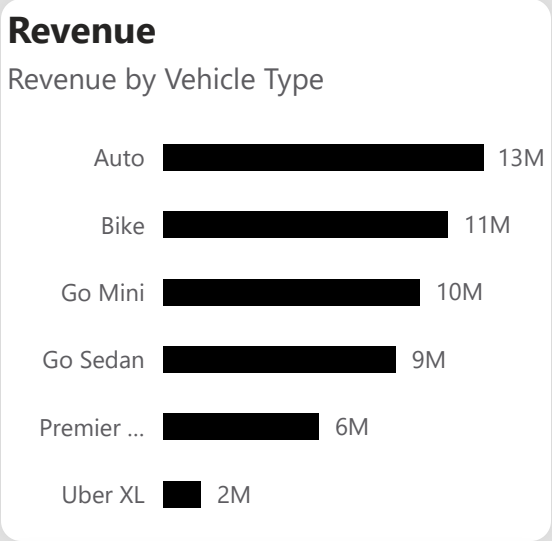
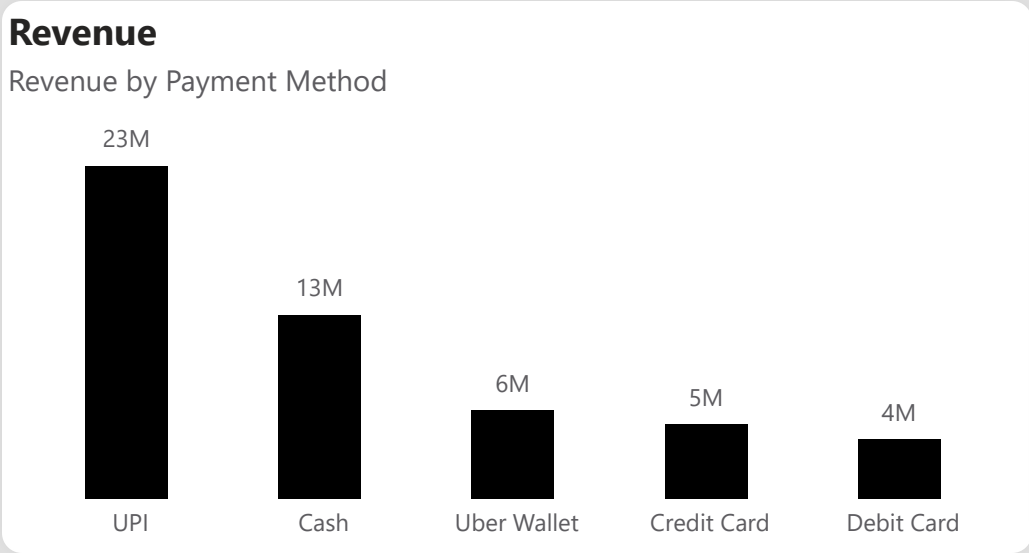
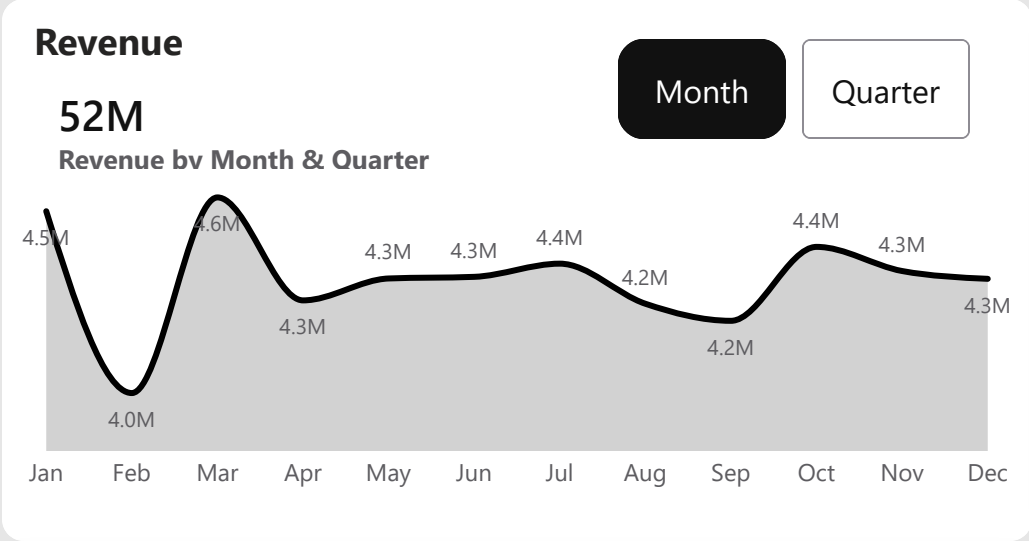
Lost Bookings

2M

Total Distance Covered

26.00

Average Distance



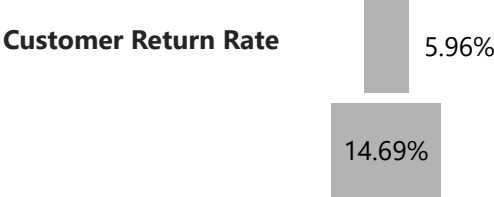
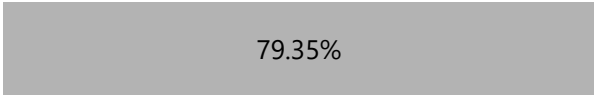
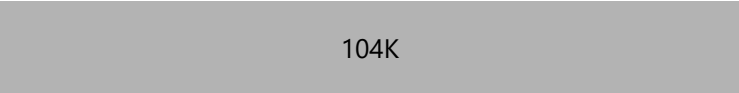


# Uber

Auto



Customer = Total > First-time > Return > Regular



52M

Revenue

93K

Completed Bookings

57K


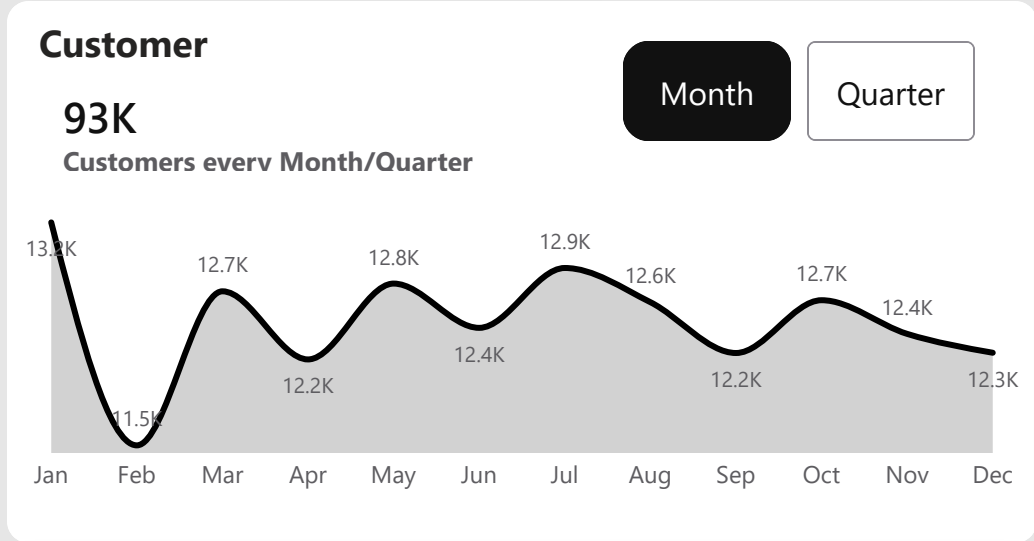
Lost Bookings

2M

Total Distance Covered

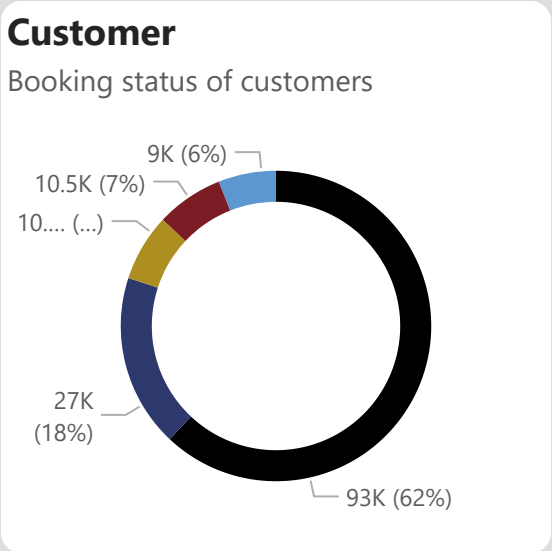
26.00

Average Distance



### Customer Detail

Customer ID	Revenue	Average Distance	Vehicle Type Merged	Customer Rating	Driver Ratings
C2706299	4277	8.66	Go Mini	4.90	4.70
C4843078	4228	11.73	Bike	5.00	4.40
C2978596	4220	10.11	Auto	4.80	3.60
C5235759	4202	4.62	Auto	4.70	4.90
C7186567	4133	25.66	Go Mini	4.30	3.90
C9539119	4109	36.81	Go Mini	4.70	3.70
C2674107	4093	20.85	Bike	3.10	3.50
C9793707	4088	46.36	Go Sedan	4.30	4.60
C7042577	4060	42.72	Auto	4.20	4.20
Total	47260574	26.00			



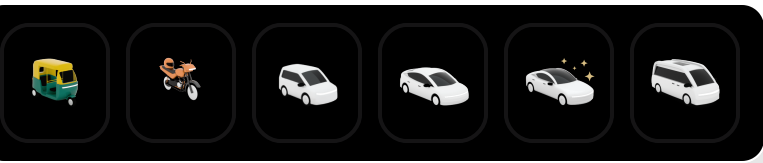



# Uber

Auto



Bookings = Total > Completed > Lost



52M

Revenue

93K

Completed Bookings

57K

Lost Bookings

2M

Total Distance Covered

26.00

Average Distance

