

HR ANALYTICS DASHBOARD

Education All

Active Employees

1 233

Attrition Count

237

Attrition Rate

16,12%

Average Age

37

Employee Count

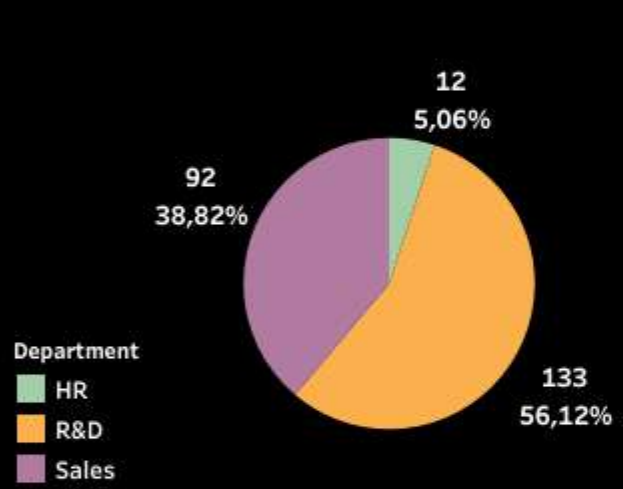
1 470

Attrition By Gender

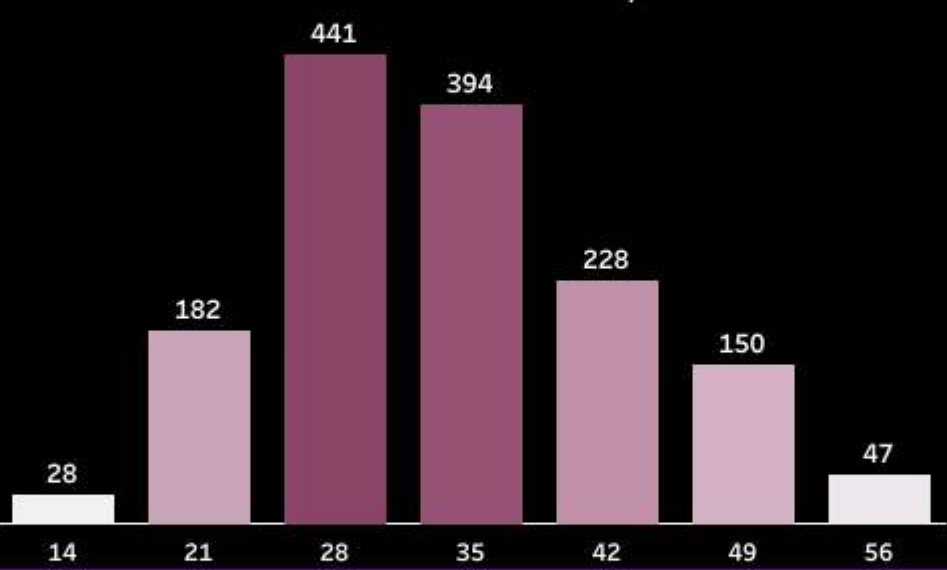
Fema..87

Male150

Department-wise Attrition



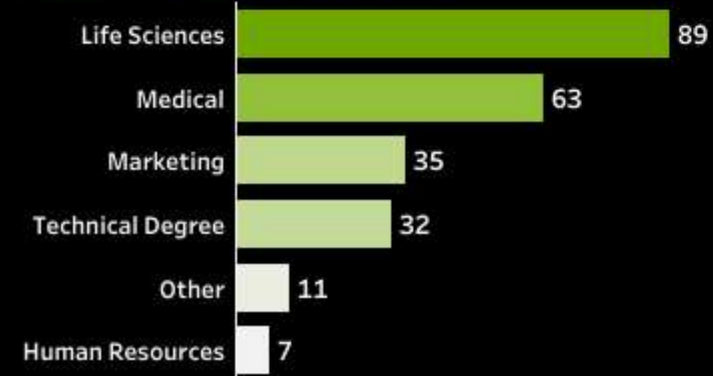
No. of Employees by Age Group



Job Satisfaction Rating

Job Role	Job Satisfaction				Grand To..
	1	2	3	4	
Healthcare Representati..	26	19	43	43	131
Human Resources	10	16	13	13	52
Laboratory Technician	56	48	75	80	259
Manager	21	21	27	33	102
Manufacturing Director	26	32	49	38	145
Research Director	15	16	27	22	80
Research Scientist	54	53	90	95	292
Sales Executive	69	54	91	112	326
Sales Representative	12	21	27	23	83
Grand Total	289	280	442	459	1 470

Education Field wise Attrition



Attrition Rate by Gender for different Age Groups

