

Credit Card Transaction Report

Q4

Q3

Q2

Q1

Week Start Date

All

Revenue

57M

Trans Amount

46M

Interest Earned

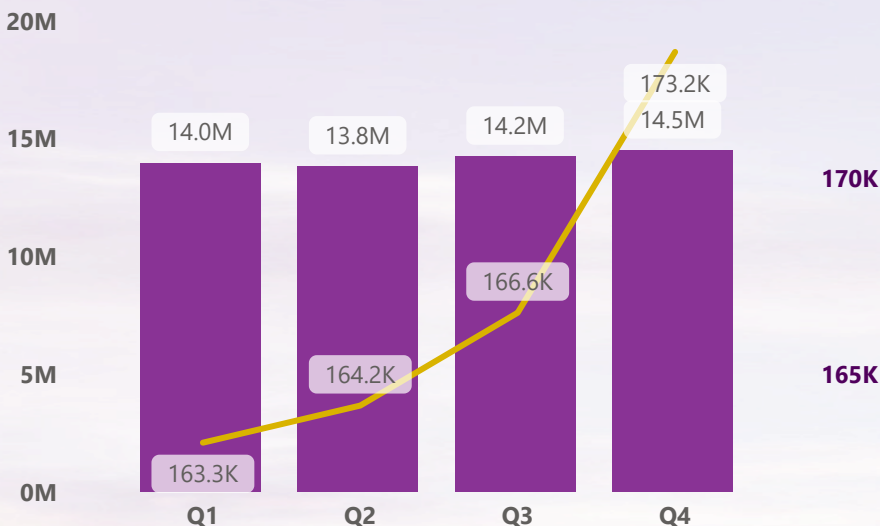
8M

Trans Count

667K

Quarterly Revenue & Total Trans Count

● Total Revenue ● Total Trans Count



F

M

Delinquent Accounts

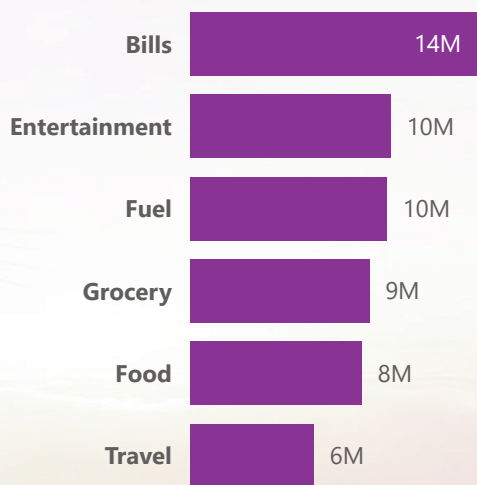


Card Usage Type

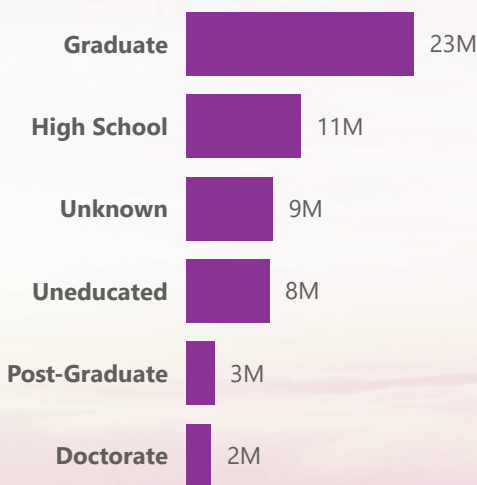


Card Category	% Total Revenue	% Total Interest Earned	% Transaction Amt	% Delinquency
Blue	83.49%	82.86%	83.11%	91.17%
Gold	4.48%	4.82%	4.59%	1.88%
Platinum	2.01%	2.02%	2.09%	0.65%
Silver	10.01%	10.30%	10.21%	6.31%

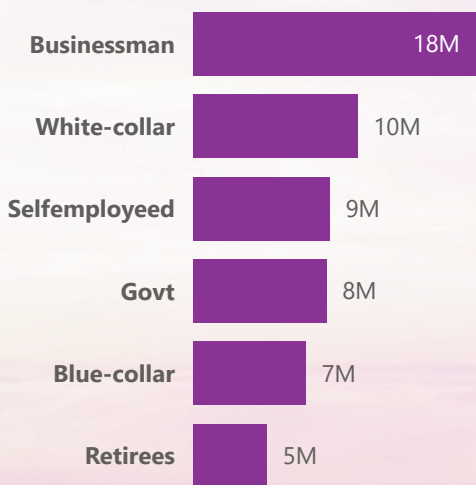
Revenue by Expense



Revenue by Education



Revenue by Profession



Revenue by Card Category



Revenue by Card Usage

