

blinkit

India's Last Minute App

FILTER PANEL

Outlet Location Type

All

Outlet Size

All

Item Type

All



\$1.20M

TOTAL SALES



\$140.99

AVERAGE SALES



9K

NUMBER OF ITEMS



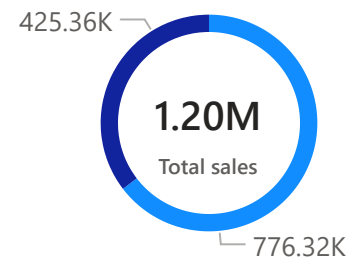
3.92

AVERAGE RATING



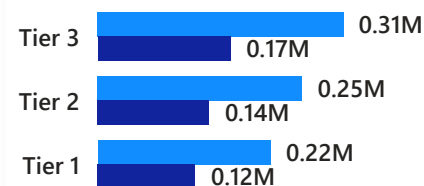
FAT CONTENT

Low Fat Regular

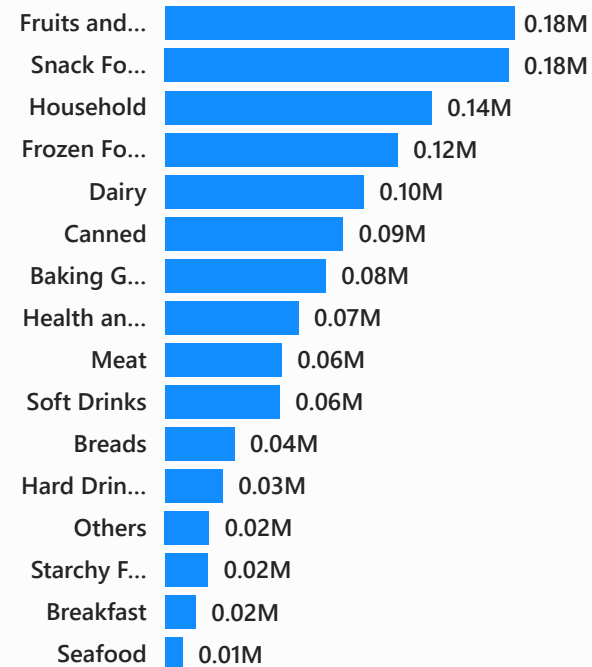


FAT BY OUTLET

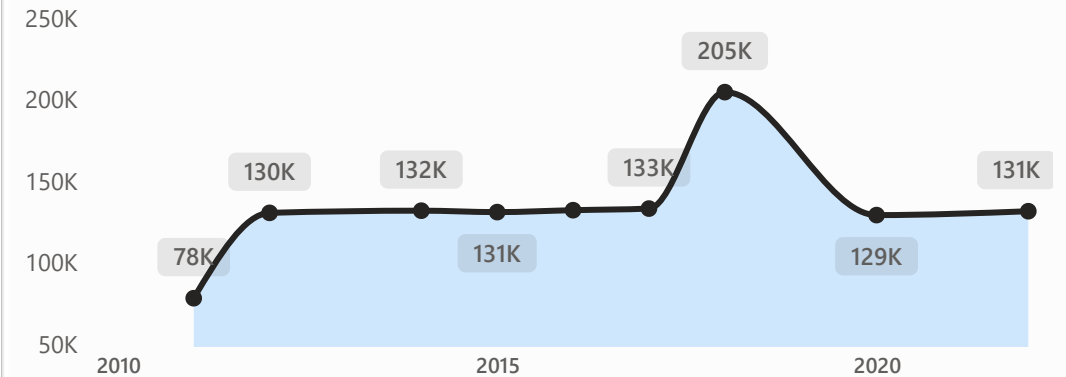
Low Fat Regular



ITEM TYPE

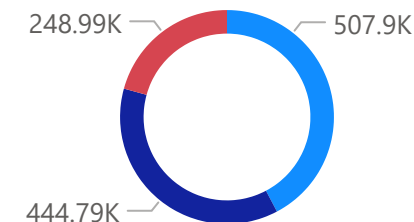


OUTLET ESTBLISHMENT

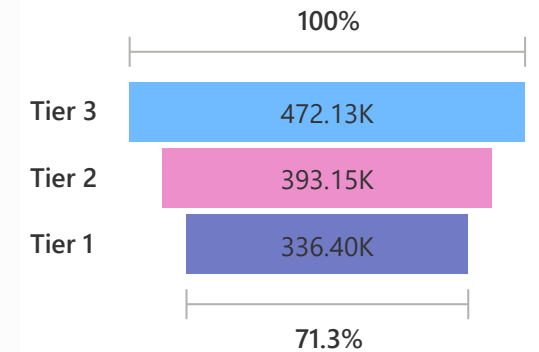


OUTLET SIZE

Medium Small High



OUTLET LOCATION



OUTLET TYPE

Outlet Type	Total sales	No of Items	Average Sales	Average Rating	Item Visibility
Supermarket Type2	131,477.78	928	142	3.93	0.06
Supermarket Type3	130,714.67	935	140	3.91	0.06
Grocery Store	151,939.15	1083	140	3.93	0.10
Supermarket Type1	787,549.89	5577	141	3.92	0.06