

Based of Sims / Simcity / LEGOS

# TITLE/SCENE: Bloks

PAGE: 1

Bloks

Start

Main Menu

S-Settings

H-Help/Controls

Help

Drag blocks

Start Sim

Controls for the game

(Needs 'Back' button)

Settings

Click bar/arrows to change

'Back' button

On Start

Perspective?

Clicker Drag out arrows for more

Drag and Release Auto place

Left decreases size Right Increases

Color

Completed Block New Block Button Macro

New Block




Old block Slides

Fresh Block

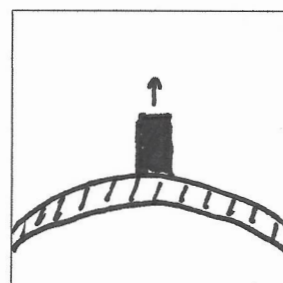
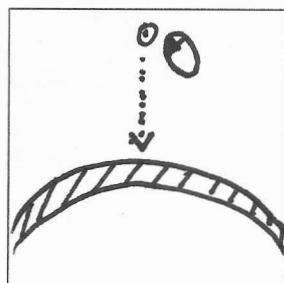

NOTES: 'Simulation' of walking Sprites. Might not use due to time constraints

Name Phloria


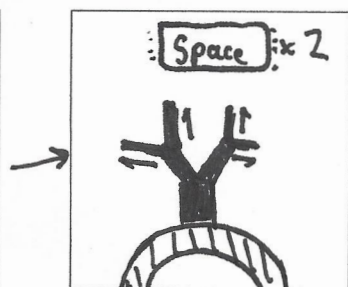

Date 4/11/17




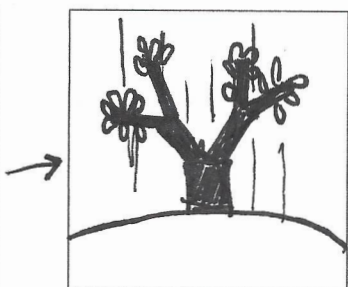
Notes  
Main Menu  
Start  
Settings  
Help  
• Controls (will be more)






Notes  
Will always see full planet  
Click drops seed  
Grows automatically



Notes  
Pressing Spacebar splits branches  
Arrows rotate  
Clicking stops growth and drops new seed



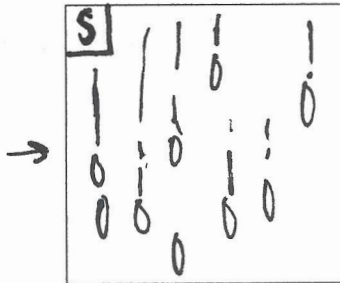
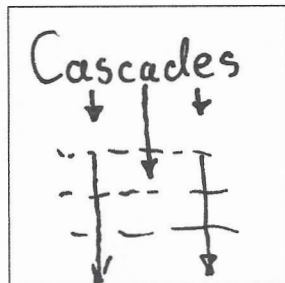

Notes  
Cloud on planet  
• Automatic?  
• Click & Drag?  
Makes leaves grow  
Up/down changes planet



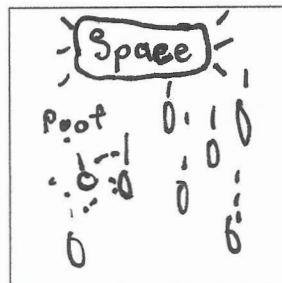
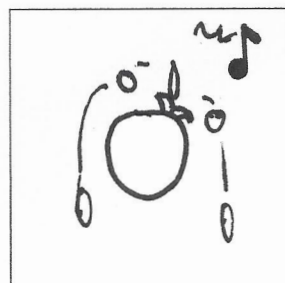
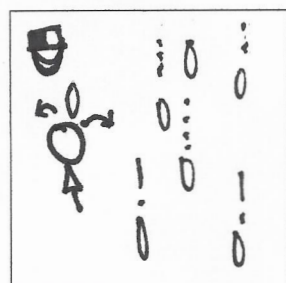
Notes  
Save function?  
• might need plugin  
All buttons on one menu, probably

Name Cascades

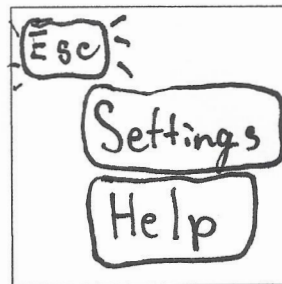

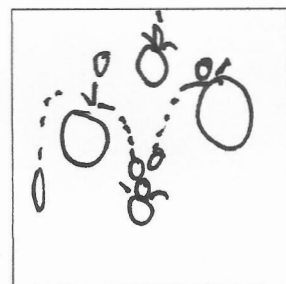
Date 4/11/17





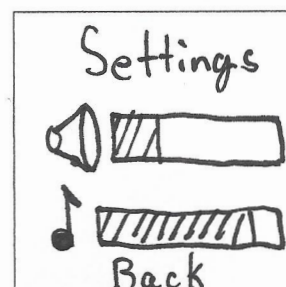
Notes  
S or M for  
'Settings' or 'Menu'!  
Cascades falls down  
past user when  
Start  
Rain is hitting screen



Notes  
When clicked, random  
small ellipse will  
be placed.  
When hit by rain,  
makes music note  
Spacebar Deletes object



Notes  
Cascading music  
1 => change note  
in octave  
Menus

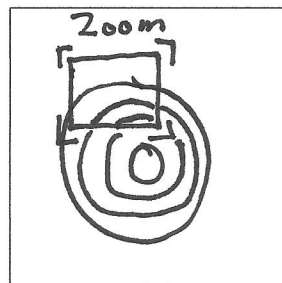
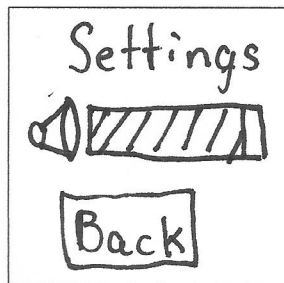



Notes  
Menu Layouts






Name Mixer

Date 4/11/17



Notes

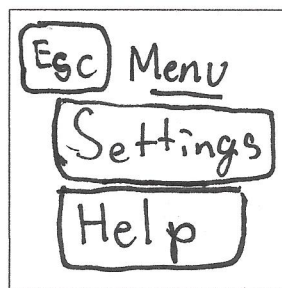
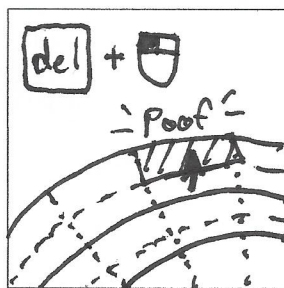

Main Menu  
Only regular volume  
Zooming in on  
UI



Notes


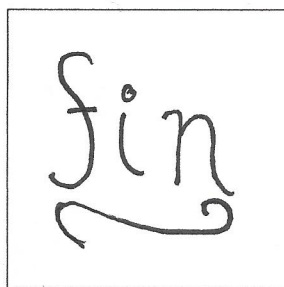
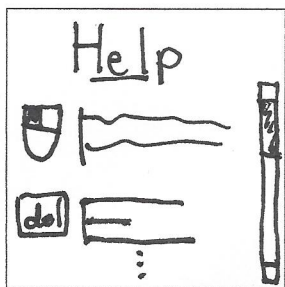
1 → = to change placed  
note

to place



Notes

Control overview  
Space - Start/Stop  
del - activate 'remove'  
mode  
• full reset?



Notes

Help Menu  
Layout