

MED@HOME Starter Manual



1

Make you have a valid mobile number

2

Fill in the text prompts you're comfortable with answering.

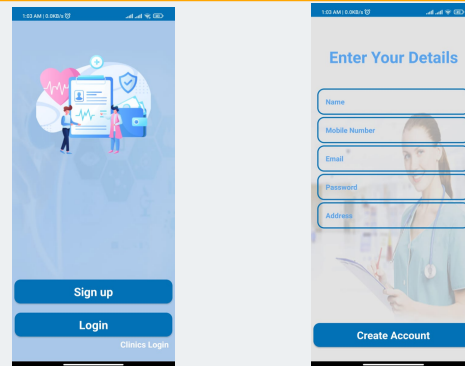
3

Please Remember your Password and Security Questions

1

Register as a New User

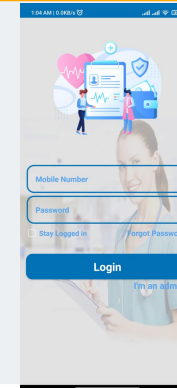
Use Your
Mobile Number
Address
Email
Password



2

Login To Your New Account From Login Page

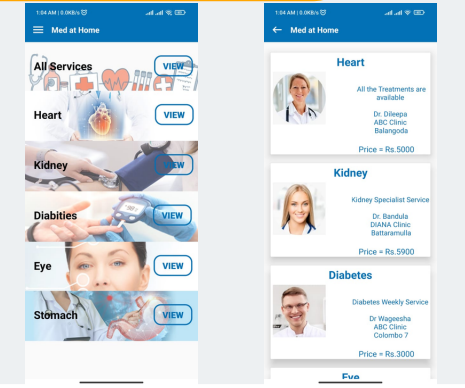
Use Your Mobile Number & Password



3

Wait For Login Become Successfull

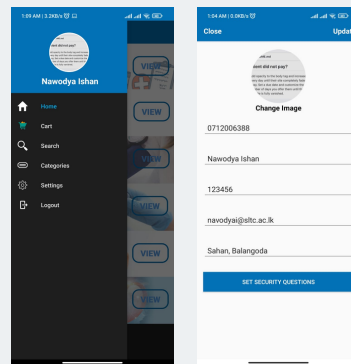
This May Take little time depending on your connection and you will be able to enter home screen after that



4

Completing Your Profile

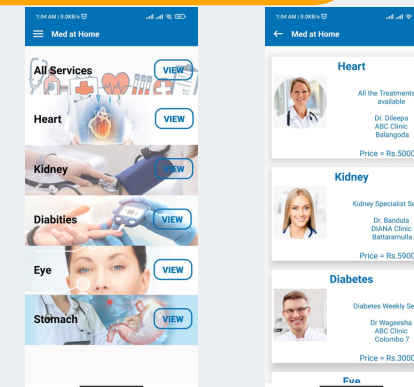
Open the Side Menu and Go to the Settings > Edit Profile Section In there you can update and complete your profile by inserting Security Questions and Profile Pictures.



5

Browsing Clinics

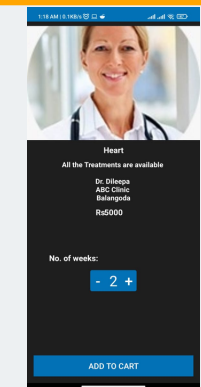
Go to Home Page or Categories using Side Menu and Start your searching.



6

Purchasing Services

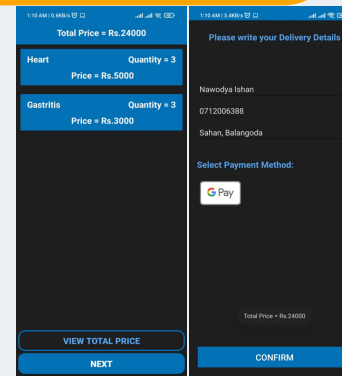
You can select desired service using its title and purchase package using number of weeks



7

Cart Purchase

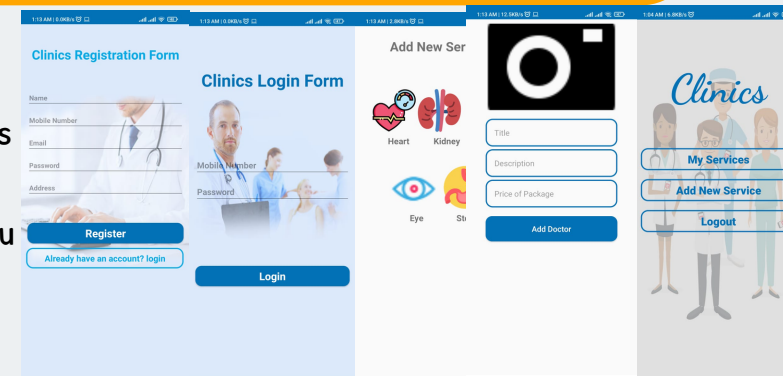
Using the Add to Cart you can purchase multiple products After Each Purchase, the desired clinics will contact you using the mobile number.



8

Clinic Login

In the Login Page You can redirect to the Clinics Login and register page By Using Clinic Login you can add and register your own services



9

Admin Login

Admin Login and privileges are only for the authorized persons at clinics.

