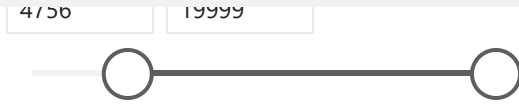


HR ANALYTICS DASHBOARD



All

Age

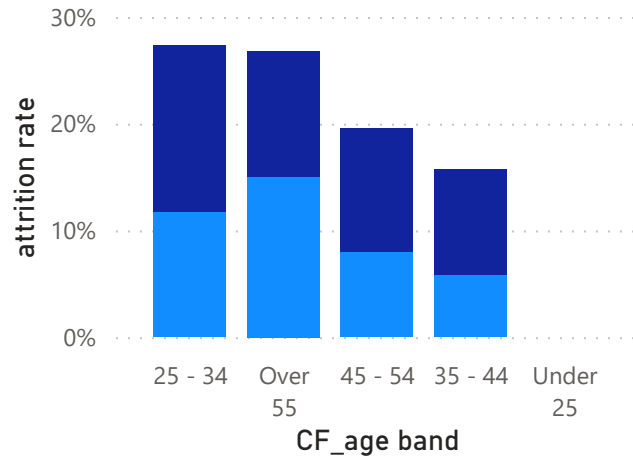
All

Depart...

All

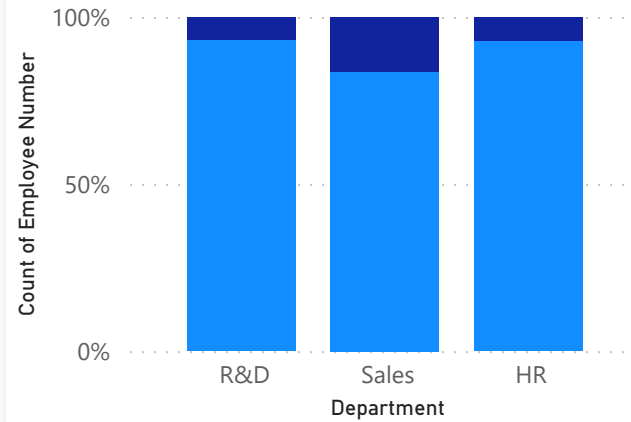
attrition rate by CF_age band and Gender

Gender ● Female ● Male



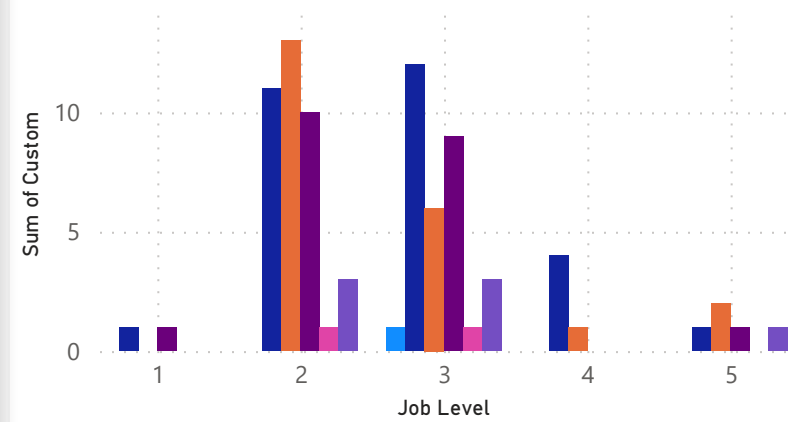
count of Employee Number by Department and Attrition

Attrition ● No ● Yes



Sum of attrition and Sum of Monthly Income by Job Level and Education Field

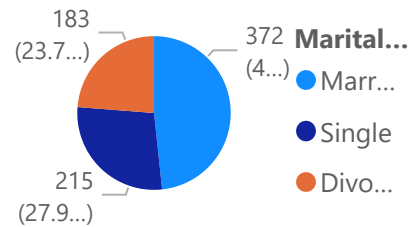
Education Field ● Human Resour... ● Life Sciences ● Marketing



attrition rate

10.65%

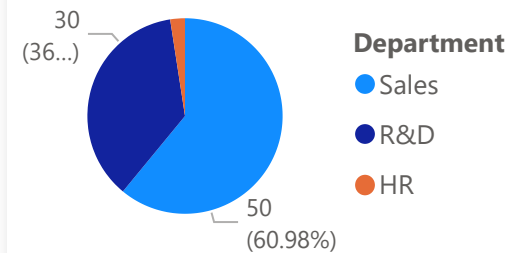
attrition by Marital Status



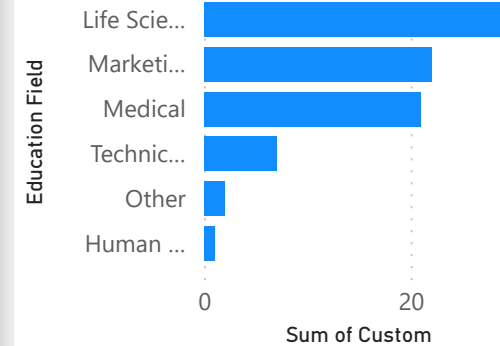
job satisfaction rating

Departm ent	1	2	3	4	Total
Sales	59	112	249	424	844
R&D	87	166	402	536	1191
HR	6	16	15	36	73
Total	152	294	666	996	2108

Sum of attrition by Department



Sum of attrition by Education Field



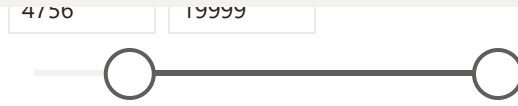
TOTAL
EMPLOYEE

770

attrition

82

HR ANALYTICS DASHBOARD



All

Age

All

Depart...

All

attrition rate

10.65%

TOTAL
EMPLOYEE

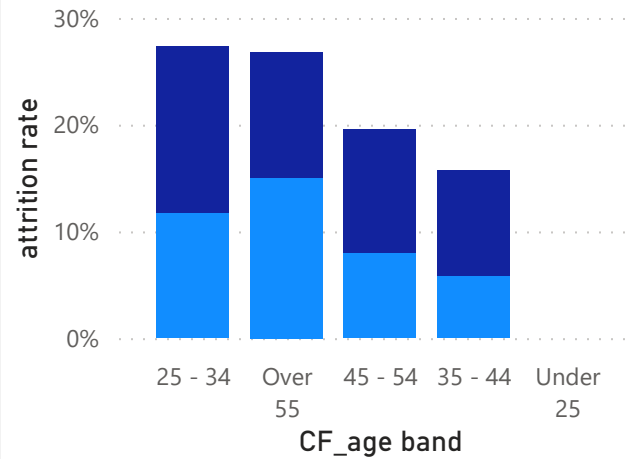
770

attrition

82

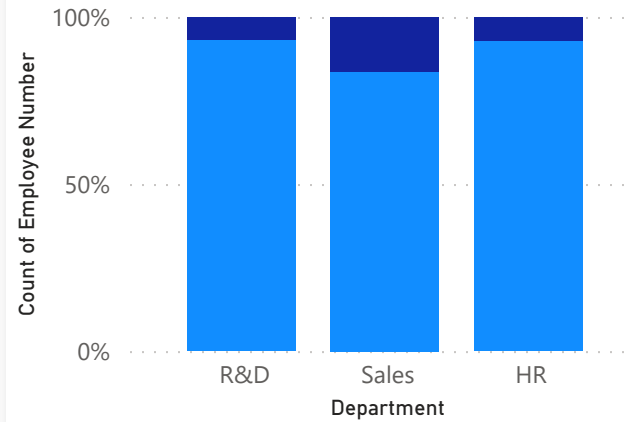
attrition rate by CF_age band and Gender

Gender ● Female ● Male



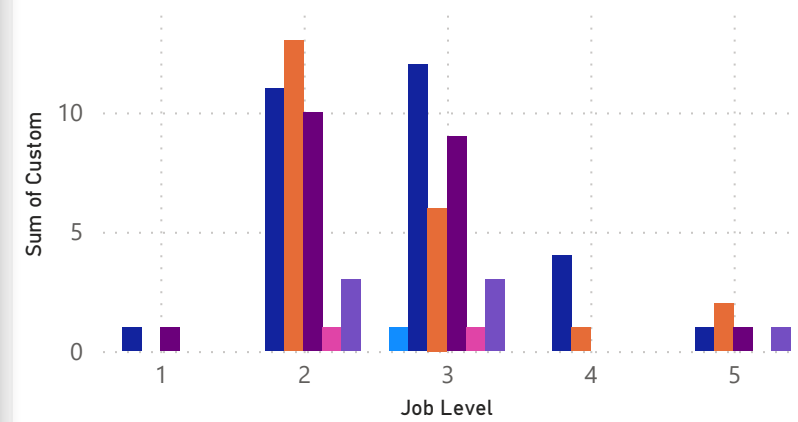
count of Employee Number by Department and Attrition

Attrition ● No ● Yes

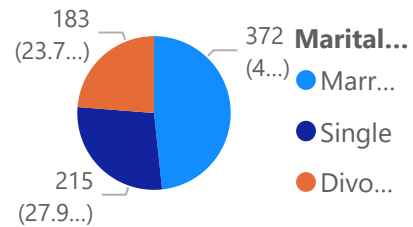


Sum of attrition and Sum of Monthly Income by Job Level and Education Field

Education Field ● Human Resour... ● Life Sciences ● Marketing



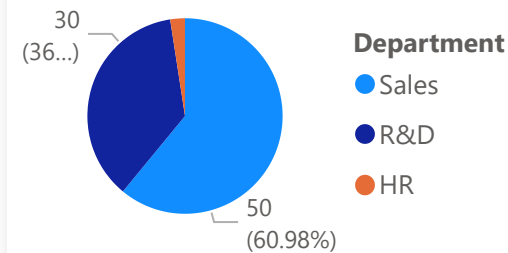
attrition by Marital Status



job satisfaction rating

Departm ent	1	2	3	4	Total
Sales	59	112	249	424	844
R&D	87	166	402	536	1191
HR	6	16	15	36	73
Total	152	294	666	996	2108

Sum of attrition by Department



Sum of attrition by Education Field

