

# FINANCIAL COMPLAINTS | OVERVIEW

All values

Date Submitted



TOTAL COMPLAINTS

75,513



TIMELY RESPONSE

98.1%



IN PROGRESS

283

0.37%

DISPUTED RATE

9.8%

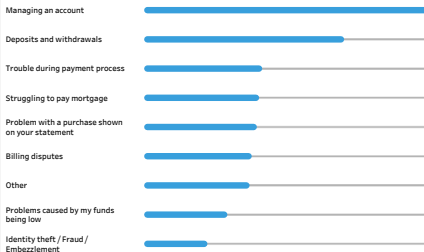


RESOLVED AT NO COST

84.5%

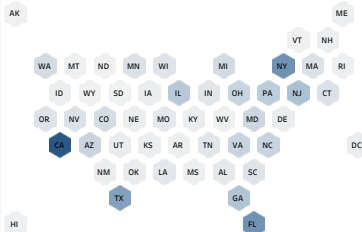


## ISSUE

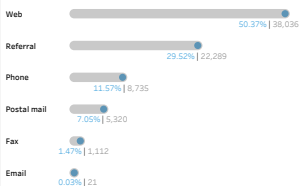


## COMPLAINTS BY STATE

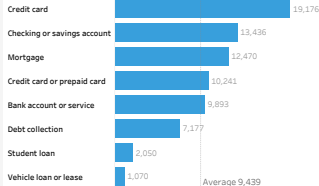
Click any states to filter the dashboard



## COMPLAINTS BY MEDIA



## COMPLAINTS BY PRODUCT



## % CONSUMER DISPUTED

