

# SALES DASHBOARD

Sales Type

All

Payment Mode

All



Total Selling Value

401.4K

Profit

68.9K

Profit %

1.7

Total Selling Value

23.0K

Quantity

132

First MasterDataUCOM

Ft

Total Buying Value

18.2K

Year

☐ 2021

☐ 2022

Month ...

☐ Jan

☐ Feb

☐ Mar

☐ Apr

☐ May

☐ Jun

☐ Jul

☐ Aug

☐ Sep

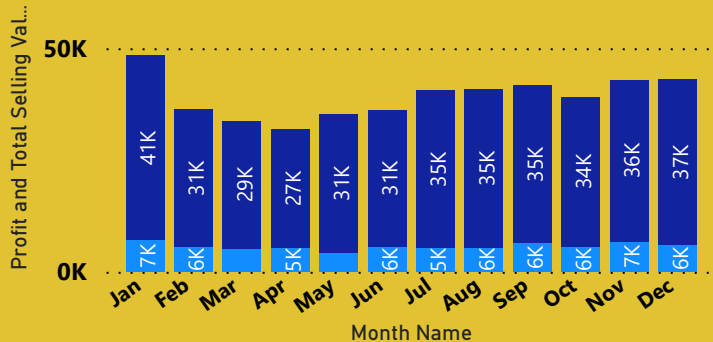
☐ Oct

☐ Nov

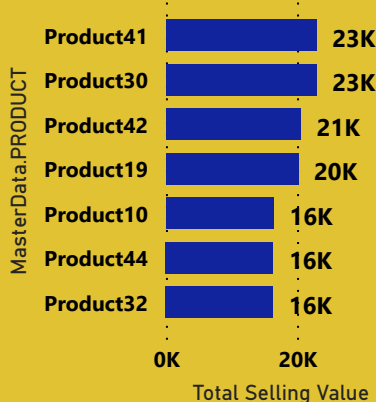
☐ Dec

Profit, Total Selling Value and Profit % by Month Name

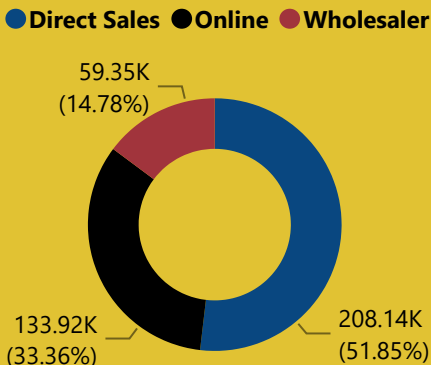
Profit Total Selling Value



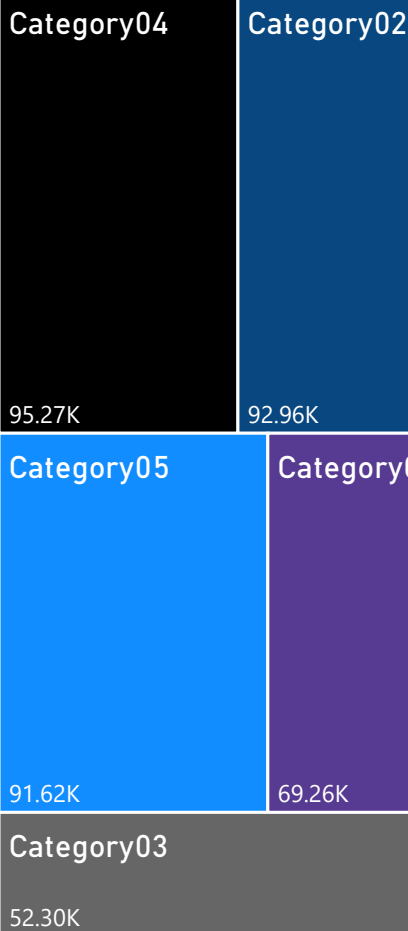
Total Selling Value by MasterData.PRODUCT



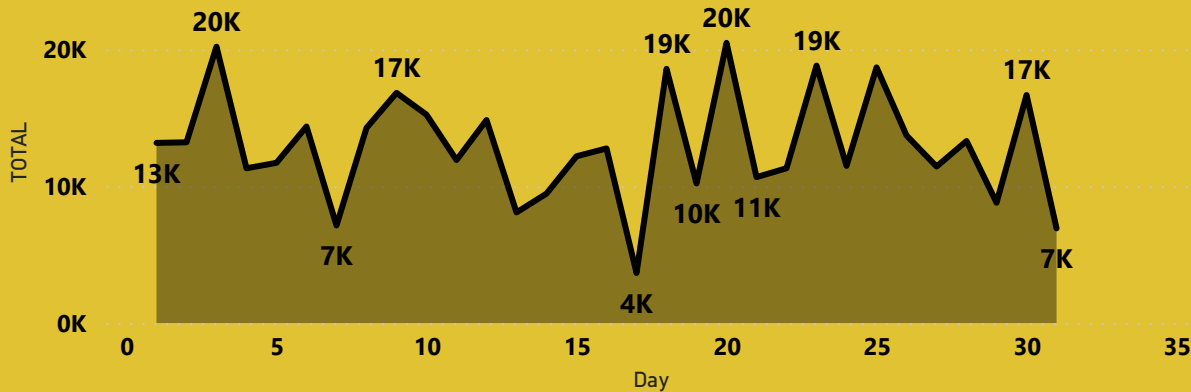
Total Selling Value by SALE TYPE



Total Selling Value by MasterData.CATEGORY



Total Selling Value by Day



Total Selling Value by PAYMENT MODE

