



Pizza Sales Report

Jan/15 - Dec/15

pizza_category

All

01-01-2015

31-12-2015



Home



Best/Worst Seller

BUSIEST DAYS & TIME

DAYS

Orders are **highest** on weekends, **Friday/Saturday** evenings.

MONTHLY

There are **maximum** orders from month of **July** and **January**

SALES PERFORMANCE

CATEGORY

Classic Category contributes to **maximum** sales & total orders

SIZE

Large size pizza contributes to **maximum** sales



817.86K

Total Revenue



38.31

Average Order Value



49574

Total Pizzas Sold



21350

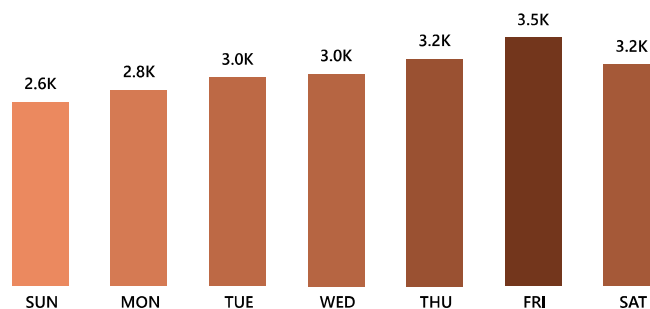
Total Orders



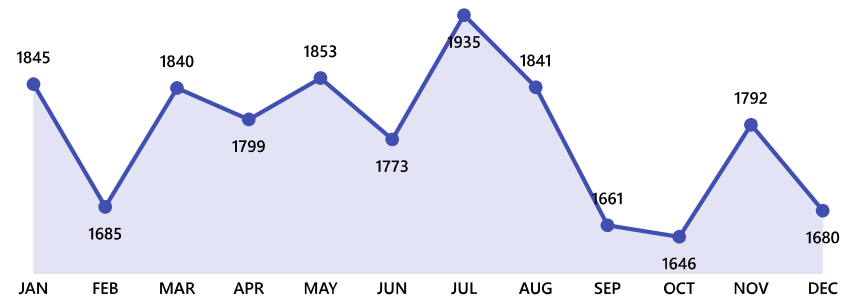
2.32

Average Pizza Per Order

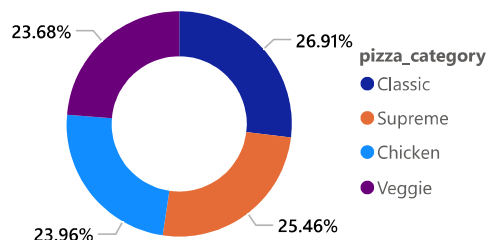
Daily Trend For Total Orders



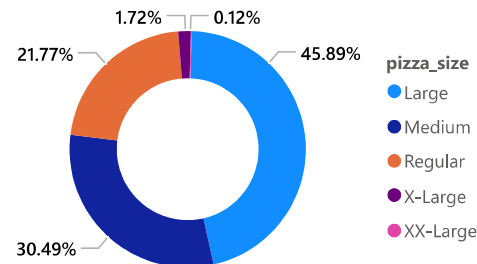
Monthly Trend For Total Orders



% Of Sales BY Pizza Category



% Of Sales BY Pizza Size



Total pizza Sold By Pizza Category

