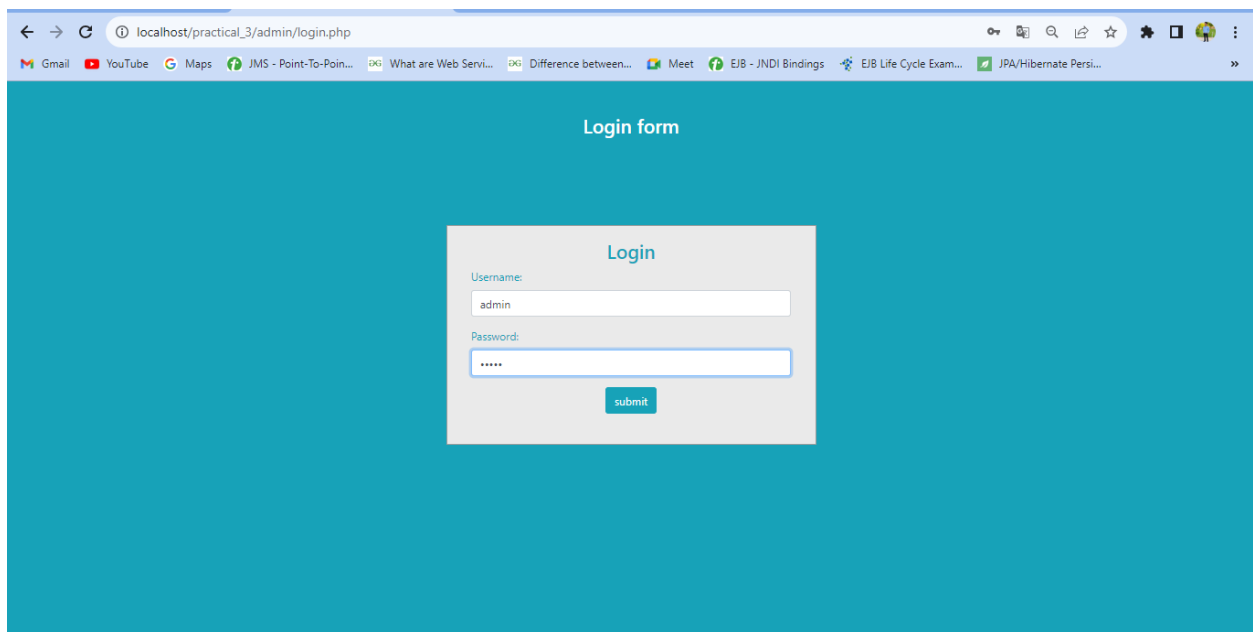


OSWD_Practical_3

Admin Side :

Admin login :



The screenshot shows a web browser window with the address bar displaying 'localhost/practical_3/admin/login.php'. The browser's tab bar shows several open tabs, including 'Gmail', 'YouTube', 'Maps', 'JMS - Point-To-Point...', 'What are Web Servi...', 'Difference between...', 'Meet', 'EJB - JNDI Bindings', 'EJB Life Cycle Exam...', and 'JPA/Hibernate Persi...'. The main content area has a teal background with the text 'Login form' centered at the top. Below this, there is a light gray box titled 'Login'. Inside this box, there are two input fields: 'Username:' with the value 'admin' and 'Password:' with the value '*****'. A blue 'submit' button is located at the bottom of the 'Login' box.





localhost/practical_3/admin/templates/index.php

Gmail YouTube Maps JMS - Point-To-Point... What are Web Servi... Difference between... Meet EJB - JNDI Bindings EJB Life Cycle Exam... JPA/Hibernate Persi...

Welcome admin - meet
[Logout](#)

Product Managment

[insert product](#)

ID	Product Name	Category	Price	Image	Options
6526b2a7dc62c64f1801595	product1	cat1	1500		Update Delete
6526b30fcd22a77d76849dc3	product2	cat2	2000		Update Delete
6526b354cd22a77d76849dc7	product3	cat3	1200		Update Delete
6532904da35e8dde5acce93	product4	cat4	1500		Update Delete

Category Managment

[insert category](#)

ID	Category Name	Options
65267057e0ed6754cd909cc3	cat1	Update Delete
65267076f09774881658687a	cat2	Update Delete
652674578fcf53863f73a3fb	cat3	Update Delete





localhost/practical_3/admin/templates/index.php

Gmail YouTube Maps JMS - Point-To-Point... What are Web Servi... Difference between... Meet EJB - JNDI Bindings EJB Life Cycle Exam... JPA/Hibernate Persi...

Welcome admin - admin
[Logout](#)

Product Managment

[insert product](#)

ID	Product Name	Category	Price	Image	Options
6526b2a7dc62c64f1801595	product1	cat1	1500		Update Delete
6526b30fcd22a77d76849dc3	product2	cat2	2000		Update Delete
6526b354cd22a77d76849dc7	product3	cat3	1200		Update Delete
6532904da35e8dde5acce93	product4	cat4	1500		Update Delete

Category Managment

[insert category](#)

ID	Category Name	Options
65267057e0ed6754cd909cc3	cat1	Update Delete
65267076f09774881658687a	cat2	Update Delete
652674578fcf53863f73a3fb	cat3	Update Delete

User side :

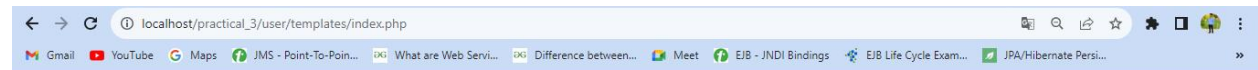
New user registration :

The screenshot shows a web browser window with the address bar displaying `localhost/practical_3/user/templates/register.php`. The browser's tab bar shows several open tabs, including Gmail, YouTube, Maps, JMS - Point-To-Point..., What are Web Servi..., Difference between..., Meet, EJB - JNDI Bindings, EJB Life Cycle Exam..., and JPA/Hibernate Persi... The main content area has a teal background with the title "Registration form" centered at the top. Below the title is a light gray registration form. The form contains three input fields: "Username:" with the value "test1", "Password:" with masked characters "*****", and "Email:" with the value "test12@gmail.com". A blue "submit" button is located at the bottom right of the form.

User login :

The screenshot shows a web browser window with the address bar displaying `localhost/practical_3/user/templates/login.php`. The browser's tab bar shows the same set of tabs as the previous screenshot. The main content area has a teal background with the title "Login form" centered at the top. Below the title is a light gray login form. The form contains two input fields: "Username:" with the value "user1" and "Password:" with masked characters "****". A blue "submit" button is located at the bottom center of the form. Below the submit button, there is a link that says "New User? Register here!!".

User side :



Welcome user - user1

[Logout](#)

Product Managment

Product Name	Category	Price	Image
product1	cat1	1500	
product2	cat2	2000	
product3	cat3	1200	
product4	cat4	1500	